
Member Cookbook CELEBRATING CHARLES TO SERVICE TO SER



Your Touchstone Energy® Cooperative



Appetizers & Beverages



On May 11, 1935, President Franklin D. Roosevelt signed an executive order to establish an agency within the government known as the Rural Electrification Administration (REA). Barron Electric Cooperative's origins are traced back to 1936 with the start of REA.

Safetylips

Make sure cords are not frayed, cracked or damaged.

Check light bulbs and appliances to make sure the wattage matches fixture requirements.

ENERGY Conservation Typs

Install low-flow showerheads. They use one-third to one-half the water that regular showerheads use.

Turn the water heater thermostat down to 120 degrees, which will help save money.

Apple Caramel Dip

Ronnie Smith

1 - 8 oz. Philadelphia Cream Cheese

1 cup packed brown sugar

1 tsp. vanilla extract

Heat cheese and sugar until boiling, using double boiler or microwave. Add vanilla and stir until blended. Serve warm with sliced apples.

*May also use as a great dessert if poured over diced apples/bananas/strawberries with chopped pecans on top.

Apple Dip

Elaine Anderson

1 - 8 oz. cream cheese (very soft)

1 tsp. vanilla

% cup brown sugar % cup white sugar ½ cup chopped nuts
Cut up apples for dipping

Cook cheese, brown sugar and white sugar until smooth. Add vanilla and chopped nuts.

Apple Pie Spread

Jennifer Horstman

1 - 8 oz. reduced fat cream cheese softened

½ tsp. cinnamon or apple pie spice

1 T. of apple juice

1 medium red apple chopped 1 box Town House Crackers

2 T. of brown sugar

Beat cream cheese and juice on medium speed with electric mixer until fluffy. Beat in brown sugar and cinnamon or spice. Stir in chopped apple. Best if refrigerated before serving (at least 1 hour). Serve with Town House crackers.

Bacon Wrapped Shrimp with Basil

Eileen Stefanski

10 bacon strips, (not thick)

20 large fresh basil leaves

20 uncooked large shrimp, peeled and deveined

1/4 cup barbecue sauce

1/2 cup finely crumbled goat cheese

Cut each bacon strip in half widthwise; set aside. Wrap a basil leaf around each shrimp, then wrap a piece of bacon around each; secure with wooden toothpicks if necessary.

Place in a foil-lined 15" \times 10" \times 1" baking pan. Bake at 375 degrees for 15-20 minutes or until bacon is crisp. Brush with barbecue sauce; sprinkle with cheese. Bake 2-4 minutes longer or until heated through.

Best Ever Pumpkin Seeds

Janet Philip

2 cups pumpkin seeds 1 ½ tsp. Worcestershire sauce 1 ¼ tsp. salt

Do not clean seeds or wipe. Put in large bowl. Stir in Worcestershire sauce and salt. Spread on large cookie sheet. Bake at 250 degrees for 2 hours stirring every $\frac{1}{2}$ hour.

Bourbon Weiners

Janet Phillip

1 cup bourbon

1 cup ketchup

1 cup brown sugar

Cook this sauce about $\frac{1}{2}$ hour on the stove until the liquor cooks off. This works great with cocktail smokies.

Buffalo Chicken Dip

Rita Sellers

2 - 10 oz. cans chunk chicken, drained

2 - 8 oz. packages of cream cheese, softened

1 cup ranch dressing

34 cup pepper sauce, such as Frank's RedHot®

1 $\frac{1}{2}$ cups shredded cheddar cheese

1 bunch celery, cleaned and cut into 4-inch pieces

1 – 8 oz. box chicken flavored crackers

Heat chicken and hot sauce in skillet over medium heat until heated through. Stir in cream cheese and ranch dressing. Cook until blended and warm, stirring well. Mix in half of the shredded cheese, and transfer the mixture to a slow cooker. Sprinkle the remaining cheese over the top. Cover and cook on low until hot and bubbly. Serve with celery sticks and crackers.

Cheese Ball

Leone Elgaard

1 jar Old English sharp cheese ½ jar Kraft bleu cheese 2 large packages cream cheese ½ small onion, chopped ½ cup chopped parsley ½ cup chopped pecans

Mix cheese with onion, ¼ cup nuts, and ¼ cup parsley. Refrigerate and roll in remaining nuts and parsley. Makes 2 balls.

Cheese Spread (goes well with pretzels or crackers)

Dixie Helders

1 - 14 oz. Merkts Sharp Cheddar Cheese Spread

8 oz. cream cheese

1/8 tsp. garlic powder dissolved in 1/4 cup milk

Dash of salt

1 tsp. sugar

1/4 cup Real Mayonnaise

Mix with beater until creamy. Chill. Keeps about one week in refrigerator.

Cheesy Ranch Dip

Denise Seckora

1 - 8 oz. cream cheese

1 cup mayonnaise or Miracle Whip

1 packet powdered ranch seasoning

8 oz. shredded mozzarella cheese

8 oz. shredded cheddar cheese

Mix together cream cheese, salad dressing, and ranch seasoning mix. Stir in shredded cheeses.

Chill. Serve with pretzels or crackers.

Cowboy Bean Dip

Jennifer Horstman

Drain and rinse the following:

1 can pinto beans

1 can black-eved peas

1 can black beans

2 cans shoe peg corn

In a separate bowl, combine:

1 jar pimentos

1 cup chopped celery

1 chopped green pepper

1 can chopped green chilies

2 chopped garlic cloves

Sauce:

34 cup apple cider vinegar

½ cup canola oil

Salt and pepper

½ cup sugar

Cilantro, chopped

Wisk together above ingredients. Combine all ingredients together in one bowl once the sauce is combined. Refrigerate for a few hours before serving. Serve with scoop chips.

Cream Cheese Craisins Appetizer

Arlene Benson

1 - 8 oz. package cream cheese ½ cup craisins ½ cup maple syrup ¼ cup chopped pecans

Combine all of the above and refrigerate overnight.

Delicious Meatballs

Darlene Bratager

3 lbs. ground meat 2 cups cracker crumbs

1 cup milk

1 T. Worcestershire sauce

1 T. onion chopped (more if you like)

1 tsp. each salt and pepper

1 ½ tsp. chili powder

½ tsp. garlic salt

2 eggs

Sauce:

1 ½ cups brown sugar

2 cups ketchup

1 tsp. each salt, dry mustard, chili powder, Worcestershire sauce

Mix the first group of ingredients and make into balls. Place into a large baking dish. Cover with sauce. Bake 300 degrees for 1 hour or until done. (Leftovers freeze beautifully!) Serves 12-15.

Janet's Meatballs

Janet Coon

1 lb. beef hamburger

1 lb. venison hamburger

1 egg

1 envelope onion soup mix

Small handful soda crackers (crushed)

Salt and pepper

Mix all ingredients together. Let sit covered in fridge overnight or for a day. Form into meatballs. Cook in frying pan. Cook until almost done. Add 1 can cream of mushroom soup and $\frac{1}{2}$ can of water. Cook on low until done.

Meat Balls

Kathy Broker

1 lb. hamburger
½ cup cracker crumbs
½ cup milk
1 small onion
Salt and pepper

Sauce:

1 cup ketchup 2 T. mustard

2 I. IIIUStart

2 T. vinegar

½ cup sugar

34 tsp. salt

Dice onion, add to hamburger with cracker crumbs, milk, salt and pepper. Mix well. Form into balls and brown in a skillet. Top with sauce. Bake at 350 degrees for one hour.

Porcupine Meat Balls

Nancy Harnisch

1 ½ lbs. ground beef
½ cup uncooked white rice rinsed in strainer
1 ½ tsp. salt
½ tsp. black pepper
1 T. minced onion
1 can tomato soup
½ cup water

Mix together beef, rice, salt, pepper, and onion. Make into meat balls any size. Put meat balls in fry pan or dutch oven, cover with diluted soup. Simmer at least one hour or until meat balls are cooked through.

Sauerkraut Meatball Appetizers

Jane Ritzinger

1 package of frozen or homemade meatballs

- 1 15 oz. can plain sauerkraut, drained
- 1 15 oz. can whole berry cranberry sauce
- 1 12 oz. jar chili sauce
- 1 cup dark brown sugar

Mix sauerkraut, sauces and sugar. Pour over meatballs in a crockpot. Cook for 6 hours on low. Serve hot.

Venison Meatballs

Delores Christner

Dash of pepper 2 cups sour cream 1 egg 1 tsp. dill seed

Combine potatoes, venison, onion, salt, pepper, egg, and milk. Shape into 1 ½ inch balls. Brown meatballs in butter in large skillet. Add ½ cup water, cover and simmer for 20 minutes or until done. Remove meatballs. Stir in flour and remaining water. Simmer until thick. Reduce heat, stir in sour cream and dill seed. Add meatballs, heat but do not boil.

Spinach Balls

Nacole Rodriguez

Preheat oven to 350 degrees. Recipe may be prepared 3-4 days ahead and frozen until ready to cook.

- 2 10 oz. packages of frozen chopped spinach thawed and squeezed dry
- 1 6 oz. package stuffing mix
- 1 5 oz. wedge parmesan cheese grated
- 1 stick butter melted
- 4 small green onions sliced, white and light green parts only
- 3 eaas

A dash of freshly ground nutmeg

Combine all ingredients in a bowl. Mix well with your hands. Roll the mixture into 1 inch balls and place on ungreased cookie sheet. (If freezing at this point cover and put in freezer). Bake at 350 degrees for 10-15 minutes, or until golden brown. Serve warm with a hot and spicy mustard if desired. Yields 32 spinach balls.

Hot Mexican Dip

Linda Crossett

- 1 ½ lbs. lean ground beef
- 1 lb. Jimmy Dean regular sausage
- 2 lbs. Velveeta Cheese
- 3 4 oz. cans chopped green chilies
- 1 15 oz. can tomato sauce
- 1 small can tomato paste

Brown ground beef and sausage. Drain grease and return to large pan. Add 2 pounds Velveeta cheese cut in chunks, 3 (4 ounce) cans chopped green chilies, 1 (15-ounce) can tomato sauce, and 1 small can tomato paste. If you like it a little more spicy, you can add a 4 ounce can of chopped jalapeno peppers. Cook over low heat just until cheese is melted. Serve warm with Tortilla chips, corn chips or Fritos. Can serve it in a crock pot on low heat

Oriental Water Chestnuts

Phyllis Gillett

2 cans of water chestnuts 1 lb. bacon cut in thirds

Sauce:

1 cup brown sugar ½ cup chili sauce 1 cup salad dressing, like Miracle Whip

Wrap water chestnuts with bacon. Secure with toothpick. Bake at 350 degrees for 45 minutes or until bacon looks done. Drain off fat. (These can be frozen). Combine sauce ingredients and pour over water chestnuts. Place in slow cooker or oven.

Packer Pecans

Janet Philip

1 lb. pecans 1 egg separated ½ cup sugar 2 tsp. cinnamon

Beat the egg white until frothy. Mix pecans in egg white mixture. Mix ½ cup sugar and 2 teaspoons cinnamon. Coat completely. Bake 1 hour at 250 degrees.

Pumpkin Dip

Sharlot Nelson

4 cups powdered sugar 1 can (30 oz.) pumpkin 1 tsp. ginger 2 packages (8 oz.) cream cheese 2 tsp. cinnamon

Mix and store in airtight container in refrigerator. Serve with small gingersnaps. Makes 7 cups.

Stuffed Jalapeno Peppers

Lois Cook

18-20 big jalapeno peppers 8 oz. cream cheese ½ cup parmesan cheese 1 lb. Jimmy Dean regular sausage

Cut peppers in half – remove seeds and membrane. Cook sausage until done, drain, and remove as much grease as possible. Wipe pan and return sausage to pan. Add cream cheese, and mix with sausage and a $\frac{1}{2}$ cup parmesan cheese. Fill peppers with mixture, and bake on cookie sheet at 350 degrees for 15 minutes.

Stuffed Mushrooms

Patricia Jump

12 large, fresh mushrooms
2 T. butter
Clove of garlic (crushed)
½ cup Ritz crackers (crushed)

½ medium onion (chopped) 3 T. Parmesan cheese

2 oz. pepperoni or sausage 1 T. parsley

¼ cup green pepper (chopped) ¼ tsp. oregano

Dash pepper ½ cup chicken broth

Wash mushrooms. Separate stems and chop them up. Sauté onions, pepperoni, green pepper, garlic and stems. Remove from heat and add remaining ingredients. Stuff mushrooms and bake in pan 30 - 45 minutes with $\frac{1}{4}$ inch of water.

Taco Dip Platter

Arlene Benson

8 oz. cream cheese
8 oz. sour cream
1 lb. hamburger
1 package dry taco seasoning
Onion
Olives
Chedder cheese
Lettuce
Tomatoes
Salsa
Taco chips

Mix cream cheese and sour cream (room temperature) together and spread on large platter. Cook hamburger and taco seasoning. Cool and pour on cheese mixture. Chop onions, olives, cheddar cheese, lettuce and tomatoes. Put on top of hamburger. Put taco sauce on top of all of this. Serve with the taco chips.

Tortilla Roll-Ups

Indira Rodriguez

4 - 10 inch flour tortillas

1 package - 3 ½ oz. soft cheese spread with herbs

1 - 6 oz. fresh baby spinach

1/2 lb. thinly sliced salami or ham

1/2 lb. thinly sliced Havarti or Swiss cheese

1 - 7 oz. jar roasted red bell peppers, drained and sliced into thin strips

Spread 1 tortilla with 2-3 T. cheese spread. Layer evenly with one fourth of the spinach, salami and cheese. Place bell pepper strips down the center. Tightly roll up. Slice off and discard rounded ends, if desired. Repeat with remaining tortillas and filling ingredients. Cut tortilla rolls into 1 $\frac{1}{2}$ inch slices; secure with toothpicks. To serve, stack slices in twos or threes on serving plate.

Breakfast Smoothie for Two

Judy Earney

2 bananas (small) or 1 large 4 pitted dates 1 cup Greek Plain Yogurt ½ cup almond milk You can add pineapple and/or berries.

Place in a blender and blend. ENJOY!

Plantation Almond Tea

Char and Glenn Hedlund

¾ cup sugar
¼ cup lemon juice
3 tea bags
2 cups boiling water
2 cups cold water
¼ tsp. almond extract
½ tsp. vanilla

Combine sugar, lemon juice, and tea bags in saucepan. Pour boiling water over tea, cover. Steep about 10 minutes. Remove tea bags and add remaining ingredients. Serve over ice.

Punch

Carrie Baribeau

- 1 12 oz. can frozen cranberry juice concentrate, thawed
- 1 6 oz. can frozen lemonade concentrate, thawed
- 3 cans water
- 1 2 liter bottle ginger ale

Combine concentrates and water. Just before serving, add ginger ale and ice, stir gently.

Tomato Vegetable Juice

Ernelle Rhinehart

2-3 large beets
10 lbs. tomatoes, peeled and chopped (about 8 quarts)
3 garlic cloves, minced
2 large onions, chopped
2 carrots cut into ½-inch slices
2 cups chopped celery
½ cup chopped green pepper
¼ cup sugar
1 T. salt, optional
1 tsp. Worcestershire sauce
½ tsp. pepper
Lemon Juice

Combine tomatoes, garlic, onions, carrots, celery, and green pepper in a large Dutch oven or soup kettle. Bring to a boil; reduce heat and simmer for 20 minutes or until vegetables are soft. Cool. Press mixture through a food mill or fine sieve. Return juice to Dutch oven; add sugar, salt, Worcestershire sauce and pepper. Bring to a boil. Ladle hot juice into hot sterilized quart jars, leaving ¼ inch headspace. Add 2 T. lemon juice to each jar. Adjust caps. Process for 40 minutes in a boiling water bath. Yield: 7-8 quarts.

Soups,
Salads & More



In 1940, the first 1,000 members were connected. Willis Jerome, one of the pioneers who brought rural electrification from a dream to reality following the creation of REA, wrote, "It would have been most difficult, if not utterly impossible, for rural America to have supplied our food and fiber needs during the war years had our nation's farms not been geared to such gigantic production with the help of rural electric service."

Safetylips

Check light bulbs and appliances to make sure the wattage matches fixture requirements.

ENERGY Conservation Tips

Take short showers; they use less hot water than baths.

Fix leaky water faucets. Thirty drops of water per minute can waste up to 50 gallons of water per month.

3-Month Salad

Ernelle Rhinehart

2 medium heads cabbage 2 cups white vinegar

2 tsp. salt 1 cup water 1 bunch celery chopped or diced 1 tsp. celery seed 3 green peppers diced 1 tsp. ground mustard

4 cups sugar

Grind, chop, or shred cabbage. Cover with water, dissolve the salt. Let stand 2 hours. Drain well. Chop celery and green peppers, add to cabbage. Mix well. Heat sugar, vinegar, and water to boiling. Add celery seed and mustard. Let cool. Then pour over cabbage mixture. Put in container and refrigerate in glass or stone jar. The longer it lasts, the better it tastes. For color when serving, mix a little pimento or ripe pepper.

Apple Cranberry Chicken Wild Rice Salad

Jill Jagusch

1 cup elbow macaroni - cook as directed and drain

1 apple sliced and diced

1/4 cup dried cranberries (Craisins)

1 - 10 oz. can fully cooked chicken drained

1 - 15 oz. can fully cooked Wild Rice drained, toss all together

Dressing:

1 cup Miracle Whip

1 tsp. mustard

1 T. sugar

Mix all together and pour over salad mixture until well mixed. Refrigerate for a few hours and serve.

Applesauce Lime Salad

Janette Schaaf

1 pint applesauce

1 small package lime Jell-0

1 cup 7-up

Heat applesauce until hot and bubbles. Add jello and stir until dissolved. Add 7-up. Stir and chill overnight.

Blueberry Salad

Frnelle Rhinehart

3 oz. Jell-0 (black cherry)

1 cup boiling water

1 can blueberry pie filling

1 large can crushed pineapple (juice and all)

1 small Cool Whip

Mix above ingredients. When mixture begins to thicken, add small Cool Whip.

Broccoli and Cauliflower Salad

Arlene Benson

1 small head of broccoli Sunflower seeds 1 small head of cauliflower 1/4 cup miracle whip

Red or white onion 2 T. sugar

2 or 3 shakes white vinegar Bacon bits

Cheddar cheese

Clean and cut veggies into bite size pieces. Mix Miracle Whip, sugar, and vinegar together. Toss with the veggies. Just before serving add bacon bits, cheddar cheese and sunflower seeds. Serve cold.

Cherry Salad

Susan Barta

Dissolve:

8 oz. Cherry Jell-O 1 ½ cups boiling water

Add:

1 can cherry pie filling 12 oz. Cola

Mix well and chill

Chicken Salad with Grapes

Claudia Wold

2 boneless skinless chicken breasts, boiled, diced

1 cup seedless red grapes, each cut in half

1 cup salted cashews

1 small Gala apple, finely diced

1/4 cup finely chopped red onion

1/4 cup finely chopped green onions

½ to 1 cup reduced-fat mayonnaise 1 to 2 T. juice of lime

1 tsp. chopped fresh dill

Salt and pepper to taste

Cole Slaw

Janet Philip

1 large green cabbage, shredded 3 cups sugar 1 green pepper, chopped 1 cup oil 1 large onion, chopped 1 tsp. pepper

2 ½ cups white vinegar

Place cabbage, pepper, and onion in a large bowl. Mix vinegar, sugar and oil in a large jar and shake until sugar is dissolved. Pour liquid mixture over vegetables. Add pepper to taste. Toss well. Makes 14-16 large servings.

Cranberry Mold

Ernelle Rhinehart

Boil 2 cups cranberries in 7/8 cup water. Add 1 cup sugar. Remove from heat and add:

3 oz. package raspberry Jell-0 ½ cup celery ½ cup nuts 10 oz. package frozen raspberries

Pour in mold and chill.

Cranberry Salad

Nancy Harnisch

1 pound (approximately 4 cups) whole cranberries

2 medium peeled and cored apples

1 large orange

2 cups granulated sugar

6 oz. package of cherry Jell-0 with 3 cups water

1 cup finely diced celery

A few finely chopped nuts of choice

Grind together cranberries, apples, and orange. Sprinkle with sugar. Mix together the Jell-O with water. Let stand at room temperature until syrupy, then combine with the ground up items. Add celery and nuts. Put in 9" square pan or 2-quart glass dish. Refrigerate. Can be served as a salad or desert topped with whipped cream.

Cranberry Salad

Eileen Robarge

2 packages raspberry Jell-0

2 ½ cups boiling water

2 large oranges 4 large apples, peeled ½ cup nuts, chopped

2 cups sugar

1 package cranberries (4 cups)

Dissolve Jell-O in boiling water. In another bowl, grind cranberries, oranges, and apples in grinder. Stir in sugar and nuts; let set until sugar dissolves. Stir well with cooled jello and put in mold.

Creamy Cranberry Salad

Ernelle Rhinehart

3 cups fresh or frozen cranberries, chopped

²⁄₃ cup sugar

1- 20 oz. can crushed pineapple, drained

1 medium apple, peeled, chopped

2 cups miniature marshmallows

1/8 tsp. salt

1/4 cup walnuts, chopped

2 cups non-fat, non-dairy whipped

topping

Mix sugar and cranberries together, and let sit 20 minutes. In bowl, combine pineapple, apple, marshmallows, salt, and walnuts. Add sugar and cranberries. Mix well. Cover and refrigerate overnight. Just before serving, stir in whipped topping.

Deviled Egg Pasta Salad

Pamela Geisinger

1 lb. macaroni cooked 3 cups Miracle Whip 2 T. mustard 1 tsp. vinegar Salt, pepper, and onion 6 hard boiled eggs, chopped

Mix together.

Festive Cranberry Salad

Toni Weise

1 - 14 oz. can sweetened condensed milk

1/4 cup lemon juice

1- 20 oz. can crushed pineapple, drained

1- 16 oz. can whole berry cranberry sauce

2 cups miniature marshmallows

½ cup chopped pecans

1-8 oz. container whipped topping

Red food coloring - optional

In bowl, combine milk and lemon juice; mix well. Stir in pineapple, cranberry sauce, marshmallows, pecans, and food coloring. Fold in whipped topping. Spoon into 9x13 baking dish. Freeze until firm. (approximately 4 hours, or overnight) Cut into squares to serve.

Fresh Fruit Salad

Ruth Mlejnek

1 - 20 oz. can pineapple chunks

1 ½ cups sugar

4 ½ T. clear jel

3 tsp. orange juice concentrate (undiluted)

Fruit

Sauce:

Drain pineapple chunks, reserve juice. Add enough water with the juice to make 2 cups of liquid. Add sugar, clear jel, and orange juice. Mix well in sauce pan, cook until thick (chill). Add pineapple chunks, chill overnight. In morning, add 2 cups of each kind of fruit. Orange, grapes, apples, strawberries or your choice.

Frozen Cole Slaw

Diane Morgan

1 medium head cabbage chopped

1 tsp. salt

Let stand one hour and drain.

Chop and add to the cabbage:

3 ribs celery

1 green pepper

1 or 2 small onions

2 carrots

Dressing:

½ cup water

1 cup cider vinegar

2 cups sugar

1 tsp. celery seed

Boil dressing one minute and cool. Pour over veggies. Mix well. Put in freezer containers or Ziploc bags. Will keep in freezer up to 4 months.

Frozen Mint Salad

Elizabeth Tripp

1 - 3 oz. package lime Jell-0

1 ½ (20 oz. cans) crushed pineapple, not drained

1 package mini marshmallows

1 - 8 oz. package buttermint assorted colors candy, chopped fine

2 cups cream whipped, or 1 envelope Dream Whip, whipped

Sprinkle dry Jell-O over pineapple and juice and stir to dissolve. Add marshmallows and store in refrigerator 4-5 hours, stirring occasionally. Fold candy into whipped cream and fold into pineapple mixture. Turn into 9x13 pan. Cover with plastic wrap and freeze. Serve frozen. 24 servings.

Fruit Salad

Joan Gosciniak-Person

1 can pineapple chunks

¾ cup sugar

1 T. flour

Heat until thickens, set aside and cool. Combine rest of ingredients. Chill and serve.

3 hananas

1 or 2 apples

3 oranges

1 large can peaches

1 large can pears, drained

Strawberries

Fruit Salad

Ernelle Rhiinehart

1 can pineapple chunks1 T. butter½ cup sugar1 egg beaten¼ cup flour3-4 bananas

Dash of salt 1 package mini marshmallows

Drain pineapple. Cook juice together with ½ cup sugar and ¼ cup flour until thick. Remove from heat. Add a dash of salt, butter and beaten egg. Cool. Fold in fruit and marshmallows.

Grape Salad

Linda Kinneman

4 lbs. grapes 1 tsp. vanilla

1 - 8 oz. pkg. cream cheese1 - 8 oz. container sour cream4 oz. chopped pecans4 T. brown sugar

½ cup sugar

Mix cream cheese and sour cream, add sugar and vanilla. Stir in grapes. Sprinkle with brown sugar and pecans, mix again, refrigerate and serve. (The longer it sets, the better it gets.)

Italian Veggie Salad

Janette Schaaf

2 cups chopped broccoli
2 cups chopped cauliflower
1 cup halved red grape tomatoes
1 cup sliced carrots
1 cup sliced carrots
1 bottle zesty Italian Salad Dressing

1 cup sliced celery

Pour dressing over salad and serve. Keeps well if made a day ahead.

Jellied Orange Mold

Frnelle Rhinehart

1 - 14 oz. can apricot halves

1 - 3 oz. package orange jello

1-8 oz. package cream cheese, softened

1 - 14 oz. can mandarin oranges

8 oz. whipped cream

Drain liquid from apricots and set aside juice. Heat one cup apricot juice to boiling. (You may need to add some water to equal one cup.) Add jello and stir until dissolved. Allow to cool. Combine jello mixture, cream cheese and drained apricots in blender, and beat until smooth. Pour into a large mixing bowl. Chill in refrigerator until partly set; then fold in whipped cream and oranges. Turn mixture into oiled mold. Chill until firm (about three to four hours). Serves 12 people.

Jell-O Cranberry Salad

Dianne Bartle

1 package cherry Jell-0

2/3 cup boiling water
1 can whole cranberry sauce
1 cup diced celery or nuts
1 can crushed pineapple (drained) large can
1/4 cup lemon juice

Dissolve Jell-0 in water, add cranberries, celery, pineapple and lemon juice. Pour in 8x8 pan or $1\frac{1}{2}$ quart mold. Chill.

Jiffy Fruit Salad

Carol Dankers

1 can cherry or peach pie mix 1 large can of fruit cocktail 3 bananas sprinkled with lemon juice 2 cups miniature marshmallows 1 cup cool whip (optional)

Mix together. Refrigerate a few hours.

Karis Summer Salad

Kathy Bergman

Cook 1 box ring noodles, according to directions. Cool.

Dressing:

1 ½ cups mayonaise

1 cup white sugar

½ cup apple cider vinegar

1/8 tsp. pepper

1/4 tsp. nutmeg

1/8 tsp. salt

Mix dressing with noodles.

Add:

Ham

Shrimp

Carrots

Cucumbers

Tomatoes

Peppers, all colors

Mix and chill.

Layered Southwest Pasta Salad

Char and Glenn Hedlund

8 oz. uncooked pasta ¼ cup sliced black olives

1 T. olive oil

1 cup sour cream
1 cup mayonnaise
1 can black beans, drained
1 can corn, drained
2 cup salsa
1 can corn, drained
3 Shredded cheese
2 cup chopped red onion
Chopped tomatoes

1/3 cup chopped green peppers

Cook the pasta until al dente, and drain. Toss cooked pasta with olive oil and cumin. Layer pasta, beans, corn, onion, green peppers, and black olives. Mix sour cream, mayo, and salsa. Pour on top of layers. Top with shredded cheese and tomatoes.

Macaroni Coleslaw

Jennie Plummer

1 - 7 oz. package ring macaroni or ditalini

1 - 14 oz. package coleslaw mix

2 medium onions, finely chopped

1 medium cucumber, finely chopped

2 celery ribs, finely chopped

1 medium green pepper, finely chopped

1 - 8 oz. can whole water chestnuts drained or chopped
 If you do not care for water chestnuts use slivers of almonds.

Dressing:

1 ½ cups Miracle Whip light

1/3 cup sugar

1/4 cup cider vinegar

½ tsp. salt

1/4 tsp. pepper

Cook macaroni according to package directions; drain and rinse in cold water, transfer to large bowl. Add the coleslaw mix, onions, celery, cucumber, green peppers and water chestnuts. In a small bowl whisk the dressing together, pour over salad, toss to coat.

Cover and refrigerate 1 hour, overnight is better. Yield 16-3/4 cup servings.

I have doubled and tripled this recipe. Very good.

Penne Chicken Salad

Sally Romanowski

2 large cans Chicken of the Sea white chicken, well drained

2 to 3 cups diced celery

½ diced large red onion

34 box of cooked penne pasta, drained and a little cool, do not overcook

1 large bottle Creamy Kraft Poppy Seed Dressing; save some to mix in before serving ½ large package of Craisins; add before serving

Mix together. Before serving, lightly toss in craisins.

22

^{*}Best to make layers a day ahead and toss just before serving.

Pink Cloud Salad

Carol Dankers

1 can cherry pie filling 1 medium can crushed pineapple (do not drain) 9 oz. Cool Whip 1 can sweetened condensed milk ½ cup pecans optional

You can add coconut, mandarin oranges, or marshmallows. Cool milk overnight, mix together. Chill at least 2 hours or overnight.

Popcorn Salad

Jody Rindsig

2 cups of mayonnaise
²/₃ cups of sugar
2 T. of vinegar
1 bag of Old Dutch White Gourmet Popcorn
2 bunches of green onions, chopped
2 cups of celery, chopped
2 cans of sliced water chestnuts, chopped
2 lbs. of cooked bacon, crumbled

2 cups of shredded cheddar cheese

Mix mayonnaise, sugar, vinegar and set aside. In a large bowl, mix together Old Dutch White Gourmet Popcorn, green onions, celery, bacon, and shredded cheese. Right before serving, mix together the popcorn mixture with the dressing.

Romaine Lettuce Salad

Janette Schaaf

1 ½ heads romaine lettuce torn 1 cup shredded swiss cheese ½ cup craisins 1 cup cashew pieces 1 apple (cubed) 1 pear (cubed)

Combine lettuce and rest of ingredients.

Dressing:

½ cup sugar

½ tsp. salt

1 tsp. Dijon mustard

1 T. grated onion

 $\frac{1}{3}$ cup lemon juice

²∕₃ cup oil

Put dressing in blender. Just before serving, toss salad with dressing.

Spiral Macaroni Salad

Kathy Broker

1 lb. spiral macaroni, cooked, drained, and cooled

2 green peppers, chopped fine

2 large carrots shredded

1 large onion, chopped fine

1 ½ cups sugar

1 cup vinegar

2 cups mayonnaise

1 large can evaporated milk

Salt to taste

Stir together all ingredients and let marinate for 12 hours.

Spring Rice Salad

llene Peterson

4 cups cooked long-grain rice
8 radishes, sliced
4 hard-cooked eggs, chopped
1 medium cucumber, seeded and chopped
2 cups thinly sliced celery
½ cup chopped onion
1 ½ cups mayonnaise
3 T. prepared mustard

34 tsp. salt

In a large bowl, combine rice, radishes, eggs, cucumber, celery, and onion. Combine mayonnaise, mustard and salt; mix well. Pour over rice mixture and toss. Cover and refrigerate at least 1 hour. Yields 12-14 servings.

Summer Delight Salad

Diane Hesselgrave

2 cups broccoli florets
1 cup fresh peapods cut into 1 inch pieces
½ cup chopped red onion
½ cup shredded carrot
1 cup red and/or green grapes, halved

1 cup mayonnaise or Miracle Whip ¼ cup brown sugar 1 T. cider vinegar or white vinegar Chopped cashews

Mix first 5 ingredients together. Stir next 3 ingredients together and mix with main ingredients. Serve with chopped cashews sprinkled on top or mixed in.

Add or subtract ingredients to your own taste.

To make this a dinner salad, add:

2 cups rotini

2-10 oz. cans premium chicken breast, drained and flaked

Cook rotini according to package directions, drain and cool. Toss cooled rotini and chicken with other main ingredients and mix dressing in (may need a little more dressing).

24

Summer Salad

Lois Bilodeau

2 – 7 oz. boxes ring macaroni ¼ tsp. nutmeg
1 cup celery, cut up 1 tsp. salt
1 cup onion, cut up ½ cup vinegar
2 cups cucumber, unpeeled, cut up 1½ cups sugar

2 cups shredded carrots 1 ½ cups Miracle Whip

1/4 tsp. pepper

Cook macaroni and drain: add the rest of the ingredients and mix well.

The Green Salad

Wanda Cass

2 bunches broccoli tips, cut small

4 green onions with green tips, chopped

1 ½ cups whole green grapes

1 cup chopped celery

1 cup salted cashews

1 cup grated cheddar cheese

½ cup crisp bacon crumbled

1/2 cup dried cranberries

Dressing:

1 cup mayonnaise

⅓ cup sugar

1 T. white vinegar

Mix salad ingredients. Mix dressing together. Pour over salad and mix. Chill. Serves 8 to 10.

Tomato Onion Salad

Carrie Baribeau

4 large tomatoes, sliced

2 medium sweet onions, thinly sliced and separated

1/4 cup olive oil

2 T. red wine vinegar

2 T. minced fresh parsley

1 tsp. salt

1 tsp. Italian Seasoning

1 tsp. finely chopped onion

½ tsp. sugar

¼ tsp. garlic powder

¼ tsp. pepper

Layer tomatoes and onions in a shallow serving dish. In a jar with a tight-fitting lid, combine the remaining ingredients; shake well. Drizzle over salad. Cover and refrigerate for at least 2 hours before serving.

Whipped Carrot Salad

Frnelle Rhinehart

1 - 6 oz. package orange gelatin

2 cups boiling water

- 1 8 oz. package reduced-fat cream cheese, cubed
- 2 8 oz. cans unsweetened crushed pineapple, drained

1 cup finely grated carrots

1 - 8 oz. carton frozen reduced-fat whipped topping, thawed

In a bowl, dissolve gelatin in boiling water. Place cream cheese in a food processor or blender; cover and process until smooth. While processing, gradually add dissolved gelatin; process until smooth. Pour into large bowl. Stir in pineapple and carrots; fold in whipped topping. Pour into a serving bowl. Refrigerate for 2 hours or until firm. Yields: 12 servings.

Yummy Chicken Salad

Kathy Bergman

2 whole chicken breasts (bone in, skin on)

0il

Salt

Pepper

Dressing:

½ cup mayonaise

½ cup sour cream

2 tsp. salt

½ tsp. pepper

1 T. fresh tarragon, chopped

Toast at 350 degrees for 15 minutes

½ cup walnuts, chopped

½ cup pecans, chopped

Add:

1 cup green grapes, halved

Place chicken breasts skin side up on cookie sheet. Rub on oil, salt and pepper. Bake at 350 degrees for 40-45 minutes. Set aside and cool. Remove skin and bones. Chunk up into bite size pieces.

Place in bowl. Make dressing. Add rest of ingredients to chicken and chill.

Yummy Fruit Salad

Barb Holman

2 cups crushed pineapple 4 T. orange Jell-0

24 large marshmallows 1 pint whipping cream (whipped) 2 tsp. sugar 1 can mandarin oranges, drained

Heat pineapple and marshmallows until marshmallows melt. Add Jell-O and sugar. Cool until almost set. Fold in whipped cream and oranges. Chill until firm.

Celery Seed Dressing

Mildred Ripplinger

An easy to make dressing to add zip to any salad. I added celery seed for that extra bit of flavor.

1 ¼ cups sugar
2 tsp. salt
2 tsp. dry mustard
½ medium white onion, grated
1 cup plus 3 T. vinegar
2 cups vegetable oil
2 T. celery seed

Combine sugar, salt, mustard, onion, and 1/2 the vinegar. Gradually add oil and continue beating. Beat in remaining vinegar in small amounts. Add celery seed and beat again until mixture is thick.

Keep refrigerated. Makes 1 quart!

Potato Salad Dressing

Carol Dankers

% cup sugar
% cup water
% cup vinegar
¼ cup flour
Dash of salt
2 eggs
1 tsp. mustard
Add after:

Miracle Whip

Put sugar and flour in 2 quart pan. Mix. Add water, vinegar, salt, and mustard. Put eggs in cup and mix well and add. Stir on low heat until boils and is thick, stirring constantly so it doesn't stick. Refrigerate. Mix the same amount of Miracle whip with the prepared dressing for potato salad dressing. Keeps a long time in refrigerator.

Scampi Sauce

Denise Seckora

4 large garlic cloves (3-4 tsp.)
½ cup butter
1 T. lemon juice
½ tsp. oregano (¼ tsp. if dried)
⅓ tsp. pepper
1 tsp. salt

In a large 1 quart saucepan, add crushed garlic. Add butter and next 4 ingredients. Cook on low heat until butter is melted. Add choice of meat: shrimp, chicken, or pork. You can brush on top of meat and lightly broil. Use remaining sauce as marinade.

Cabbage Bean Soup

Barb Holman

½ cup diced onion
1-2 T. cooking oil
2 cups water
6-8 oz. pre-cooked ham, diced
1 tsp. chili powder
½ tsp. black pepper
1-16 oz. great northern beans, drained
2 cups shredded cabbage
29 oz. can diced tomatoes

Saute onion in oil. Add water, ham, cabbage, tomatoes and seasonings. Bring to boil. Reduce heat, cover and simmer 15-20 minutes. Add drained beans. Simmer another 20 minutes until cabbage is tender.

Crock Pot Cheeseburger Soup

Cindy Broker

1 lb. ground beef, browned
½ cup chopped onion
½ cup chopped pepper
4 cups diced potatoes
1 can diced tomatoes (14.5 oz.)
½ tsp. pepper
4 cups beef broth
4 cups diced potatoes
¼ cup flour

1 tsp. salt 4.5 oz.) 4 cup noui

1 tsp. oregano 8 oz. shredded cheddar cheese

Combine the beef, onion, pepper, spices, tomatoes, broth, and potatoes in crock pot. Cover and cook on low for 8 hours. About 30 minutes before serving, combine flour and milk. Whisk until no lumps remain. Stir into soup. Add cheese and stir again. Cover and cook until soup is thickened, about 30 minutes.

French Onion Soup

Dianne Bartle

1 T. shortening 6 large onions, thinly sliced 6 beef bouillon cubes Grated parmesan Croutons 6 cups boiling water

Heat shortening in pan. Add onions, stir until lightly browned. Add bouillon cubes and boiling water. Stir in onions. Simmer about 2 hours. Serve with croutons. Add cheese on top. Serves about 8.

Hamburger Barley Vegetable Soup

Char and Glenn Hedlund

1 ½ lbs. ground beef

3 - 14 ½ oz. cans beef broth

2 cups sliced carrots

1 ½ cups coarsely chopped onion

1 ½ cups coarsely chopped celery

½ cup chopped green pepper

½ cup barley

Salt and pepper to taste

2 bay leaves

1/4 cup ketchup

28 oz. can tomatoes, un-drained, cut up.

8 oz. can tomato sauce

In 6 quart Dutch oven, brown ground beef; drain. Stir in remaining ingredients. Bring to a boil.

Reduce heat; cover and simmer 1 hour or until vegetables and barley are tender.

Remove bay leaves.

Italian Soup

Mary Burmeister

1 lb. reduced-fat Italian sausage (some people use "spicy")

1 cup chopped onion

2 cloves garlic – minced

5 cups low-sodium beef broth

½ cup water

½ cup dry white wine or use 1 cup water

1 can no-salt diced tomatoes (14.5 oz) with juice, or 2 chopped tomatoes

1 cup thinly sliced carrots

½ tsp. basil

½ tsp. oregano

1 can tomato sauce, 8 oz.

Brown meat, onion, and garlic. Drain. Add remaining ingredients. Simmer 30 minutes.

Then add:

1 ½ cups diced zucchini

8 oz. cheese tortellini

3 tsp. parsley

1 medium green pepper, diced

1 cup fresh sliced mushrooms

Simmer another 30 minutes.

(I like to throw in some fresh spinach leafs about 10 minutes before soup is finished.)

Peppers and Potato Soup

Eileen Stefanski

2 large potatoes, peeled and cubed

1 large onion, finely chopped

1 large green pepper, seeded and chopped

1 large red pepper, seeded and chopped

1 large carrot, peeled and chopped

2 T. butter

6 oz. ham steak, cubed

1-2 T. chopped jalapeno or chili peppers

1/4 tsp. pepper (white if available)

1/4 tsp. cayenne or paprika

16 oz. chicken broth

1 egg yolk

1/4 cup heavy cream

½ cup cheddar cheese

Cook potatoes in saucepan of boiling water until tender; about 15 minutes. Drain. Reserve. Sauté onion, green and red peppers, and carrots in butter in skillet for 10 minutes or until softened. Stir in ham, chilies, white pepper and cayenne; Cook 1 minute longer. Reserve. Add broth to potatoes and mix with immersion blender. Add sautéed vegetable mixture. Heat just to boiling. Beat yolk with cream in small bowl. Stir in 1/2 cup hot soup; stir yolk mixture back into saucepan. Gently heat soup; do not boil. Garnish with cheese.

Note: For a spicier soup, add poblano pepper instead of the green pepper.

This is another family favorite appetizer.

Santa Fe Soup

Betty Bowman

2 lbs. ground chuck

2 large envelopes ranch dressing mix

2 - 19 oz. cans white shoe peg corn (drained)

1 - 16 oz. can black beans (undrained)

1 - 16 oz. can kidney beans (undrained)

1 - 10 oz. can diced tomatoes with chilies (Rotel undrained)

1 large onion (chopped)

1 - 1.25 oz. envelope taco seasoning mix

2 cups water

1 - 16 oz. can pinto beans (undrained)

1 - 14 oz. can whole tomatoes (undrained)

In a Dutch Oven, cook ground beef and onion (drain). Add remaining ingredients blending well.

Bring to boil. Reduce heat. Cover. Simmer for 2 hours. Serve with tortilla chips or corn bread.

Slow Cooker Chicken Tortilla Soup

Char and Glenn Hedlund

1 lb. boneless, skinless chicken breasts

2 - 15 oz. cans black beans, undrained

2 - 15 oz. cans Mexican stewed tomatoes

1 cup salsa

4 oz. can chopped green chilies, undrained

14 ½ oz. can tomato sauce

1 can corn, drained

Tortilla chips

Shredded cheese

Combine all ingredients, except tortilla chips and cheese, in slow cooker. Cover, cook on low 8 hours.

Before serving remove chicken, and cut into bite size pieces. Stir back into soup. To serve, put a handful of chips in bowl. Ladle soup over chips and top with cheese.

Spicy Cheeseburger Soup

Diane Lapacek-Rowland

1 ½ cups water

2 cups cubed peeled potatoes

2 small carrots, grated

1 small chopped onion

1/4 cup chopped green pepper

1 jalapeno pepper-chopped (optional)

1 garlic clove-minced

1 T. beef bouillon granules

½ tsp. salt

1 lb. ground beef, cooked and drained

2 ½ cups milk-divided 2 cups and ½ cup

3 T. all-purpose flour

8 oz. cubed American cheese

1/4 to 1 tsp. cayenne pepper (optional)

1/2 lb. sliced bacon, cooked and crumbled

In a large saucepan, combine the first nine ingredients; bring to a boil. Reduce heat; cover and simmer for 15-20 minutes or until potatoes are tender. Stir in beef and 2 cups of milk; heat through. Combine flour and remaining milk until smooth; gradually stir into soup. Bring to a boil; cook and stir for 2 minutes or until thickened and bubbly. Reduce heat; stir in cheese until melted. Add cayenne if desired. Top with bacon just before serving.

Sweet Vegetarian Chili

Courtney Smith

2 - 1 quart containers vegetable broth

2 cans Mexican diced tomatoes

1 can Mexican ready stewed tomatoes

1 can plain diced tomatoes

2 cans black kidney beans, rinsed

1 can pinto beans, rinsed

½ tsp. coriander

½ tsp. cumin

1/2-1 T. sweet Hungarian paprika

½ T. chili powder

½ tsp. seasoned black pepper

34 cup soy protein (TVP) Bobs Red Mill (optional)

2 cloves garlic, minced

1 yellow onion, diced

2-3 large carrots, diced

3 stalks celery, diced

1 sweet potato, diced

4 Russet potatoes, diced

2 green apples, diced

Dice potatoes and apples, cook in microwave with a little water until half done and are chewy.

Dice celery and carrots, cook in microwave with a little water until half done and chewy.

Chop garlic and dice onion. Put broth and tomatoes into large stock pot. Add garlic, onion, and spices to taste. Bring to boil. Add cooked potatoes, apples, celery, and carrots. Cook about ½ to 1 hour.

Add rinsed beans and continue cooking another hour or so. Add soy protein (optional) and cook one more hour or until thick. Serve in bowls. Add dollop of sour cream and cheddar cheese on top.

Taco Soup

Sherry Hanson

46 oz. can tomato juice
1 cup or small jar salsa
1 package taco seasoning
1-1 ½ lbs. hamburger
1 onion chopped
10 oz. package frozen corn
15 oz. can dark red kidney beans

Brown hamburger and onion. Put in crockpot. Add the remaining ingredients and stir. Cook 3-4 hours on high. To serve, crumble tortilla chips in soup bowl. Add soup. Sprinkle with shredded cheddar cheese. Top with sour cream. Great with garlic toast. Serves 6-8.

Taco Soup

Toni Weise

- 1 ½ 2 lbs. ground beef
- 1 large onion (diced)
- 1 15 ½ oz. can red kidney beans (rinsed and drained)
- 1 15 ½ oz. can black beans (rinsed and drained)
- 1 15 ½ oz. can chili beans
- 1 15 ½ oz. can whole kernel corn (drained); or 1 bag frozen corn
- 3 14 ½ oz. cans diced tomatoes
- 2 4 ½ oz. cans diced green chilis (mild)
- 1 4 ½ oz. can black olives (drained and sliced)
- 16-32 oz. low sodium chicken or vegetable stock (per your desired thickness)
- 1 package taco seasoning mix
- 1 package Hidden Valley Ranch Salad Dressing Mix

Brown ground beef and remove from pan. Cook onion and drain fat. Combine ground beef and onion in slow cooker. Add beans, corn, tomatoes, green chilies, black olives, stock, taco seasoning and salad dressing mix. Cook 3-4 hours. Serve with garnish if desired.

Garnish:

Frito corn chips or tortilla chips Sour cream Grated cheese Guacamole

Tomato Dill Soup

Rita Sellers, Cumberland

6 T. butter, divided 1/3 cup flour
1 cup diced onion
1 tsp. minced garlic
2 quarts chicken stock OR canned chicken broth
2 dashes Tabasco

1 tsp. black pepper

Garnish: grated cheese and croutons

1 tsp. sweet basil 2 T. dill weed

3 cups canned diced tomatoes

½ tsp. chili powder ¼ tsp. cayenne pepper

1/4 cup honey (optional)

1 cup cooked rice

Make a roux by melting 4 T. butter in heavy pan over low heat and blending in flour. Allow to cook slowly on low heat, stirring frequently for 10 minutes. Do not brown. Set aside.

In a soup kettle, melt remaining 2 T. butter, add onion, and garlic. Cook until onions are light in color. Whisk in chicken stock. Bring to light boil. Whisk in cooled roux, a teaspoon at a time until stock is thick.

Add remaining ingredients, stirring well after each addition. Simmer 30 minutes. Taste and adjust seasonings. Garnish with cheese and croutons. Makes 1 gallon.

Tomato Soup

Frnelle Rhinehart

½ bushel tomatoes 1 bunch celery 3 large onions Cook and run through food mill.

Add:

½ cup sugar

2 T. salt

1 tsp. pepper

1/4 cup oregano

1/4 cup parslev flakes

1/4 cup basil

6 cloves

4 garlic cloves

3 T. chicken base

Simmer 20-30 minutes. Melt 1 pound butter, gradually add 2 cups flour to form a roux, bring to full boil. Gradually add soup to roux with wire whisk to keep it smooth. Add that to the rest of the soup pot. Return to boil. Ladle into hot jars. Water bath at full boil for 30 minutes.

Zippie Potato Soup

Barb Holman

5-6 medium size potatoes-peeled, diced and cooked until done

1 stick butter

1 T. chicken bouillon

½ cup flour

1 cup boiling water

1 diced onion

1-2 stalks celery, chopped

1 can mushrooms, stems and pieces

4 oz. pepper cheese, cubed

8-10 oz. diced ham

3 cups milk

3-4 slices bacon, browned and crumbled

Melt butter, remove from heat. Add chicken bouillon and flour to form a smooth paste. Slowly add boiling water, stirring until no lumps. Add milk and return to medium heat until mixture thickens. Add other ingredients. Put in a slow cooker for 4 hours. Stir occasionally.

Apricot Rhubarb Jam

Flo Tripp

8 cups finely chopped rhubarb 4 cups sugar 1 can apricot pie filling 3 oz. package orange gelatin

Combine rhubarb and sugar in bowl. Allow to stand overnight. Bring rhubarb mixture to a boil. Simmer 10 minutes. Add pie filling. Bring to boil. Add gelatin. Stir until dissolved. Seal in hot jars or freeze.

Pineapple Jam

Barbara Sturgal

1 - 20 oz. can crushed pineapple and liquid 2 cups sugar

1 cup white Karo Syrup

Cook pineapple and sugar together for 20 minutes. Add Karo Syrup and heat to boiling point. Pour into jars and seal.

Raspberry Jam

Agnes Styczynski

I received this recipe from a co-worker about 20 years ago, and it works great!

4 cups raspberries (mashed)

4 cups sugar

2 T. brown vinegar

In a large kettle, mash raspberries and add the brown vinegar. Bring the raspberries and vinegar to a full rolling boil. Add sugar and bring back to full rolling boil for 10 minutes, stirring constantly. Pour into jelly jars and seal. Makes about 2 pints.

Rhubarb Jam

Flo Tripp

5 cups diced rhubarb 3 cups sugar 1 small can (13 oz.) crushed pineapple 1 box (3 oz.) strawberry, cherry, or raspberry gelatin

Mix sugar and rhubarb. Let stand until juice forms (about 30 minutes). Boil 10 minutes. Add crushed pineapple. Boil 5 minutes. Add gelatin. Stir to dissolved. Seal in jars while hot or freeze.

Mom's Rhubarb Jam

Daniel Brazeau

4 cups sugar 7 cups rhubarb 1 can blueberry pie filling

Cook on low heat for 10 minutes. Add a 3 oz. package strawberry jello and a 3 oz. package raspberry jello. Stir for 3 minutes and put in jars. Let cool on the counter and refrigerate.

Rhubarb Jelly

Barbara Sturgal

5 cups rhubarb 3 cups sugar

Set overnight.

In morning, boil 10 minutes. Add 1 package of strawberry Jell-O. Put in jars, seal and refrigerate.

Easy Dumplings

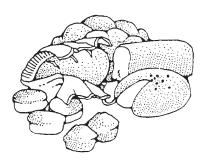
Janet Philip

Quick and easy, my family always liked these dumplings.

1 cup flour 1 egg beaten ½ cup milk

Mix all together, drop by 1/4 tsp. into boiling salt water for 10 mins.

Use in soups or casseroles.



Breads



On January 18, 1936, the first preliminary work plan with 186 miles of line mapped and 608 signed members was submitted to the state office. On November 22, 1937, the first section of the original project was energized, consisting of 86 miles which provided rural electric service to 125 connected members.

SafetyTips

Don't run a cord under a rug or furniture, it may be damaged or overheat.

Never carry an appliance by its cord.

ENERGY Conservation Typs

Install low-flow aerators on faucets. They reduce the amount of water that flows from the faucet, saving both water and energy.

Wash clothes with cold water, instead of hot.

Banana Bread

Janet Philip

1 stick butter ½ tsp. salt
1½ cups sugar ½ cup sour milk
2 eggs 2 large bananas
3 cups flour 1 tsp. lemon juice
1 tsp. baking soda 2 tsp. cinnamon sugar

1 tsp. baking powder

Grease 2 bread pans. Cream together the butter and sugar. Add eggs and mix well. Add flour, baking soda, baking powder, and salt. Add mashed bananas. Add sour milk. Pour into greased pans. Sprinkle with cinnamon sugar. Place toward the top of the oven in the center. Bake at 350 degrees for 40-45 minutes.

Banana Bread

Jan Sial

½ cup melted butter 1 tsp. soda 2 cups flour 1 T. lemon juice

½ tsp. salt 1 cup chopped nuts (optional)

1 cup mashed bananas (3) 2 eggs

34 cup sugar

Mix all together. Bake at 350 degrees for 50 minutes, or until done. Makes one loaf.

Banana Crumb Muffins

Melissa Klump

1 ½ cups flour 1 egg lightly beaten 1 tsp. baking soda ⅓ cup melted butter 1 tsp. baking powder ⅓ cup brown sugar

½ tsp. salt 2 T. flour

3 bananas mashed 1/8 tsp. cinnamon

% cup white sugar 1 T. butter

Preheat oven to 375 degrees. Lightly grease 10 muffin cups or line with papers. In large bowl, mix together 1½ cups flour, baking soda, baking powder and salt. In another bowl, beat together bananas, sugar, egg and melted butter. Stir the banana mixture into the flour mixture just until moistened. Spoon batter into prepared muffin cups. In small bowl, mix together brown sugar, 2 T. flour and cinnamon. Cut in 1 T. butter until mixture resembles coarse cornmeal. Sprinkle topping over muffins. Bake 18-20 minutes, test with toothpick.

Banana Nut Bread

Sharon Gotautis

¾ cup margarine2 cups flour1½ cups sugar1 tsp. baking soda

1 ½ cups mashed ripe bananas 1 tsp. salt

2 eggs ½ cup buttermilk 1 tsp. vanilla ½ cup chopped nuts

Cream margarine and add sugar. Blend in bananas, eggs, and vanilla. In another bowl, sift together flour, baking soda, and salt. Add gradually alternating with $\frac{1}{2}$ cup buttermilk or sour milk. Fold in nuts or chocolate chips if desired. Bake at 350 degrees for 1 $\frac{1}{2}$ hours.

Banana Nut Bread

Toni Weise

1 ½ cups sugar

2 eggs

1 cup sour cream

½ cup chopped nuts

1 tsp. baking soda

3 bananas, mashed

2 ½ cups flour

Cream together sugar and eggs. Add sour cream and soda, mix well. Add bananas and flour, mix.

Fold in nuts. Bake at 375 degrees for 35 to 40 minutes.

Sour Cream Banana Bread

Char and Glenn Hedlund

½ cup butter

1 cup sugar

2 eggs

1 tsp. vanilla extract

1 ½ cups flour

1 tsp baking soda

½ tsp salt

1 cup mashed banana

½ cup nuts

½ cup sour cream

Cream the butter and sugar together. Add the eggs and vanilla. Add the dry ingredients; mix.

Add the mashed bananas, nuts, and sour cream. Bake in a greased loaf pan at 350 degrees for about 1 hour or until done.

Blueberry Scone

Dixie Helders

4 cups flour
6 T. sugar
5 tsp. baking powder
½ tsp. salt
½ cup plus 2 T. cold butter
2 eggs
½ cup milk
½ cup sour cream
1 ½ cups fresh or frozen blueberries

In large bowl, combine flour, sugar, baking powder and salt. Grate the cold butter into the flour mixture and mix until crumbly. Whisk eggs, milk, and sour cream together. Stir into dry ingredients until just moistened. Turn dough onto lightly floured surface, gently knead in blueberries. Drop by large tablespoon into 16-20 mounds on greased baking sheets. Bake at 375 degrees for 15-20 minutes. Remove from oven and glaze with powdered sugar glaze. (1 c. powdered sugar, 1/4 tsp. vanilla, and enough milk to make a thin glaze). This recipe can be halved to make a smaller batch. These are much lighter than most scones.

Bran Muffins

Linda Nyhagen

Combine:

1/4 cup butter

½ cup boiling water

1 ¼ cups All Bran, Bran Buds or Bran Flakes

Add:

1 egg

1 cup buttermilk

2 T. molasses

1 tsp. vanilla

Mix and then add:

34 cup flour

½ cup whole wheat flour

¼ cup sugar

1 ¼ tsp. soda

¼ tsp. salt

Mix above. Then add 2/3 cup raisins and 1 chopped apple. Put in muffin tins. Bake at 350 degrees for 22 minutes. Recipe can be doubled. They freeze very well.

Buttermilk Banana Bread

Courtney Smith

2 cups sifted flour 34 cup sugar 1 T. baking powder 1/2 tsp. salt 1/4 tsp. baking soda 1 egg, beaten 1/4 cup buttermilk 1 tsp. vanilla extract

1 ½ cups mashed bananas

1/3 cup melted shortening, cooled

Blend the first five ingredients together in a bowl. In a separate bowl combine the rest of the ingredients and mix thoroughly. Add the dry ingredients, mix well. Turn batter into a greased (bottom only) 9 $\frac{1}{2}$ x 5 $\frac{1}{4}$ x 2 $\frac{3}{4}$ loaf pan. Spread batter into corners. Bake at 350 degrees about 50 minutes or until a dry wooden pick inserted in the center comes out clean.

Cool 30 minutes in pan on cooling rack. Remove from pan and cool completely.

Optional: 1 cup chopped pecans can be added.

Substitute: Apple sauce, yogurt, or sour cream for shortening.

Holiday Bread: Add 1 cup candied fruit and ½ cup golden raisins to above.

Carrot Nut Bread

Joan Gosciniak-Person

A moist nutty bread

1 cup butter or oil
1 ¼ cups sugar
3 eggs
1 tsp. vanilla
1 ½ cups flour
1 ½ tsp. baking soda
1 tsp. cinnamon
½ tsp. salt
¼ tsp. nutmeg
4 large carrots grated

1 cup chopped pecans

Pour into 2 greased 9x5x3 pans. Bake at 350 degrees for 50 minutes.

Cinnamon Apple Bread

1 cup brown sugar

¼ cup vegetable oil

¾ cup apple sauce
2 eggs

¼ cup milk soured with lemon juice
½ tsp. almond extract
3 cups flour
1 tsp. baking soda
1 tsp. baking powder
½ tsp. salt
2 tsp. cinnamon
Topping:
½ cup flour
¼ cup brown sugar

¼ cup butter ½ tsp. cinnamon

For bread, mix 1 cup brown sugar, oil, apple sauce and eggs together. Mix in milk and almond extract. Add flour, baking soda, baking powder, salt and cinnamon. Divide among 2 large greased loaf pans or 6 mini loaf pans. For topping mix $\frac{1}{2}$ cup flour, $\frac{1}{4}$ cup brown sugar, butter and cinnamon together with fork until crumbly. Sprinkle over the bread loaves. Bake at 350 degrees for 35-45 minutes or until toothpick comes out clean.

Cranberries and Cream Muffins

Toni Weise

2 cups all-purpose flour
1 cup brown sugar
1 tsp. baking powder
½ tsp. baking soda
½ tsp. salt
1 ½ cups cranberries (fresh or frozen)
2 eggs lightly beaten
1 cup (8 oz.) sour cream
½ cup vegetable oil
½ tsp. vanilla

Preheat oven to 400 degrees. Grease or paper line muffin cups. In large bowl, combine flour, brown sugar, baking powder, baking soda, and salt. Cut cranberries in half and toss gently with dry ingredients. In a small bowl, combine eggs, sour cream, oil, and vanilla. Mix well. Stir wet ingredients into dry ingredients just until moistened. Fill prepared muffin tins 2/3 full. Bake 20-25 minutes. Makes 12 standard or 6 large muffins. Note: Peaches diced and well-drained or other fruit can be substituted for cranberries.

Dannon Muffins

Bonnie Smith

1 ½ cups all-purpose flour ¾ cup sugar 1 tsp. baking powder 1 tsp. baking soda ½ tsp. salt

²/₃ cup Dannon plain non-fat or low fat yogurt

²/₃ cup skim milk

½ cup apple, blueberries, or grated apple (if desired)

In large mixing bowl combine flour, sugar, baking powder, baking soda, and salt. Gently stir in yogurt and milk; blend just until dry ingredients are moistened. Fill lightly greased or paper lined muffin cups ¾ full. Bake at 400 degrees for about 18 minutes or until golden brown. Serve warm. Makes 12 muffins.

Date Nut Bread

Dorothy Zehm

% cup chopped walnuts
1 cup chopped dates
1 ½ tsp. baking soda
½ tsp. salt
3 T. shortening
% cup boiling water
2 eggs
1 tsp. vanilla
1 cup sugar
1 ½ cups flour

With fork, mix nuts, dates, baking soda, and salt. Add shortening and water. Let stand 20 minutes. Preheat oven to 350 degrees. Grease a 9x5x3 loaf pan. With fork, beat eggs. Beat in vanilla, sugar and flour. Add date mixture just until blended. Turn into loaf pan. Bake for 1 hour 5 minutes until tests done. Cool in pan 10 minutes and remove. Cool overnight before slicing.

Easy Blueberry Muffins

Dorothy Zehm

2 ½ cups pancake mix ½ cup sugar 1 egg ¾ cups water ¼ cup canola oil 1 ½ cups berries

Combine pancake mix and sugar. In another bowl, whisk egg, water and oil. Stir into dry mix, just until moistened. Fold in berries. Fill paper muffin cups 2/3 full. Bake in 400 degree oven 14-16 minutes or until tests done. Cool 5 minutes in pan before removing to cool.

Granny's Cinnamon Muffins

Janet Philip

⅓ cup butter or oil ½ cup sugar 1 ½ cups flour 1 egg 2 ¼ tsp. baking powder ½ cup milk

Toppina:

6 T. melted butter ½ tsp. cinnamon ½ tsp. nutmeg ½ cup sugar

Cream butter, sugar, and egg until light. Combine and sift flour, baking powder, salt and nutmeg. Add dry ingredients and milk alternately to butter mix. Fill muffin pans 2/3 full and bake at 375 degrees for 15 – 20 minutes. Remove from pan and roll in melted butter and cinnamon sugar.

Lefse

Louise Anderson

3 cups water
1 stick butter
3 cups instant potato flakes
½ T. sugar
1 cup dry milk
1 ½ tsp. salt

1 cup flour

Bring water and butter to boil. Pour over potato flakes, sugar, dry milk, and salt. Mix well.

Cover well and cool overnight. Add 1 cup flour and work with pastry blender.

Mold into balls, cool. Roll very thin and bake on lefse griddle at 500 degrees until brown on each side.

Lemon Poppy Seed Muffins

Joan Gosciniak

1 lemon cake mix 1 small package lemon instant pudding mix 1 cup water ¼ cup poppy seeds ½ cup oil 4 eggs

Mix well and put in loaf pans or muffin tins. Bake at 350 degrees for approximately 20 minutes.

Morning Glory Muffins

1 1/4 cup sugar

2 1/4 cups all-purpose flour

1 T. cinnamon

2 tsp. baking soda

½ tsp. salt

½ cup shredded, sweetened coconut

34 cup raisins

1 large apple, peeled, grated

1 cup (8 oz.) crushed pineapple, drained

2 cups carrots, peeled and grated

½ cup chopped pecans or walnuts

3 large eggs

1 cup vegetable oil

1 tsp. vanilla extract

Position a rack in the lower third of the oven and preheat to 350 degrees. Prepare muffin tins by either using paper muffin cups in each cup or generously spraying with baking spray. Set aside.

In a large bowl, sift or whisk together the sugar, flour, cinnamon, baking soda, and salt. Add the coconut, raisins, apple, pineapple, carrots, and nuts; stir to combine, breaking up any "clumps" of grated carrot or apple.

In a separate bowl, whisk the eggs with the oil and vanilla. Pour into the bowl with the dry ingredients and blend well. Batter will be heavy and thick. Using a one-half measuring cup or spoon, equally divide the batter into the prepared muffin tins, filling to the brim.

Bake 35 minutes or until toothpick inserted into the middle comes out clean. Cool muffins in the pan for 10 minutes, then turn onto a rack to finish cooling.

Pistachio Bread

Sharlot Nelson

1 yellow cake mix 1 package instant pistachio pudding 4 eggs 34 cup maraschino cherries cut 12 cup nuts chopped 14 cup oil 1 cup sour cream

Sugar/cinnamon mixture: ½ cup sugar

2 tsp. cinnamon

Mix first 7 ingredients together gently with a spoon. Grease 2 loaf pans. Mix $\frac{1}{2}$ cup sugar and 2 tsp. cinnamon. Sugar the bottom of pans and pour off excess. Pour batter in pans and sprinkle remainder of sugar/cinnamon mixture on the top. Bake at 350 degrees for about 40-50 minutes or until toothpick inserted in the center comes out clean.

Poppy Seed Bread

Evelyn Snobl

4 eggs

2 cups sugar

1 ½ cups oil

1 cup milk

1 tsp. vanilla

1/3 cup whole poppy seeds

3 cups flour

1 tsp. baking powder

1 tsp. salt

1/4 cup coconut finely chopped (optional)

Mix ingredients in order given. Beat for 5 minutes. Bake in greased and floured loaf pans at 325 degrees for one hour or until done. Yields: 2 large loaves or 3 small loaves.

Sky - High Biscuits

Nacole Rodriguez

2 cups all-purpose flour 1 cup whole wheat flour 2 T. sugar 4 ½ tsp. baking powder

34 tsp. cream of tartar

½ tsp. salt

34 cup cold butter or margarine

1 egg

1 cup milk

Combine the first six ingredients in a bowl. Cut in butter until crumbly. Add egg and milk to the mixture just until moistened. Turn onto floured surface; knead 10-15 times. Roll out into 1 inch thickness. Cut with a $2 \frac{1}{2}$ inch biscuit cutter. Place on a greased cookie sheet. Bake at 450 degrees for 10-15 minutes or until golden brown. Yield: 1 dozen.

Super Simple Sticky Buns

Joan Gosciniak

1 package frozen roll dough balls

1 small package butterscotch pudding mix (not instant)

1 stick butter

½ cup brown sugar

½ cup orange marmalade

Grease bundt pan well. Place frozen dough balls in pan. Sprinkle pudding mix over.

Melt together butter, brown sugar, and marmalade. Pour over rolls. Let sit at room temperature 8 to 10 hours, or overnight. Bake at 350 degrees for 25 minutes. Invertimmediately onto plate.

Sweet Potato Muffins

Carol Meacham

1 cup heaping all-purpose flour 1 T. baking powder Pinch of salt 1 tsp. ground cinnamon ½ tsp. ground nutmeg

Mix all dry ingredients in separate bowl.

Cream:

¼ cup butter or margarine
 ¾ cup Splenda or sugar
 2 eggs-large
 1 cup cooked and mashed sweet potatoes, pumpkin or squash
 ⅓ cup milk

Cream butter and sugar. Add eggs, sweet potato, and milk. Mix. Mix wet ingredients with dry ingredients. Add $\frac{1}{4}$ cup raisins. Spray muffin tins with cooking spray. Bake at 400 degrees for 20-25 minutes. Yields: 12 regular size muffins.

Wheat Germ Zucchini Bread

Cheryl Forehand

3 eggs
1 cup oil
1 cup brown sugar
1 cup white sugar
2 cups ground unpeeled zucchini
3 tsps. maple flavoring
½ cup wheat germ
2 ½ cups unsifted flour
½ tsp. baking powder
2 tsps. baking soda
2 tsps. salt

1 cup finely chopped nuts

Mix together eggs, oil, and sugars. Add zucchini and flavoring. Mix and add wheat germ, flour, baking powder, soda, salt, and nuts. Divide dough. Bake in 2 greased and floured 5x9 loaf pans at 350 degrees for about an hour. Cool in pan 10 minutes and then put on a rack

Zucchini - Banana Bread

Dorothy Zehm

3 cups flour

1 tsp. salt

1 tsp. baking soda

1 tsp. baking powder

2 tsp. cinnamon

3 eggs beaten

1 cup salad oil

2 cups sugar

2 tsp. vanilla

2 cups grated zucchini

1 cup mashed banana

Blend dry ingredients in large bowl. Add remaining ingredients and mix well. Bake in 2 (9x4x2) greased bread pans at 350 degrees for 1 hour or until tests done.

Lemon Poppyseed Zucchini Bread

Claudia Wold

½ cup butter, softened
1 ½ cups sugar
3 large eggs
1 ½ cups all-purpose flour
½ tsp. salt
½ tsp. baking soda
½ cup sour cream
1 cup shredded zucchini
1 T. lemon zest

2 tsps. poppy seeds

Preheat oven to 325 degrees. Beat butter at medium speed with a heavy-duty electric stand mixer until creamy. Gradually add sugar, beating until light and fluffy. Add eggs, 1 at a time, beating just until blended after each addition. Stir together flour, salt, and baking soda. Add to butter mixture alternately with sour cream, beginning and ending with flour mixture. Beat at low speed just until blended after each addition. Stir in zucchini and next 2 ingredients. Spoon batter into 3 greased and floured 5x3-inch disposable aluminum foil loaf pans (about 1 1/3 cups batter per pan). Bake at 325 degrees for 40 to 45 minutes or until a wooden pick inserted in center comes out clean. Cool in pans on wire racks 10 minutes; remove from pans to wire racks, and cool completely. (about 30 minutes). If using regular loaf pan, bake close to 1 ½ hours.

Zucchini Bread

Sharon Gotautis

3 eggs

1 cup oil

2 cups sugar

2 cups grated zucchini (not peeled, but no seeds)

3 cups flour

1 tsp. salt

1 tsp. soda

1 T. cinnamon ½ tsp. baking powder

½ cup chopped nuts

1 tsp. vanilla

Combine ingredients. Pour into 2 loaf pans or bundt pan. Bake at 350 degrees for one hour. Cool 10 minutes before turning out.

Zucchini Bread

Diane Morgan

3 eggs - well beaten

1 ½ cups sugar

3 tsp. vanilla

1 tsp. baking soda

3 cups flour

1 cup chopped nuts

34 cup cooking oil

1 tsp. salt

1/4 tsp. baking powder

3 tsp. cinnamon

2 cups grated (unpeeled) zucchini

Mix eggs, oil and sugar. Add dry ingredients. Mix well. Add zucchini and nuts. Pour into 2 greased loaf pans. Bake at 325 degrees for 1 hour.

Side Dishes



Barron Electric has retired more than \$22 million in capital credits since 1965.

Safetylips

Never touch a fallen power line, or anything or anyone in contact with it. Don't let kids climb trees near power lines.

ENERGY Conservation Tips

Clean the lint filter. Clogged filters can prevent your dryer from doing its job.

Keep the refrigerator between 36 and 38 degrees. Set your freezer between 0 and 5 degrees.

Keep the freezer full; it works more efficiently full than empty.

Baked Beans

Adeline Tomesh

2 lbs. Great Northern Beans 1 lb. dark brown sugar

2 small onions 1 T. salt

1 lb. bacon pieces

Soak beans overnight. Boil 1 hour in same water. Rinse beans. Slice onions in bottom of roaster. Cover with beans. Cover beans with bacon pieces. Put in refrigerator overnight. Next morning, add brown sugar and sprinkle salt over and cover with water. Bake 325 degrees for five to six hours.

Easy Baked Beans

Geraldine Ryan

3 lb. can Bush's baked beans 1 tsp. salt

1 lb. can butter beans 1 small onion (diced)
1 lb. can lima beans 6 strips bacon (fried)

2 T. brown sugar ¼ lb. Velveeta cheese (cubed)

1 ½ tsp. dry mustard

Mix all together and bake in oven at 350 degrees for 45 minutes or put all ingredients in a crock pot. Cook on high until hot, then slow cook for 2 or 3 hours.

Broccoli Casserole

Agnes Styczynki Quick, easy and delicious

1 box chopped frozen broccoli

½ large onion chopped

3 stalks celery chopped fine

1 can cream of celery or mushroom soup (undiluted)

2 cups cooked rice

1 small jar cheese sauce spread

1 can chopped mushrooms

Sauté celery and onion in butter. Cook and drain broccoli as per package. In a bowl, add onion, celery soup, cooked rice, broccoli, cheese sauce and mushrooms. Mix altogether and place in a 9x12 greased baking dish at 350 degrees. You can also add an extra can of celery or mushroom soup if desired. Bake about 30 minutes.

Broccoli Hotdish

Joyce Savage

1 package broccoli, cooked

8 oz. Velveeta cheese with ½ cup butter

34 cup cooked rice

1 can cream of mushroom soup

Mix all together. Bake at 350 degrees for 25-30 minutes. Five minutes before removing from oven, top with French fried onions.

Calico Beans

Dorothy Zehm

1 can pork and beans
1 can black beans
1 can butter beans
1/3 cup brown sugar

1 can kidney beans 3 T. vinegar

1 lb. hamburger Shot liquid smoke

Fry bacon and hamburger. Pour off extra grease. Add rest of ingredients and heat.

Calico Beans

Krista Rodriguez

½ lb. ground beef ½ lb. bacon, cut up 1 cup chopped onion

Brown together in frying pan. Drain off fat and set aside.

2 cans pork and beans

1 can butter beans

2 cans kidney beans

2 cans pinto beans

Drain all of the above in colander.

½ cup ketchup

34 cup brown sugar

2 T. vinegar

1 tsp. salt

3 T. mustard, regular or spicy

Mix together in a large bowl.

Add the beans and meat/onion mixture. Pour into casserole dish. Bake at 350 degrees for 40 to 50 minutes.

Caraway Cabbage and Cranberries

Pat Brewer

1 ½ lbs. green or red cabbage shredded ½ tsp. ground pepper 2 tsp. olive oil ½ tsp. caraway seed 1 onion thinly sliced ½ tsp. caraway seed

1 carrot shredded 2 T. sugar 2 apples corded and shredded ½ cup water

1/4 cup dried craisan cranberries 2 T. chopped parsley

Fry in olive oil, onion and carrots about 5 minutes, add all other ingredients except parsley and simmer for about 15 minutes, sprinkle with parsley. Serve hot.

This goes wonderfully with roast pork. If you like cabbage, you'll love this.

Caventine

Michelle Boutwell

1 head cabbage - shredded1 lb. bacon cut in pieces

Mushrooms (I use about 2-3 packages of fresh sliced mushrooms)

1 stick butter

Bowtie pasta (cooked according to directions on box)

Fry bacon, take out of pan. Put shredded cabbage in fry pan (with bacon grease) and fry until tender add mushrooms and sauté slightly. In a bowl put all ingredients and mix well. Lightly grease a roaster or casserole dish, layer with some mixture top with some pats of butter, repeat. Bake at 350 degrees until heated throughout (about 30-40 minutes).

Celery Stuffing

Kathy Thompson

1 cup chopped onion
2 cups finely chopped celery
3 cup melted butter
1 ½ tsp. rubbed sage
½ tsp. poultry seasoning
1 ½ cups milk

7 cups dry bread crumbs 1 ¼ cups turkey broth 2 tsp. salt 2 eggs, slightly beaten

½ tsp. pepper

Simmer onion, celery in butter until soft, but do not brown. Combine with bread crumbs and seasonings. Add milk, broth and eggs; toss lightly. Stuff loosely into cavity of bird.

Cheesy Hashbrowns

Jalayne Keller

1-2 lb. package frozen hashbrowns
1 can cream of celery soup
2 cans cream of potato soup
2 cans cream of potato soup
3 cheddar cheese

Mix together and put in a 13x9 pan. Bake at 350 degrees until done and bubbly.

Cheesy Potatoes

Jennifer Horstman

2 cans cream of celery soup 1 - 16 oz. container sour cream 2 cups of shredded cheese Large bag of frozen shredded hash browns

Preheat oven to 350 degrees. Fill 9x13 pan with frozen shredded hash browns. Add soup and sour cream. Mix very well. Pat into pan. Sprinkle Season Salt on top of hash brown mix then add shredded cheese. Cover with tin foil and bake for 1 hour. Enjoy. (You can make them a day ahead of time and put them in a crock pot once they are baked. Warm up the next day. But, don't try and make them in the crock, they will get mushy.)

Cheesy Potatoes

Darleen Loretz

2 – 1 lb. packages frozen hash browns ½ cup onion ¼ cup melted butter 8 oz. sour cream 1 can cheddar cheese soup 1 can cream of chicken soup

Spray 9x13 pan with Pam and layer with potatoes and onions. Pour butter over the top. Mix the following together: 8 oz. sour cream, 1 can cheddar cheese soup, and 1 can cream of chicken soup. Pour this over the top and bake for 1 hour at 350 degrees. Cover with foil. Optional: Add 2 cups crushed cornflakes and drizzle on ½ cup butter.

Chicken and Corn Hash Brown Bake

Nancy Nelson

1 can cream of chicken soup 1 – 8 oz. sour cream ½ cup milk

1 – 8 oz. cream cheese

1 – 8 oz. package shredded cheese

 $1-28\ \text{oz.}$ package frozen diced hash brown potatoes with onions and peppers(plain will work fine)

2 cups cooked diced chicken

2 cups whole kernel frozen or canned corn

Mix all ingredients together and place into a greased 13x9 inch baking dish. Bake covered in a 350 degree oven for 40 minutes. Bake uncovered about 40 minutes more or until potatoes are tender.

Chow Mein Hot Dish

1 lb. hamburger

2 chopped onions (medium)

1 cup chopped celery

1 can cream of chicken soup

1 can cream of mushroom soup

2 cups water

½ cup uncooked rice

4 tsp. soy sauce

2 T. Worcestershire sauce.

Brown hamburger, onion, and celery. Add soups and water. Add rest of the ingredients.

(Optional to add chow mein noodles on top) Tip: Don't fill casserole dish too full, so use a large casserole dish. Bake at 375 degrees uncovered for 1 hour.

Corn and Broccoli Casserole

Char and Glenn Hedlund

1 - 10 oz. package frozen cut broccoli, thawed and drained

1 - 10 oz. package frozen corn, thawed and drained

½ cup coarsely crushed rich round crackers

½ cup shredded cheddar cheese

½ cup milk

1 egg, beaten

2 T. butter, melted

Salt and pepper to taste

Topping: 1/2 cup coarsely crushed rich round crackers

2 T. butter, melted

Place broccoli and corn in large bowl. Add $\frac{1}{2}$ cup crushed crackers, cheese, milk, egg, butter, and seasoning. Stir to combine. Spoon mixture into a 1 $\frac{1}{2}$ quart round casserole dish. Sprinkle the other $\frac{1}{2}$ cup crushed crackers evenly over casserole. Drizzle the melted butter over the top. Bake, uncovered at 350 degrees, for 25 minutes or until edges are bubbly.

Corn Casserole

Rita Sellers

1 box Jiffy corn bread mix

2 eggs slightly beaten

1 - 16 oz. can cream style corn

1 - 16 oz. whole kernel corn, undrained

8 oz. sour cream

½ cup butter, cut into small pieces

Preheat oven to 350 degrees. Mix together all ingredients, in the order given, in an ungreased 2 quart glass baking dish. Bake uncovered for 60 minutes, or until knife inserted in center comes out clean.

Makes 8 servings.

Crockpot Baked Beans (just like Grandma used to make)

Dixie Helders

1 lb. navy beans

1/4 cup brown sugar

½ cup white sugar

½ lb. bacon, cut into bite size pieces

1/4 cup ketchup

1 T. salt

1 medium onion, chopped

2 T. molasses

4 1/2 cups water

Put all ingredients in crockpot. Cook on low for 12 hours. Use dry beans, do NOT soak. It works great to let these cook overnight.

Crockpot Calico Beans

Pat Weseli

1 lb. ground beef

1 large onion, chopped

1 lb. bacon, chopped

1 can (16 oz.) dark red kidney beans, rinsed and drained

1 can (16 oz.) large butter beans, rinsed and drained

1 can (16 oz.) pinto beans, rinsed and drained

1 can (14 ½ oz.) lima beans, rinsed and drained

1 ½ cups ketchup

34 cup packed brown sugar

2 T. vinegar

2 T. Worcestershire sauce

1 T. ground mustard

½ tsp. salt

In large skillet, cook beef and onion until beef is brown. Drain fat. Transfer beef mixture to 3 $\frac{1}{2}$ - 4 quart slow cooker. In same skillet, cook bacon until crisp. Drain bacon, discarding drippings. Add bacon to slow cooker. Add beans, ketchup, brown sugar, vinegar, Worcestershire sauce, mustard, and salt to slow cooker. Stir to combine.

Cover and cook on low-heat setting for 6-8 hours or on high-heat setting for 3-4 hours. Serves 6-8.

Crouton Hotdish

Eileen Robarge

2 lbs. hamburger, raw
1-7 oz. package croutons
½ cup butter, melted
½ cup onion, finely chopped
1 can cream of chicken soup
1 can cream of mushroom soup
Salt and pepper to taste

Crumble raw hamburger in 9x13 pan. Mix salt, pepper, croutons, melted butter, celery and onions together and place on top. Mix soups together and pour over top. Bake at 350 degrees for 1 hour.

Dutch Baby (Oven Pancakes)

Kathy Bergman

Beat together:

3 eggs

½ cup milk

½ cup flour

1/4 tsp. salt

Melt:

3 T. butter

Beat into above batter. Pour into well greased glass pie tin. Add desired fruit before putting in oven. Bake at 400 degrees for 10-14 minutes.

Zucchini Bread Pancakes

Makes 10 to 12 pancakes

2 large eggs

3 T. olive oil

2 T. light brown, dark brown or granulated sugar

1/4 cup buttermilk or 2 T. each of milk and plain yogurt, whisked until smooth

½ tsp. vanilla extract

2 cups shredded zucchini (from about 9 ounces whole, or 1½ medium zucchini). heaping cups are fine

½ cup all-purpose flour

½ cup whole wheat flour

1/4 tsp. table salt

1 tsp. baking soda

1 tsp. ground cinnamon

Pinch ground or freshly grated nutmeg

Butter or oil, for coating skillet

In a large bowl, combine eggs, olive oil, sugar, buttermilk and vanilla until smooth. Stir in zucchini shreds. In a smaller bowl, whisk together flour, salt, baking soda, cinnamon and nutmeg. Stir dry ingredients into zucchini batter, mixing until just combined.

Preheat oven to 200°F and place a tray — foil-lined if you're into doing fewer dishes later on a middle rack.

Heat a large, heavy skillet (my favorite for pancakes is a cast-iron) over medium heat. Once hot, melt a pat of butter in pan and swirl it around until it sizzles. Scoop scant 1/4-cup dollops of batter (mine were about 3 tablespoons each) in pan so the puddles do not touch. Cook until bubbles appear on the surface, about 2 to 3 minutes. Flip pancakes and cook another minute or two, until golden underneath. Transfer pancakes to prepared pan to keep warm as well as ensure that they're all cooked through when they're served. Repeat with remaining batter. Serve warm.

Zucchini Pancakes

Linda Heppner

2 cups flour 1 T. baking powder ½ tsp. salt 2 T. shortening (I use olive oil) 1 ½ cups grated parmesan cheese 2 tsp. pepper 12 eggs, beaten 4-8 cups shredded zucchini

Mix dry ingredients. Add shortening, parmesan cheese, pepper and beaten eggs. Mix and stir in zucchini. Frv on skillet.

Donna's Freezer Corn

Frnelle Rhinehart

6 cups corn 1 cup water 3 T. sugar 2 tsp. salt ½ stick butter

Bring to boil and cook 10 minutes. Cool. Freeze.

German Sweet and Sour Red Cabbage

Jalayne Keller

Shred 1 medium head red cabbage.

Mix together: 2 tsp. salt 2 quarts water 1/3 cup brown sugar 3/4 tsp. allspice 4 whole cloves

Cover and boil until cabbage is tender. Drain and add $\frac{1}{2}$ cup vinegar and $\frac{1}{4}$ cup butter. Toss and eat

Homemade Egg Noodles

Janet Stevenson

3 eggs ½ tsp. salt 2 cups flour

Beat eggs and salt, then add 1 cup of flour and blend into egg/salt mixture. Continue to add flour until it becomes pastry consistency and you can handle. May need to add more or less flour. Then roll out onto floured breadboard until about ½" thick. Let dry but still flexible. Roll up and slice very thin strips and continue to let dry. Add to chicken broth and stewed chicken. Our family loved to put them on top of mashed potatoes. For an easier method for soup, instead of rolling out, take a pinch of dough, roll out between your greased palms and snip off small pieces and drop into chicken or beef broth for soup. After noodles are dried, they may be frozen for future. Do not store for more than a day or two in the refrigerator.

Kluski Homemade Noodles

Janet Phillip

6 eggs 2 ½ cups flour ¼ tsp. salt Boiling water

Beat eggs very well. Add flour and salt. Knead dough very well. Separate into 2 balls. Roll dough to the thickness you want. Make sure to flour each time you turn dough over. Roll up and slice as thin or thick as you like. When water comes to a boil in a 2 quart kettle, add the noodles. If noodles stick together, use a large spoon to separate. Cook 20 minutes or until done. Rinse several times until water comes clear when rinsed.

Kentucky Corn Scallop

Sharlot Nelson

Mix:

1 stick butter, melted 2 eggs 1 - 8 oz. sour cream

Add:

1 can whole corn 1 can cream corn

1 Jiffy corn meal mix (8 ½ oz.) dry

Put in buttered casserole, uncovered. Bake at 350 degrees for 45-55 minutes.

Mac and Cheese

Lois Owens Serves 4-6

1 - 7oz. elbow macaroni
1 can cheddar cheese soup
1 can milk
1 cup sour cream
1 tsp. salt
dash black pepper
½ tsp. prepared mustard
2 T. diced onion
2 cups shredded cheddar cheese
4 T. butter

Cook, drain, and rinse macaroni. Combine and blend soup, milk, sour cream, onion, butter, and seasonings in large bowl. Stir in shredded cheddar cheese and cooked macaroni.

Spoon into greased casserole. Bake at 350 degrees for 30 minutes, covered, and 15 minutes, uncovered.

Mexican Bean and Rice

Barb Holman

- 1 15-oz. can black beans, drained and rinsed
- 1 10-oz. package frozen whole kernel corn (I used three ears of corn from the garden.)

1 cup raw long-grain brown rice

- 1 16-oz. jar thick and chunky mild or medium salsa
- 1 ½ cups V-8 juice
- ½ tsp. each cumin, oregano and salt
- 1/4 tsp. black pepper
- 3/4 cup shredded cheddar cheese
- 1. Coat interior of slow cooker with cooking spray.
- 2. Combine all ingredients, except cheese in slow cooker.
- 3. Cover, cook on high 2-3 hours until rice is tender, stirring once halfway through.
- 4. Spread cheese over rice and beans. Let stand uncovered until cheese melts.

Sauerkraut Hot Dish

Kathleen Johnson

¾ Ib. ground beef
1 small onion, chopped
1 - 14.5 oz. can diced tomatoes
¾ cup uncooked rice
1 - 14.5 oz. can sauerkraut
1 - 10.5 oz. can cream of mushroom soup

Salt and pepper to taste, if desired

(I like to add about 1 cup tomato juice)

Brown ground beef and onion. Add remaining ingredients and mix well. Cover; bake in preheated 350 degree oven for 1 $\frac{1}{2}$ hours or until rice is tender. Check after about an hour, adding a little water if needed and uncover for last 15 minutes to half-hour.

Scalloped Corn

Elizabeth Tripp

- 4 cups fresh or frozen corn
- 3 T. sugar
- 4 T. flour
- 1 tsp. salt
- 4 beaten eggs
- ½ lb. Velveeta cheese, cubed
- 1 cup milk

Mix sugar, flour, and salt. Mix eggs with a whisk. Add milk. Mix in corn and cheese. Bake in 9x13 greased baking dish 325 degrees for one hour in pyrex or 350 degrees for one hour in aluminum

Scalloped Corn

Mary Mikula

1 can creamed style corn
3/4 cup crushed saltine crackers
1 egg, beaten
1 cup milk
3 T. melted butter
1 small onion, chopped
1/4 tsp. salt
1/8 tsp. pepper

Mix together and pour into a buttered casserole dish. Bake at 325 degrees for glass and 350 degrees for other pans. Bake 30 minutes. Top with shredded cheese, just before serving.

Scalloped Corn

Darleen Loretz

1 can cream style corn
2 cups frozen corn
4 eggs
1 cup milk
½ tsp. salt
12 soda crackers crushed
6 slices bacon for garnish

Preheat oven to 325 degrees. Combine ingredients except bacon and place in 9x9 casserole dish that has been sprayed with non-stick spray. Cut bacon after crisp, arrange on top of corn mixture. Bake approximately 45 minutes to 1 hour. (Eggs are set.)

Scalloped Pineapple

Joyce Ann Nelson

1 cup melted butter
2 cups sugar
¼ milk or cream
4 eggs (beat with fork)
4-5 cups fresh bread cubes

1 large can crushed pineapple and juice

Cream butter, sugar, and cream. Add eggs, mix well. Fold in bread cubes and pineapple and juice. Bake 50-60 minutes at 350 degees or until nicely browned. Make sure pan is large enough. 9x13 glass pan is preferred. Serve with a ham or turkey dinner.

Squash or Sweet Potato Casserole

Shirley Kamrath

4 cups mashed squash or sweet potatoes ½ cup granulated sugar 2 beaten eggs ¼ cup butter, melted 1 tsp. vanilla ½ tsp. salt

½ tsp. cinnamon

1/4 tsp. nutmeg

Combine mashed squash or sweet potatoes, granulated sugar, beaten eggs, butter, vanilla, salt, cinnamon and nutmeg. Put mixture into a greased 2-quart square or oblong baking dish.

Topping:

1 cup packed brown sugar 1/3 cup all-purpose flour pinch of baking powder 1/4 cup melted butter 1 cup pecan pieces 1 cup shredded coconut

Stuffing Balls

Dianne Bartle

1 package seasoned croutons (7 to 8 oz.)
3/4 cup hot water
1 lb. pork sausage
1/2 cup chopped celery
1/2 cup chopped onion
1 egg beaten
2 tsp. baking powder

Combine croutons with hot water. Break sausage into small pieces, stir in onions, celery, egg and baking powder, mix. Add softened croutons and mix. Roll in balls, put in pan. Cover tightly with foil. Bake at 325 degrees for 20 minutes. Remove foil. Bake at 350 degrees for 25 minutes.

Summer Garden Vegetable Casserole

Dixie Helders

1 lb. ground beef

2 medium onions (thinly sliced)

½ tsp. garlic powder

1 - 4 oz. can mushrooms

3 medium tomatoes (peeled and cut into wedges)

1 small eggplant

2-3 medium zucchini (cut into ¼ in. slices)

1 medium green pepper (chopped)

1 tsp. accent

2 tsp. salt

1 tsp. leaf oregano

½ cup Minute Rice

1/4 cup parsley

In large skillet, brown meat. Add onions, mushrooms, and garlic. Cook until tender. Add vegetables and seasonings. Cover and simmer for 25 minutes, stirring occasionally. Stir in rice, cover and cook 5 more minutes. Add a bit of water if casserole seems dry. Sprinkle with parsley before serving.

Three Bean Casserole

Corrine Paulin

2 lbs. ground beef

1 onion

1 can kidney beans (drained)

1 can butter beans (drained)

1 large Bush's original baked beans

½ cup catsup

½ cup brown sugar

1 tsp. mustard

2 T. vinegar

Brown beef with onion. Season with salt. Combine with remaining ingredients. Put in casserole dish and bake 1 hour at 350 degrees.

Tuna Casserole

Janet Philip

16 oz. bag wide egg noodles cooked and drained

1 can cream of mushroom soup

1 cup milk

2 - 7 oz. can of tuna, drained

1 small bag frozen peas (thawed)

2 T. pimento peppers

Mix together noodles, soup, milk, tuna, peas and pimento. Sprinkle with pepper. Pour into 13 x 9 pan, put crushed potato chips on top. Bake at 300 degrees for 30 minutes or until hot and bubbly.

Vegetable Cantonese

Clarice Simmons

1 - 10 oz. Green Giant sweet peas in butter sauce

1 - 9 oz. Green Giant French style green beans in butter sauce

1/4 lb. bacon fried crisp

1 - 8 oz. can water chestnuts sliced

1 - 4 ½ oz. can of mushrooms

1 ½ T. soy sauce

1/4 cup slivered almonds toasted

Cook vegetables according to package directions. Fry bacon and sauté onion in drippings. Drain off some of the fat. Add vegetables (undrained), water chestnuts, mushrooms and soy sauce. Heat through. Toss with bacon and almonds.

Wild Rice Casserole

Clarice Simmons

1 cup wild rice

1 can beef consomme

1 can water

2 cans cream of chicken soup

2 cans mushroom pieces and liquid

2 lbs. browned ground beef

½ onion, chopped

½ tsp. salt


1 bay leaf, crumbled

2 T. parsley flakes

1/4 tsp. each paprika, pepper, garlic salt, onion salt and celery salt

Mix everything together and refrigerate overnight. Bake at 350 degrees for 3 hours.

Main Dishes





In 1990, Barron Electric purchased nearly 230 million kilowatt hours at a cost of \$8.2 million.

Safetylips

Be sure a tool is switched "off" before plugging or unplugging.

Look up, be aware of overhead powerlines.

ENERGY Conservation Typs

Keep the inside of the microwave clean. This helps to improve the efficiency.

Plug electronics into a power strip. Turn off the switch when electronics are not in use.

Baked Chicken Reuben

Bonnie Smith

- 1 bag Sauerkraut, well rinsed and drained
- 2 whole chicken breasts, seasoned to taste, halved, and deboned
- 4 slices natural Swiss Cheese
- 1 ½ cups Thousand Island Dressing
- 1 T. chopped parsley

In buttered baking pan, place chicken. Place sauerkraut over chicken, top with Swiss Cheese.

Pour dressing over cheese evenly. Cover with foil and bake at 325 degrees for 1 ½ hours. Serve and sprinkle with chopped parsley.

Baked Chicken

Corrine Pauline

2 cups Minute Rice

½ cup water

- 1 can cream of chicken soup
- 1 can cream of celery soup
- 1 chicken
- 1 package onion soup mix

Put the rice into a cake pan. Add water and both kinds of soup. Stir together. Place raw chicken on top.

Sprinkle onion soup mix over top. Cover tightly with aluminum foil. Bake at 325 degrees for 2 ½ hours. "Don't Peek."

Busy Day Chicken

Janette Schaaf

1 cup rice uncooked 2-3 lbs. of chicken pieces

1 package onion soup mix

1 can cream of celery soup

Place rice in crock pot, with chicken on top. Sprinkle with onion soup. Mix celery soup and 2 cans of water. Pour over the above. Cover and bake on high until done.

Baked French Toast Casserole

Courtney Smith

1 loaf French bread, sliced 1" thick Dash of salt 1/4 tsp. cinnamon 8 large eggs 2 cups half and half 1 tsp. vanilla extract 1 cup milk 1/4 tsp. nutmeg

Praline topping: 1 stick butter 1 cup packed brown sugar ½ tsp. cinnamon ½ tsp. nutmeg 1 cup chopped pecans (optional)

2 T. sugar

Make the night before. Combine Praline ingredients (butter, brown sugar, cinnamon, nutmeg, and pecans) and blend well. Butter a 9 x 13 pan. Arrange bread in 2 rows, overlapping. Combine eggs, half and half, milk, sugar, salt, cinnamon, vanilla extract, and nutmeg. Beat until blended, not bubbly. Pour over bread evenly. Cover and refrigerate overnight. Next day, preheat oven to 350 degrees. Spread praline topping evenly over bread. Bake for 40 minutes until puffy and lightly golden. Serve with syrup or blueberry compote.

Blueberry French Toast

Margie Kuhlman

12 slices of bread 2 cups milk

2 packages (8 oz.) cream cheese 2 cups fresh blueberries

12 eggs ½ cup syrup

Cut bread into 1" cubes. Place half in greased 9 x 13 pan. Cut cream cheese into 1" cubes and place on top of bread. Top with blueberries, then the remaining bread. Beat eggs, whisk in milk and syrup. Pour over bread. Cover and chill 8 hours. Remove from fridge 30 minutes before baking. Cover with foil and bake at 350 degrees for 30 minutes. Uncover and bake 30 minutes more.

Sauce:

½ cup sugar 1 T. cornstarch ½ cup water 2 cups fresh blueberries

1 T. butter

Combine sugar and cornstarch. Add water. Bring to boil. Boil 3 minutes. Stir in blueberries. Reduce heat and simmer 8-10 minutes until berries burst. Stir in butter and serve over toast

Note: this recipe can be cut in half and placed in an 8" square pan. Do not use frozen berries.

Blueberry French Toast

Arlyss Hintzman

1 loaf French bread

3 eggs

3 T. sugar

1 tsp. vanilla extract

2 1/4 cups milk

1 cup fresh or frozen blueberries, plus additional for garnish

½ cup flour

1/3 cup firmly packed brown sugar

½ tsp. ground cinnamon

1/4 cup butter

Lightly grease a 9 x 13 baking dish. Diagonally cut bread into 1-inch slices and place into prepared pan.

In a medium bowl, combine eggs, sugar and vanilla. Add milk and stir until blended. Pour mixture over bread, turning slices so they are well coated. Cover with saran wrap. Refrigerate overnight.

Heat oven to 375 degrees. Spread berries over bread. In a small bowl, combine flour, brown sugar and cinnamon. With pastry blender cut in butter until particles are the size of peas. Spread mixture over berries.

Bake 40 minutes or until golden brown. Cut into squares, garnish with additional berries. Serves 6-8.

Baked Salmon Loaf

Flo Tripp

½ cup chopped onion
½ cup chopped celery
2 T. vegetable oil
½ cup soft bread crumbs
2 eggs or egg substitute
¾ cup evaporated milk
1 tsp. Worcestershire sauce
½ tsp. salt
1 th cap salmon drained an

1 lb. can salmon, drained and skin removed

2 tsp. lemon juice

Sauté onion and celery in oil. Add bread crumbs. Beat egg with milk, add Worcestershire sauce and salt. Stir into crumbs. Fold salmon and lemon juice into crumb mixture. Bake at 350 degrees for 50-60 minutes in a greased 1 guart casserole.

Bam's Marsala Chicken

Michelene Reed Laski

8 chicken thighs

2 T. olive oil

2 T. butter

1 can cream of mushroom soup mixed with ½ cup Marsala or white wine

1 tomato, chopped

3 cloves of garlic, chopped

1 - 14 oz. can of artichoke hearts, quartered (can use frozen)

salt and pepper

Brown chicken and set aside. Save some of the oil, discard the rest. In a big saucepan, heat soup, wine, tomato, and garlic. Add chicken and saved oil and simmer 35 - 40 minutes.

Add artichoke hearts and simmer 10 more minutes. Serve with rice or mashed potatoes.

Barbecue Beef on a Bun

Dorothy Zehm

1 ½ lbs. ground beef 3 T. brown sugar 1 medium onion-grated 2 T. red wine vinegar

1 cup ketchup 1 tsp. Worcestershire sauce

1 T. mustard

In a large skillet, brown hamburger and onion until no longer pink over medium heat. Pour off excess fat. Add remaining ingredients and cook until mixture simmers. Makes enough for 6 sandwiches.

Beef Burgundy Casserole

Joan Gosciniak-Person

3 lbs. round steak, cubed
1 can beef consommé
1 can tomatoes
5 carrots, halved
2 onions, quartered
1 can beef consommé
Salt and pepper
½ cup burgundy
Noodles

1 - 8 oz. can mushrooms, drained Parsley to garnish

2 ribs celery, chopped

Brown meat in skillet without fat. Place in large casserole and add vegetables, consommé, burgundy and seasonings. Cover and bake at 350 degrees for two hours. Serve with noodles and garnish top with parsley. Serves 8.

Biscuits and Sausage Gravy

Evelyn Sparish

½ lb. bulk pork sausage
2-3 tsp. flour
2 tsp. butter

1/8 tsp. pepper
1 1/3 cups milk
Warm biscuits

1/4 tsp. salt

Cook sausage, drain. Stir in flour, butter, salt, and pepper. Add milk, stirring for several minutes. Serve over biscuits.

Biscuits Supreme

Elizabeth Tripp

2 cups flour 2 tsp. sugar

½ tsp. salt ½ cup Crisco shortening

4 tsp. baking powder 2/3 cup milk

½ tsp. cream of tartar

Sift dry ingredients. Cut in shortening until mixture resembles coarse crumbs. Add milk all at once. Stir just until dough follows fork around bowl. Roll out and cut with round cutter or drop on ungreased cookie sheet. Bake at 350 degrees for 10-12 minutes.

Breakfast Pizza (12")

Melissa Klump

1 lb. bulk pork sausage 5 eggs 1 - 8 oz. crescent rolls ¼ cup milk

1 cup frozen hashbrowns ½ tsp. salt and pepper

1 cup mild cheddar shredded cheese

Brown pork sausage. Spread crescents on pan with points toward center and seal perforations. Spread sausage, hashbrowns, and cheese over crust. Mix remaining ingredients and spoon over. Bake at 375 degrees for 25-30 minutes.

Brunswick Stew

Jean Gaffney

1 (2 ½ to 3 lbs.) broiler-fryer chicken

1 (2 to 2 ½ lbs.) boneless pork loin roast

2 ½ quarts water

3 large potatoes, peeled and chopped

3 large onions, chopped

1 can (28 oz.) tomatoes, chopped

1 can (17 oz.) cream-style corn

1 bottle (14 oz.) ketchup

1 small hot pepper

1 package frozen okra and/or lima beans

¼ cup red wine

2 ½ T. lemon juice

1 ½ tsp. paprika

1 tsp. brown sugar

1 tsp. ground black pepper

 $\frac{1}{2}$ tsp. ground red pepper

Salt to taste

Tabasco sauce to taste

Combine chicken, pork and water in a large Dutch oven; cover and bring to boil. Reduce heat and simmer 1 ½ hours. Remove meat from broth, reserving broth. Cool meat. Remove meat from bones and chop to small pieces. Add potatoes and onions to meat broth; cook over medium heat 20 to 25 minutes or until tender. Add meat and remaining ingredients, except Tabasco; bring to boil. Reduce heat; simmer uncovered 2 ½ hours, stirring often. Add Tabasco sauce to taste. Yield: 1 ½ gallons

Burger Bundles

Diane Morgan

1 lb. ground beef 2 tsp. Worcestershire sauce

1 cup prepared stuffing mix 1 T. ketchup

1 can cream of mushroom soup

Pat out 4-1/4 inch patties and place 1/4 cup stuffing mix on each circle. Fold over. Mix remaining ingredients together and pour over top. Bake uncovered at 350 degrees for 45 minutes.

Calico Bean Hot Dish

Lois Bilodeau

½ lb. diced bacon2 tsp. prepared mustard1 lb. ground beef½ to ¾ cup ketchup1 medium onion, chopped1 can pork and beans1 tsp. salt1 can butter or lima beans2 T. vinegar1 can kidney beans

1/4 to 3/4 cup brown sugar

Fry bacon crisp and remove from skillet. Pour off all but 2 T of the drippings. Brown hamburger in the drippings. Partially drain beans, add onion and remaining ingredients. Mix well. Pour into 2 quart uncovered casserole dish and bake at 350 degrees for 40 to 50 minutes.

Calvin Brunch Eggs

Carol Dartt

5 hard cooked eggs quartered

6 strips of bacon cut and fried (save grease)

2 medium onions diced, sauté in bacon drippings until onion clear

Combine all above with:

1 can cream of mushroom soup

2 cups cheddar cheese

Bake at 300 degrees for 45 minutes to 1 hour. Serve over toasted English muffins. Serves 4-5.

Cedric Adam's Favorite Casserole

Rosie Barber

If you like stuffed cabbage rolls, you will love this casserole.

1 lb. very lean ground beef
1 medium onion, chopped
¾ cup celery, chopped
½ head of cabbage, chopped
1 can condensed tomato soup

Brown beef, add celery and onion. In a casserole, layer meat mixture, cabbage, meat mixture and rest of cabbage. Then spoon over the tomato soup. Bake covered in a 350

mixture and rest of cabbage. Then spoon over the tomato soup. Bake covered in a degree oven for about 1 hour. Makes 4 servings, 280 calories each.

Cheese Pie

Carol Dartt

2 cups shredded sharp cheddar cheese

2 T. flour, add to cheese

4 slightly beaten eggs

1 ½ cups milk (whole or half and half)

34 cup chopped ham or pre-cooked sausage

1/4 tsp. salt

¼ tsp. pepper

Place in unbaked 10-12" pie pan. Bake at 350 degrees until knife comes out clean, about 1 hour.

Cheesy Chicken and Spaghetti

Evelyn Stuntz

7 oz. spaghetti - broken, cooked, and set aside

½ cup chopped green peppers

½ cup chopped sweet red pepper

1/4 cup butter

⅓ cup flour

1 cup milk

1 cup chopped chicken

1 - 10 oz. can cream of chicken soup

1 - 10 oz. can cream of mushroom soup

2 cups shredded mozzarella

8 oz. colby cheese

In dutch oven, cook peppers and onion in butter until tender. Stir in 1/3 cup flour. Add 1 cup milk, stir until thickened. Stir in soups, cheese, chicken, and spaghetti. Put in a 9x13 baking dish, cover and bake at 350 degrees for 30 minutes.

Chicken Alfredo Pizza

Jennifer Horstman

1 can Pillsbury refrigerated thin pizza crust

½ cup Alfredo sauce

2 cups diced cooked chicken (I use prepackaged grilled chicken)

1 cup shredded Italian cheese blend or mozzarella cheese

2 T. butter

2 tsp. of minced garlic

Heat oven to 400 degrees. Grease 15 x 10 or larger or non-stick cookie sheet. Unroll dough onto cookie sheet. Bake 7 minutes. Remove from oven. Melt 2 tablespoons of butter and 2 teaspoons of minced garlic. Spread on cooked pizza crust. Add Alfredo sauce, chicken and cheese. Bake 6-10 minutes or until cheese is melted and crust is golden. YUMMY!

Chicken Casserole

Janet Philip

4 boneless skinless chicken breasts cooked and diced

6 oz. chicken stove top stuffing prepared

1 box frozen broccoli (thawed)

2 cups cheddar cheese shredded

1 can cream of mushroom soup

½ cup sour cream

In 9 x 13 pan:

1st layer stuffing

2nd layer chicken

3rd layer broccoli

4th layer 1 cup of cheese

5th layer soup and sour cream mixed together

6th layer 1 cup of cheese

Bake at 350 degrees for 30-45 minutes.

Chicken Spaghetti

Diane Morgan

8 oz. uncooked spaghetti Medium onion, chopped ½ cup chopped green pepper

2 ribs celery chopped

4 T. butter or margarine

2 cans cream of mushroom or cream of chicken soup

4 oz. can mushrooms

2 ½ cups cooked chicken

2 cups shredded cheddar cheese

½ cup dried bread crumbs

Bacon

Cook spaghetti, saute onion, celery, green pepper in 2 T. butter. Add soup, mushrooms, chicken, and cheese. Mix together. Toss in spaghetti. Put in 9 x 13 pan and top with bread crumbs. Dot with remaining 2 T. butter. Bake at 350 degrees for 40-45 minutes.

Chinese Pepper Steak

Jalayne Keller

2 T. soy sauce 1/3 clove garlic

½ tsp. salt 2 T. oil

1 large green pepper cut in ½" squares

½ small onion (chopped) 1 lb. steak cut in chunks

Mix soy sauce, salt, pepper, onion, and garlic. Put over meat and stir together. Heat oil in fry pan. Put meat into pan. Cook 3 minutes and add green pepper. Cook until peppers are tender. Serve with rice.

Chow Mein Dinner

Ed Snobl

1 lb. hamburger 1 can tomato soup

1 cup diced onion 1 can chop suey vegetables

1 cup diced celery Chow mein noodles or rice cooked

Brown hamburger with onions. Then, place in a sauce pan to simmer with celery and tomato soup. Add chop suey vegetables. Once hot, pour over chow mein noodles or cooked rice.

Chuck a La Garden

Barbara Kromrey

These two recipes were family favorites when I was growing up at the end of the Great Depression. Here they are as my mother wrote them; any cut of meat works in the recipes. Hope you find them tasty!

1 can tomato juice 1 ½ tsp salt 2 lbs. chuck beef, cubed 1 T. cider vinegar

2 T. oil 2 T. Worcestershire sauce

1 small onion, sliced 4 small potatoes 4 peppercorns 8 small onions 1 bay leaf 4 small carrots

2 tsp. sugar

Soak meat in tomato juice overnight. Drain off tomato juice and save. Brown the sliced onion in oil. Add meat, brown. Add seasonings to tomato juice, pour over meat. Add vegetables, cover; simmer about 1 hour. Serves 4.

Cowboy Beef and Bean Skillet

1 ½ lbs. beef sirloin steak, cut into thin strips(could use hamburger or ham)

2 slices bacon, chopped

1 onion, chopped

1 red pepper, chopped

1 - 16 oz. can pinto beans, rinsed

1 - 15 oz. can butter beans, rinsed

34 cup Kraft Original Barbecue Sauce

1 can diced tomatoes

Garlic

Cook steak strips in deep large nonstick skillet or Dutch oven on medium-high heat 3 minutes or just until no longer pink in centers. Remove to plate. Add bacon to skillet; cook on medium heat 1 minute. Add onions, garlic, and peppers; mix well. Cook 6 minutes or until bacon is done and vegetables are crisp-tender, stirring occasionally. Stir in beans, diced tomatoes, and barbecue sauce; simmer on medium-low heat 5 minutes. Return steak and any juices from plate to skillet; cook 1-2 minutes or until steak strips are done, stirring occasionally.

Cranberry Chicken

Rosie Barber

6 whole boned chicken breasts 1 can (16 oz.) cranberry sauce (whole berry or jellied) 1 bottle (8 oz.) Western French dressing 1 pkg. onion soup mix (dry)

Spray a baking pan. Arrange chicken in layer in pan. Combine cranberries, dressing and soup mix. Pour over chicken breasts. Cover. Bake at 300 degrees for 1 ½ hours. Uncover. Bake 30 minutes more. Baste from time to time with sauce. Serve any remaining sauce on the side, 6-8 servings, Bone-in chicken instead of boneless breasts can be used.

Crazy Crust Dinner

Jeanette Garrett

Lightly grease and flour bottom and sides of a 9-inch metal or 10-inch glass pie pan.

½ cup flour ½ tsp. salt ½ tsp. baking powder 1/4 cup solid shortening ½ cup dairy sour cream 1 egg

Lightly spoon flour into measuring cup. Level off. Combine all ingredients in medium bowl. Stir until well-blended. Batter will be slightly lumpy. Spread batter thinly on bottom and thickly up sides to within ¼ inch of pan rim. Fill with Mexican dinner and bake at 425 degrees. Cool dinner 5 minutes before serving. Refrigerate leftovers.

Mexican Dinner

1 lb. ground beef lightly browned, drained 1 tsp. salt 2 tsp. chili powder 1/4 to 1/2 tsp. tabasco pepper sauce ½ cup chopped onion 1 can kidney beans undrained 6 oz. can tomato paste

Toppina:

1 cup shredded cheddar cheese ½ cup finely chopped lettuce ½ cup finely chopped tomatoes

Combine dinner ingredients except topping. Mix thoroughly and spoon into unbaked crust. Bake 20-30 minutes or until crust is deep golden brown. Sprinkle with cheese, then tomatoes, and lettuce. Serve with taco sauce if desired.

Creamy Chicken Biscuits

Marlene Prill

2 - 7.5 oz. tubes baking powder biscuits
2 - 12.5 oz. cans white chicken breasts, drained
2 cans cream of chicken soup
1 can evaporated milk
Shredded cheddar cheese

Layer biscuits in a 9 x 13 pan, then add chicken. Heat soups with evaporated milk until creamy, pour over chicken. Sprinkle cheese on top. Bake 350 degrees for 30-45 minutes.

Crispy Breaded Tilapia

Janette Schaaf

1/3 cup parmesan cheese 1/4 cup bread crumbs 1/4 tsp. salt 1/4 tsp. pepper 1 eug beaten

Mix ingredients. Put 2 tablespoons of oil in heated non-stick skillet on high heat. Dip each fillet in egg first, then bread mixture. Cook about 2 minutes on each side or until fish flakes easily.

Crock Pot Honey Sesame Chicken

Carrie Baribeau

6-8 boneless chicken thighs or 4 chicken breasts (about 2 pounds)
Salt and pepper
½ cup diced onions
2 cloves garlic, minced
1 cup honey
¼ cup ketchup
½ cup soy sauce
2 T. vegetable oil
¼ tsp. red pepper flakes
4 tsp. cornstarch
⅓ cup water
rice/sesame seeds/scallions-optional

Place chicken in crock pot and lightly season with salt and pepper.

In a medium bowl combine the next 7 ingredients and pour over chicken. Cook on low for 3-4 hours or high for 2 hours. Remove chicken and cut up or shred. Remove the sauce to a small pot, add cornstarch and water, and thicken on the stove. Then add the chicken back into the sauce. Serve over rice, top with sesame seeds and onions.

Crock Pot Shredded Beef

Darleen Loretz

2 T. Dijon Mustard 1 cup barbecue sauce 2 T. Red Wine Vinegar 1 can beer

2-3 lb. chuck/arm roast

Mix the Dijon, barbecue sauce and red wine vinegar in the crockpot. Put in the roast; coating both sides with sauce. Pour the beer over the top, cover and set on low. Cook for 6-8 hours until the roast pulls apart easily with fork. Remove roast from crock pot and shred with 2 forks. Place meat back in the crock pot with sauce. Serve on buns.

Dad's Dish

Paul Margan

"I made up this recipe about 40 years ago, and our family asks for it guite often."

1 lb. hamburger

1 small onion chopped

1 can of pork and beans

1 can of mixed vegetables

1 can of tomato soup

Salt and pepper to taste

Pinch each of poultry seasoning, cumin and sage

1 cup of rice

2 cups of water (boil water, add rice)

Brown hamburger. Add onion and rest of ingredients. Make rice according to directions. Mix everything together and serve.

Deep Dish Pizza

Susan Barta

Batter:

1 cup flour

2 eggs

²/₃ cup milk

1/4 tsp. oregano

Toppina:

1 lb. hamburger

1 lb. Italian sausage

1 15 oz. can pizza sauce

1 lb. mushrooms

1 lb. shredded mozzarella cheese

Mix batter, put in 9 x 13 greased pan. Brown hamburger and sausage. Place on batter.

Bake 15 minutes at 375 degrees. Pour pizza sauce on top; add other ingredients (gre	en
pepper, pepperoni, onions, etc). Sprinkle mozzarella cheese on top. Bake another	
10-15 minutes.	

Easy Crock Pot Chinese-Style Ribs

Dianne Bartle

1 clove garlic (crushed) 2 T. ketchup

1/4 cup soy sauce 3-4 lbs. ribs cut into serving pieces

1/4 cup orange marmalade or 3 T. honey

Combine garlic, soy sauce, marmalade, and ketchup. Brush sauce over ribs. Place in crock pot. Pour remaining sauce over meat, cover and cook on low 8-10 hours.

Fancy Pants Hamburgers

Janet Phillip

1 ¼ pound ground beef

1 small can tomato sauce

4 slices sharp American cheese

Season meat and form into 8 patties. On four of these, place slices of cheese. Cover with remaining patty and pinch edges together to enclose cheese. Brown on one side in hot skillet. Turn them, pour tomato sauce over the top and simmer 10 minutes. Baste with sauce.

Fix It and Forget It Pot Roast

Rita Sellers

1 lb. small red potatoes cut in half
1 tsp. dried thyme
16 oz. baby carrots
2 tsp. salt
4 tsp. pepper
2 cloves garlic, minced
4 lb. boneless pork loin roast, trimmed of fat
4 cup Dijon mustard
1 tsp. dried thyme
2 tsp. salt
4 tsp. pepper
1 ½ cups beef broth
2 T. cornstarch
3 T. water

1 tsp. dried tarragon

Place potatoes and baby carrots around bottom edge of 4-6 quart crockpot. Place onion and garlic in bottom of crockpot. In small bowl, combine mustard, tarragon, thyme, salt, and pepper; spread over pork roast. Cover crockpot on low for 7-9 hours until pork is 150 degrees and vegetables are tender.

Remove pork and vegetables to serving platter; cover and let stand 15 minutes. During this time, thicken the juices by mixing cornstarch with water. Add to the juices in crockpot and cook on high for 10-15 minutes until thickened.

Grandma's Ham Loaf

Eileen Robarge

1 lb. ground ham 2 lbs. Jimmy Dean breakfast sausage 1 cup milk Cracker crumbs

Mix well and shape in loaf. Bake at 350 degrees for 1 $\frac{1}{2}$ hours. The special brand sausage gives this loaf its seasoning.

Ground Beef Oriental

Eileen Robarge

2 onions, finely chopped 1 cup sliced celery 3 T. butter

½ cup rice, uncooked 1 lb. ground beef

1 can cream of mushroom soup

1 can cream of chicken soup

1 ½ cups water 1/4 cup soy sauce Salt to taste ¼ tsp. pepper 1 lb. can bean sprouts

Chinese noodles

Brown onion and celery in butter; remove from pan. Brown rice and ground beef; put aside. In buttered casserole, combine soups, water, soy sauce, salt and pepper. Add browned onion, celery, ground beef and rice. Stir in bean sprouts lightly. Bake covered at 350 degrees for 30 minutes. Uncover and bake 30 minutes longer. Serve with warm. crunchy Chinese noodles. Yields: 6-8 servings.

Honey Glazed Chicken

Evelyn Stuntz

1/2 cup all-purpose flour 1/4 cup packed brown sugar

1 tsp. salt 1/4 cup honey 1/4 cup lemon juice ½ tsp. cavenne pepper 1 broiler/fryer chicken, about 3 lbs. (cut up) 1 T. soy sauce

½ cup butter, melted, divided 1 ½ tsp. curry powder

In a bowl or bag, combine flour, salt, and cayenne pepper. Add chicken and dredge or shake to coat. Pour 4 T. butter into a 9x13 baking dish. Place chicken in pan turning to coat. Bake uncovered at 350 degrees for 30 minutes. Combine brown sugar, honey, lemon juice, soy sauce, curry powder, and remaining butter; pour over chicken. Bake additional 45 minutes, or until chicken is done. Baste several times with pan drippings. Yields 4-6 servings.

Hot Dish

Evelyn Snobl

1 cup uncooked rice

2 ½ cups boiling water

1 lb. hamburger

½ lb. ground pork (can use more hamburger)

3 medium onions finely chopped

3 cups celery finely chopped

1 small can cream of mushroom soup or tomato soup

1 soup can water

1 T. brown sugar

3 T. sov sauce or less

Pour boiling water over rice and let stand while preparing the rest of the ingredients. Brown meat, drain off excess fat. Add remaining ingredients, simmer together for ½ hour. Add rice. Pour into a greased 2 quart casserole dish. Bake at 350 degrees for 1 hour. Note: I like to add mushrooms before baking and serve this over chow mein noodles topped with more soy sauce.

Impossible Quiche

Rita Sellers

3 eggs ½ cup Bisquik ½ cup melted butter 1 ½ cups milk

Dash of pepper or seasoned pepper Optional: 1 cup cheese and 1 cup meat

Mix with beater. Place in 9-inch greased pie pan. Dice small onion. Sprinkle cheese, meat, onion over top of egg mixture. Press in with back of spoon. Bake at 350 degrees for 45 minutes. Let stand 10 minutes.

Italian Pizza Potato Hotdish

Diane J. Greenwald

Tastes good and easy to make.

1 lb. ground beef
7 to 8 cups peeled and sliced potatoes
1 medium onion chopped
1 can cheddar cheese soup
1 can milk
2 tsp. oregano
½ tsp. sugar
1 - 15 oz. can tomato sauce
Mozzarella and parmesan cheese

Brown ground beef with onion. Place potatoes into a 9 x 13 greased pan. Top potatoes with meat mixture. Mix soup with milk, add oregano and sugar; pour over meat mixture. Pour tomato sauce over soup. DO NOT MIX. Bake at 375 degrees covered for 1 $\frac{1}{2}$ hours. Uncover. Sprinkle with mozzarella and parmesan cheese. Bake another 15 minutes.

Kids' Sloppy Joes

Bonnie Smith

1 lb. ground beef
½ yellow onion
1 can vegetable beef soup
½ cup ketchup
½ cup western dressing
1 can tomato soup
Large squirt of yellow mustard
Large squirt of BBQ sauce (optional)

Brown ground beef. Add onion and sauté. Add all other ingredients and blend. Cook down liquid 30 minutes or more. Optional: Bake in 350 degree oven for 1 hour. Skim off oil from top. Stays well in crock pot on low.

Lasagna

Denise Seckora

1 lb. ground beef 1 tsp. sugar

% cup chopped onion 1 tsp. garlic powder 1 quart home-canned tomatoes with salt ½ tsp. pepper

2 - 6 oz. cans tomato paste 8-10 oz. lasagna noodles

1 T. dried parsley 1 lb. shredded mozzarella cheese 1½ tsp. salt 1 cup grated parmesan cheese

In a large heavy pan, lightly brown beef and onion in a small amount of water. Add tomatoes, paste, parsley, salt, sugar, garlic powder, and pepper. Simmer uncovered for approximately 30 minutes.

Meanwhile, cook lasagna noodles per package instructions. Drain. Using a 9x13x2 cake pan or baking dish, spread 1 cup of sauce. Alternate the layers of lasagna, cheese, sauce, ending with sauce, and top with mozzarella cheese. Bake at 350 degrees for 35 minutes or until golden brown on top.

Mary's Meatloaf

Mary Coblentz

Very good meatloaf and excellent for sandwiches even when it's cold.

3 lbs. hamburger 2 tsp. salt

2 eggs ½ tsp. garlic powder or fresh garlic

1 cup oatmeal ½ tsp. black pepper 1 cup cracker crumbs (20 crackers) 2 tsp. chili powder 12 oz. can evaporated milk ½ tsp. smoke

1/₃ cup chopped onion

Mix all ingredients, put into baking pan, store in refrigerator overnight. Then poke holes in loaf using handle of wooden spoon. Pour sauce over and bake at 350 degrees for 1-1 ½ hours uncovered.

Sauce:

2 cups catsup

1 cup brown sugar

½ tsp. smoke

1/2 tsp. garlic powder or fresh garlic

1/4 cup chopped onion or more if desired

Mom's Meat Loaf

Janet Philip

2 lbs. ground beef ¼ cup milk
1 cup seasoned bread crumbs 2 tsp. salt
2 eggs ¼ tsp. pepper

½ cup ketchup 2 T. ketchup for on top

Mix all the ingredients together put in loaf pan and bake at 350 degrees for 1 hour, serves 4 to 6.

Monday Night Meatloaf

Linda Nyhagen

2 T. butter 1 cup chopped onion

1 cup bread crumbs 1 lb. ground beef or venison ½ lb. ground pork 1 - 8 oz. can tomato sauce

1 T. Worcestershire sauce 2 large eggs 1 cup grated cheddar cheese 1 tsp. salt

½ tsp. pepper 2 tsps. dried Italian herb seasoning

Position a rack in the center of the oven and preheat to 350 degrees. In a 10-12 inch cast iron skillet, melt the butter over medium heat. Stir in the chopped onion and cook for 3 minutes. Transfer to a large bowl. Place all of the remaining ingredients in the bowl with the onions, and mix together with your hands until well-blended. Form into a football-shaped loaf in the same skillet in which you cooked the onions.

Place the skillet in the oven and bake until the center is no longer pink about 1 hour. Let cool for 10 minutes. Pour off the excess fat and juices. Slice and serve hot.

Meat Ball Stew

Joyce Ann Nelson

1 lb. hamburger and 1 tsp. salt

Form into meatballs and brown.

2 cups cubed potatoes 1 cup chopped cabbage

2 cups sliced carrots 1 onion diced

½ cup celery cut up Salt and pepper to taste

1 large can stewed tomatoes 1 64 oz. V8 juice

While meatballs are browning, put all the vegetables and juice in stew pot. Add browned meatballs. Simmer until vegetables are done. You can also add ¼ cup of rice or barley.

Mock Chow Mein

Bonnie Smith

2 lbs. ground beef

1 large onion, chopped

1 stalk celery, chopped

2 cans chicken noodle soup

2 cans cream of mushroom soup

1 can bean sprouts (drained)

1 large can mushrooms with juice

2 T. soy sauce

1 package chow mein noodles for topping

Optional: green pepper, water chestnuts, bamboo shoots.

Brown meat; add onion and celery, sauté. Put this into a large baking pan or roaster. Add remaining ingredients. Mix all together. Bake 1½ hours at 350 degrees until thickened. Do not cover.

Add chow mein noodles on top and bake an additional 30 minutes.

Mom's Rice Hot Dish

Kathy Bergman

Fry:

1 lb. ground beef

1 large onion, diced

2 ½ cups celery, chopped

Put in casserole dish

Add:

1 cup raw rice

1 can cream of celery soup

1 can chicken and rice soup

2 cans water

4 T. soy sauce

2 T. Worcestershire sauce

Bake at 350 degrees for 1 hour covered. Uncover and top with chow mein noodles. Bake ½ hour more.

One Dish Chicken Bake

Dorothy Zehm

1 package Stove-Top stuffing mix for chicken

4 boneless chicken breasts

1 can cream of mushroom soup

1/3 cup sour cream or sweet milk

Stir stuffing crumbs, seasonings, 1 $\frac{1}{2}$ cups hot water, and $\frac{1}{4}$ cup margarine until moistened. Set aside. Place chicken in 12x8 dish. Mix soup and sour cream. Pour over chicken. Top with stuffing. Bake at 375 degrees for 35 minutes or until chicken is done. Makes 4 servings.

Pannekoeken

Courtney Smith

1 stick butter

6 eggs

1 ½ cups milk

1 ½ cups flour

1 can apple pie filling (or your favorite filling)

Preheat oven to 400 degrees. Melt stick of butter in 9x13 pan sprayed with oil. Beat 6 eggs, add milk and flour. Mix and pour on top of melted butter. Top with 1 can of filling. Bake for 30 minutes at 400 degrees on lower rack. Top with syrup and enjoy.

Note: Melt butter in pan in oven while it is preheating, watch closely, butter can burn. Best results are with a cast iron or ceramic pan.

Pizza Casserole

Diane Lapacek-Rowland

1 lb. bag of dumpling or kaboodle noodles

1 lb. ground beef

1 can cheddar cheese soup

2 large cans pizza sauce

2 cups grated mozzarella cheese

1 chopped green pepper

Brown beef and drain. Cook noodles as directed on package and drain. Then mix all ingredients except mozzarella cheese. Spread in 9 x 13 pan. Top with cheese. Bake uncovered at 350 degrees for 30 minutes. Serve with salad and bread if you like.

Pizza Casserole

Carrie Baribeau

8 oz. cooked macaroni (elbow, spiral, etc.)
½ cup chopped green pepper
½ cup chopped onion
½ cup mushrooms
16 oz. spaghetti sauce
Sliced pepperoni for topping
2 cups mozzarella cheese

Cook noodles as directed on package and drain. Cook green pepper, onion, and mushrooms until golden brown. Mix with noodles and sauce. Transfer to greased baking dish. Top with peperoni and mozzarella cheese. Bake at 350 degrees for 30 minutes.

Polish Chop Suey

Janet Phillip

1 large can sauerkraut
2 cans cream of mushroom soup
2 cans water
1 package dry onion soup mix
Kluski noodles
2-4 lbs. pork steak or pork butt cubed

Boil noodles 10 minutes, drain. Wash sauerkraut and drain. Brown meat. Pour off extra fat. Dissolve mushroom soup, water and soup mix in a frying pan. Add meat and cook until tender. Place in a casserole dish in layers, sauerkraut, meat and sauce, then noodles. Top with buttered bread crumbs. Bake at 325 degrees for at least one hour.

Politician Venison

Joyce Savage

The "Great Cover-up," if you know someone who doesn't like venison.

Venison steaks or chops Pepperoni slices

Garlic powder Onions

Onion salt Can of mushrooms

Dab of butter

Line roasting pan with aluminum foil and spray. Place venison steaks. Add seasonings and butter to each piece of meat. Add pepperoni slices over meat. 2-3 slices depending on size of meat. Add raw onion rings and canned mushrooms on top of pepperoni slices. Make a tent of the aluminum foil. Place tent in roasting pan. Bake at 350 degrees until done as desired.

Pork Chops and Stuffing

Eileen Robarge

4 pork chops ½ cup water

3 cups soft bread cubes 1/4 tsp. poultry seasoning

2 T. chopped onion 1 can cream of mushroom soup

1/3 cup water

Brown chops on both sides. Place in shallow baking dish. Lightly mix together bread cubes, onion, butter, 1/4 cup water, and poultry seasoning. Place a mound of stuffing on each chop. Blend soup and 1/3 cup water; pour over pork chops. Bake in 350 degree oven for 1 hour or until tender.

Pork Stir Fry

Carol Dartt

3/4 lbs. pork steak cut up in small pieces

½ cup green pepper chopped

1/3 cup red pepper chopped

5-6 mushrooms chopped

2 medium carrots chopped

1 small sweet potato peeled and chopped

4 medium stalks of celery chopped

1 small onion chopped

2 cloves of garlic

½ -¾ cups chicken broth

In pan brown pork and onion till clear. In separate pan, add rest of ingredients. Cook untill vegetables are tender. Mix pork and onion with vegetables.

Add:

1/3 cup soy sauce

2 T. of Kikkoman stir fry sauce

You may use cornstarch thickener for thicker sauce. Other options: pineapple, pea pods, water chestnuts. 4-servings.

88

Potato Ham Bake

Florence Weise

2 cans (10 % oz. each) condensed cream of chicken soup, undiluted

4 T. butter or margarine

1 cup sour cream

1 ½ cups (6 oz.) shredded cheddar cheese

1 medium onion, chopped

2 cups cubed fully cooked ham

1 bag (32 oz.) frozen Southern-style hash brown potatoes, thawed Topping:

4 T. butter or margarine

34 cup crushed cornflakes

In a large bowl, combine first five ingredients, mix well. Stir in ham and potatoes. Spread into a greased 9 x 13 baking dish. Combine topping ingredients; sprinkle over casserole. Bake, uncovered, at 350 degrees for one hour or until potatoes are tender. Yield: 10-12 servings.

Quick Pepper Steak Stir Fry

Arlene Benson

1 lb. boneless beef sirloin steak, ¾ inch thick

2 T. vegetable oil

3 cups green or red pepper strips

1 medium onion cut into wedges

1 jar zesty beef gravy

1T. Worcestershire sauce

½ tsp. garlic powder

4 cups cooked rice

Slice meat into very thin strips. Heat 1 T. oil in skillet. Add beef and stir fry until brown and juices evaporated. Remove beef. Heat remaining oil. Add onion, peppers and cook until tender crisp. Return beef to skillet. Add gravy, Worcestershire sauce and garlic. Heat through. Serve over rice.

Rice Hotdish

Darleen Loretz

1 lb. browned hamburger

1 cup carrots chopped

1 cup celery chopped

1 box Uncle Ben's Original Rice

1 can chicken and rice soup

1 can cream of mushroom soup

1 can water

Mix browned hamburger with all the ingredients in a 9x13 pan and bake 1 hour at 350 degrees.

Skillet Lasagna

Carrie Baribeau

1 lb. ground beef
1 can (14 ½ oz.) diced tomatoes, undrained
2 large eggs, lightly beaten
1 ½ cups ricotta cheese
1 jar (24 oz.)Prego Spaghetti Sauce
1 can (8 oz.) tomato paste
½ tsp. basil
½ tsp. oregano
1 package (9 oz.) no-cook lasagna noodles
1 cup shredded mozzarella cheese

In a skillet, cook beef over medium heat. Drain. Transfer to a bowl and stir in tomatoes. In another bowl, whisk eggs and ricotta. Mix spaghetti sauce, paste, basil, and oregano. Return 1 cup meat mixture to skillet; spread evenly. Layer with 1 cup ricotta mixture, 1 ½ cups spaghetti sauce, and half of the noodles, breaking noodles to fit as necessary. Repeat layers. Top with remaining marinara sauce. Bring to boil. Reduce heat. Simmer, covered, for 15-17 minutes or until noodles are tender. Remove from heat. Sprinkle with mozzarella cheese towards the end of cook time.

Sloppy Tots

Darleen Loretz

32 oz. tater tots 1 ½ lbs. ground beef 1 onion finely chopped 2 garlic cloves minced 8 oz. tomato sauce

½ cup ketchup

34 cup water 3 T. brown sugar

1T. Worcestershire sauce

1 tsp. salt

2 cups shredded cheddar cheese

Arrange tater tots in a single layer in a 9 x 13 baking pan. Bake at 425 degrees for 12 minutes. Meanwhile, in a large skillet, brown beef with onion and garlic. Drain. Add remaining ingredients except cheese. Mix well. Pour beef mixture over tater tots; sprinkle with cheese. Bake an additional 15 minutes or until mixture is hot and cheese is melted.

Slow Cooker California Chicken

Irene Faber

1 - 3 lb. chicken quartered 1 cup orange juice ½ cup chili sauce 2 T. soy sauce 1 T. molasses 1 tsp. dry mustard 1 tsp. garlic salt

In bottom of slow cooker, layer chicken. Combine other ingredients. Pour over chicken. Cover and set at #3 for $4 \frac{1}{2} - 5$ hours. Optional: add 2 tablespoons chopped green pepper and 1 can (13 $\frac{1}{2}$ oz.) mandarin oranges, drained, 30 minutes before serving. Makes 4 servings.

Slow Cooker Chicken and Noodles

Char and Glenn Hedlund

1 lb. boneless, skinless chicken breasts Salt and pepper to taste

2 - 10 34 oz. cans cream of chicken soup

1 - 14 ½ oz. chicken broth

16 oz. package wide egg noodles

1 cup frozen peas

Place chicken in slow cooker, sprinkle with salt and pepper. Top with soup. Cover and cook on low for 6 hours, or until chicken is very tender.

Remove chicken from slow cooker, shred. Return chicken to slow cooker.

Add broth, peas, and uncooked noodles; mix well. Cover and cook on low for an additional 30 minutes, or until heated through.

Slow Cooker Stuffed Peppers

Irene Faber

6 large or 8 small peppers 1 egg 1lb. ground beef ½ tsp. salt 1/3 cup chopped onion 1/4 tsp. pepper ½ cup chopped celery ½ tsp. chili powder

1 cup uncooked instant rice 1 - 10 ½ oz. can condensed tomato soup

½ cup milk 1 soup can water

Cut tops off pepper, remove stems and seeds. Brown beef, remove from heat. Add onions, celery, rice, milk, egg, salt, pepper, and chili powder to ground beef. Mix and stuff pepper. In slow cooker, combine soup and water, Place pepper in pot. Simmer covered at setting #5 for 2 hours. Spoon sauce over peppers for serving, Keep warm at #2, Makes 6-8 servings.

Stuffed Veggie Peppers

Courtney Smith

4 green bell peppers 2 T. sov sauce

1 tsp. oil 1 can diced mushrooms 1 small onion 34 cup grated cheese ½ cup bean sprouts, rinsed

1 ½ cups cooked brown rice

1 stalk celery, sliced **Paprika**

Cut seeds from peppers by cutting a circle on top and cleaning out. Steam in saucepan with small amount of water until tender. Sauté oil, onion, sprouts, and celery in large skillet

Add soy sauce, mushrooms, cheese, and rice. Cook on low heat until cheese is melted.

Stuff the steamed peppers. Add paprika on top. Bake in casserole dish at 350 degrees for 20-30 minutes until heated through.

Stromboli

Naomi Rodriguez

Choose your favorite pizza dough recipe.

2 eggs, beaten ½ tsp. dried oregano

1/3 cup oil1 lb. ground beef, cooked and drained½ tsp. garlic powder1-3 ½ oz. package sliced pepperoni½ tsp. salt2 cups shredded mozzarella cheese½ tsp. pepper1 cup shredded cheddar cheese

½ tsp. mustard power 1 small onion, chopped

Combine eggs, oil and seasonings. Brush half of the mixture over rolled out dough. Arrange beef, pepperoni, cheese and onion on dough to within $\frac{1}{2}$ inch of edges. Roll up jelly roll style. Seal edges well. Place seam side down on a greased pan. Brush with remaining egg mixture. Bake at 375 degrees for 30-35 minutes.

Tostado Casserole

Eileen Robarge

1 lb. ground beef 2 ½ cups corn chips 1 (13 oz.) can tomato sauce 1 package taco seasoning mix 2 ½ cup shredded cheddar cheese

In skillet, brown meat. Add 1 $\frac{1}{2}$ cups tomato sauce and taco seasoning mix, stirring to mix well. Line bottom of greased 11 $\frac{3}{4}$ x 7 $\frac{1}{2}$ baking dish with 2 cups corn chips. Crush remaining corn chips; set aside. Spoon meat mixture over chips in baking dish. Combine remaining tomato sauce and beans; spread over the meat mixture. Bake at 375 degrees for 25 minutes or until mixture is heated through. Sprinkle with cheese and crushed corn chips; bake 15 minutes more until cheese is melted. Yields: 6 servings.

Train Wreck Hotdish

Donna Lee

Freezes well, better second day

1 lb. regular sausage 1 tsp. Italian seasoning

½ lb. hot or mild sausage pepper to taste

6-8 medium potatoes 1-2 tsp. Worcestershire sauce ½ cup diced green pepper 1 – 29 oz. can diced tomatoes

4-6 carrots 2 T. brown sugar grated Romano cheese

1 tsp. oregano

Dice and cook potatoes and carrots, drain. Fry sausage, break into small pieces. Drain excess fat. Add peppers, onion, tomatoes, spices, Worcestershire, brown sugar. Simmer 15 minutes. Combine with potatoes and carrots in casserole. Sprinkle with cheese. Bake at 400 degrees for 20-30 minutes.

Tuna Italian

Diane Morgan

½ cup onion, chopped 1 can cream of mushroom soup ½ cup grated parmesan cheese 4 T. butter

1 – 6 oz. can evaporated milk

Sauté onion and butter. Add soup, evaporated milk and parmesan cheese. Heat and stir until hot.

Add:

1 can tuna (drained)
1/4 cup chopped ripe olives
2 tsp. lemon juice
3 oz. can mushrooms (drained)
2 T. snipped parsley
4 oz. small eqq noodles (cooked and drained)

Mix together. Put in oblong pan. Sprinkle with cheese of your choice and paprika. Bake at 350 degrees for 25-30 minutes.

Tuna Mushroom Casserole

Ed Snobl

- 1 12 oz. package wide noodles cooked, drained
- 2 6 oz. cans tuna drained, can use 2 cans salmon
- 1 4 oz. can mushroom stems and pieces drained
- 1 10 % oz. can condensed cream of mushroom soup undiluted
- 1 ¾ cups milk

Salt

1/4 tsp. pepper

In a large bowl, combine noodles, tuna and mushrooms. Combine soup, milk, salt, and pepper. Pour over noodle mixture and mix well. Pour into a $2\frac{1}{2}$ quart baking dish. Bake uncovered at 350 degrees for 45 minutes to one hour. Makes 6 servings.

Venison Herb Roast

Mary Burmeister

3-4 lb. rump, loin or rib roast
1 T. oil
2 tsp. dried thyme
2 tsp. dried rosemary
1 clove garlic, crushed
1 tsp. pepper
1 cup apple juice
1 cup water

2 tsp. marjoram

Dry meat well; cut several slits in meat about 1/2" deep. Rub roast with oil, sprinkle with salt and pepper. Combine next five ingredients; pat mixture on roast and stuff into slits. Pour juice and water into roasting pan. Set roast into liquid. Bake uncovered at 325 degrees for about 1 hour, until flour mixture adheres to meat. Baste often with liquid; add more if needed. Finish baking about 1 hour. Keep basting. Serves 6.

Zesty Egg Bake

Darlene Bratager

1 loaf day-old bread, torn apart

12 eggs

½ cup milk

1 cup cheddar cheese

1 cup Monterey jack cheese

34 cup peppers (yellow, red, green, or combination) diced

1 jalapeno pepper, with seeds, diced

1 large onion, diced

1 flat sliced fresh mushrooms

1 can (10 oz) enchilada sauce

OPTIONAL: Add cooked meat, such as sausage, bacon, and/or ham before pouring on the egg mixture.

Grease a 9x13 baking pan. Place the pieces of bread in the bottom of the pan.

OPTIONAL: Add cooked meat, such as sausage, bacon, and/or ham next. In a large bowl, beat together eggs and milk. Stir in cheeses, peppers, onion, and mushrooms. Pour egg mixture over bread layer. Pour enchilada sauce on top. Refrigerate overnight. Bake at 350 degrees for about 45 minutes. Test with a knife in the center to be sure it is baked through.

Zippy Beef Casserole

Clarice Simmons

1 lb. ground beef

4 handfuls noodles (cooked)

½ green pepper and 1 onion (add raw to noodles before you bake)

2 cans mushroom soup

1 cup milk

2 cups grated cheddar cheese

½ cup ketchup

salt and pepper to taste

Mix incredients and bake 1 hour at 350 degrees.

94



Desserts



Barron Electric strives to provide members with the best electric service, and stand by the Touchstone Energy Cooperative principles of integrity, innovation, accountability, and commitment to community.



ENERGY Conservation Typs

Longer grass loses less water to evaporation than short grass. Mowing too frequently means the yard will need more water.

Consider replacing an older refrigerator. Refrigerators more than 15 years old are usually a good target for replacement.

Apple Cobbler

Shirley Kamrath

Very good with ice cream or Cool Whip

8 large cooking apples peeled, cored, and sliced

1 cup flour

2 T. sugar

2 tsp. baking powder

1 T. cooking oil

½ cup cold water

Topping:

34 cup sugar

1 T. flour

1 ½ tsp. cinnamon

1 cup boiling water

Place apples in 2 or 3 qt. casserole. In bowl, mix flour, sugar and baking powder together. Add cold water and oil; spread over apples. Mix topping ingredients together; sprinkle on top of batter. Pour boiling water over top of all and bake 1 hour at 350 degrees. Serve warm or cool.

Applesauce Bars

Shirley Nelson

2 cups flour

¾ cup oatmeal

1 cup brown sugar

1 cup butter

Mix and pat $\frac{1}{2}$ or more in 9x13 pan. Bake 10-15 minutes at 350 degrees.

2 cups applesauce

4 T. flour

2 T. butter

1 cup sugar

1 tsp. vanilla

Cinnamon optional

Cook until thick, pour over crust. Sprinkle rest of crumbs on top. Bake for 20 minutes.

Brownies

1 cup margarine1 tsp. salt2 cups sugar1 tsp. vanilla3 eggs2 cups flour6 T. cocoa1 cup nuts

Cream margarine and sugar. Add eggs and mix well. Add cocoa, salt, and vanilla; mix well. Add flour and nuts. Bake at 325 degrees in a 9x13 greased/floured pan. Bake 25 minutes, cool.

Frosting:

6 T. margarine

6 T. milk

1 1/3 cups sugar

½ cup chocolate chips

Combine margarine, milk, and sugar in a saucepan. Bring to boil and boil for 2 minutes. Add $\frac{1}{2}$ cup chocolate chips. Beat until smooth. Will be runny, but will set up on brownies as you spread around.

Brownies

Sabrina Spets

½ cup butter ½ cup flour 1 cup white sugar ¼ tsp. salt

2 eggs ½ tsp. baking powder 1 tsp. vanilla ½ cup chocolate chips

1/3 cup cocoa powder

Preheat oven to 350 degrees. Melt butter. Remove from heat. Stir in sugar, eggs, vanilla. Beat in cocoa, flour, salt, baking powder, chocolate chips. Spread in 8x8 greased pan. Bake 22-24 minutes.

Grandma's Best Brownies

14 T. butter, divided 1 cup flour

4 oz. unsweetened chocolate, chopped 1/4 cup chopped walnuts (optional)

1 ½ cups granulated sugar 2 ¼ cups powdered sugar

2 ¼ tsp. vanilla extract, divided ½ cup unsweetened cocoa powder

2 large eggs 3-4 T. milk

Preheat oven to 400 degrees. Grease an 8 inch square pan. In large heavy saucepan over low heat, melt 8 T. butter and chocolate, stirring constantly. Remove from heat and stir in granulated sugar, 2 tsp. vanilla and eggs, one at a time. Blend in flour and walnuts. Spread in pan and bake until brownies just start to pull from side of pan, 18-20 minutes.

Frostina:

In medium bowl with electric mixer, beat remaining butter and vanilla until creamy. At low speed, gradually add powdered sugar and cocoa, alternating with milk, beating well after each addition until frosting is smooth and fluffy.

Butter Pecan Chews

Krista Rodriguez

1 ½ cups all-purpose flour
3 tsp. granulated sugar
¾ cup butter, softened
3 eggs, separated
2 ½ cups light brown sugar, packed
1 tsp. vanilla
½ tsp. salt
1 cup chopped pecans
¾ cup flaked coconut
2 T. powdered sugar

Heat oven to 375 degrees. Grease 9 x 13 glass pan with butter. In a medium bowl, mix flour, granulated sugar and butter. Press mixture into bottom of pan. Bake 12 - 14 minutes or until light brown.

In a large bowl, beat egg yolks, brown sugar, vanilla and salt with electric mixer. Stir in pecans and coconut. In small bowl, beat egg whites until foamy. Fold into egg yolk mixture.

Spread filling over partially baked crust. Reduce oven temperature to 350 degrees and bake 25 – 30 minutes or until a deep golden brown and center is set. Sprinkle with powdered sugar. Cool 30 minutes before cutting.

Yields: 36 bars. They freeze well.

Caramel Pecan Bars

Phyllis Gillett

1 cup flour
1 cup oatmeal
1 cup brown sugar
½ cup butter
¼ tsp. soda
2 T. water

Filling:

2 eggs beaten 1 cup brown sugar

2 T. flour

1 cup coconut

1 cup chopped pecans

Mix first 6 ingredients and pat into 9 x 13 pan. Bake at 350 degrees for 12 minutes. Mix filling ingredients together; spread over baked crust. Return to oven; bake 15-20 minutes more.

Carrot Bars

Krista Rodriguez

4 eggs

2 cups sugar

1 cup oil

2 ½ cups flour

½ cup nuts

2 tsp. baking soda

2 tsp. cinnamon

1 tsp. salt

2 ¼ cups mashed cooked carrots or 18 oz. carrots baby food

Mix all ingredients well. Bake in 2 greased 9 x 13 pans or one sheet pan for 25 - 30 minutes at 325 degrees. Cool and frost.

Frosting:

3 ½ cups powdered sugar

1 T. vanilla

½ cup softened margarine

1 – 8 oz. package cream cheese, softened

Beat until fluffy. Spread on cooled bars.

Cheesecake Bars

Carol Kringle

Crust:

1/3 cup brown sugar 1/3 cup butter, melted

½ cup chopped walnuts

1 cup flour

Mix sugar, nuts and flour in bowl. Stir in butter and mix with hands until crumbly. Remove one cup for use as topping. Pat remaining crust firmly in bottom of 8 or 9 inch square pan. Bake at 350 degrees for 12-15 minutes.

Topping:

1 - 8 oz. package cream cheese

1 egg

2 T. milk or cream

1/4 cup white sugar

1 T. lemon juice

1 tsp. vanilla

Beat cheese with sugar until smooth. Beat egg, lemon juice, cream and vanilla. Pour on baked crust. Top with reserved crumbs. Bake at 350 degrees for about 25 minutes. Cool thoroughly, and then cut into squares. Keep refrigerated.

Chocolate Chip Spice Bars

Phyllis Gillett

½ cup butter½ tsp. baking soda½ cup sugar½ tsp. cinnamon¼ cup brown sugar½ tsp. nutmeg2 eggs½ tsp. salt

1 tsp. vanilla ½ cup chopped walnuts
1 cup flour 1 package of chocolate chips

Beat butter, eggs and vanilla until fluffy. Add rest of ingredients ending with chocolate chips on top. Bake in 9x13 pan at 350 degrees for 12 minutes.

Cracker Bars

Adeline Tomesh

60 Keebler Club Crackers
1 stick butter
½ cup white sugar
¾ cup brown sugar
¼ cup evaporated milk
1 cup finely crushed graham crackers
1 cup chocolate chips
1 cup butterscotch chips
½ cup peanut butter

In ungreased 9x13 pan, layer 30 Keebler Club Crackers, salty side up. In pan with handle, melt butter, add sugars, evaporated milk, crushed graham crackers. Bring to boil, stirring over a minute. Spread over crackers and layer 30 more crackers on top. In another pan, over hot water, melt chocolate chips, butterscotch chips, and peanut butter. Frost over crackers.

Cranberry Nut Bars

Toni Weise

2 eggs 1 cup sugar 1 cup flour 1/3 cup butter or margarine - melted 1 ¼ cup fresh or frozen cranberries ½ cup nuts

Preheat oven to 350 degrees. Grease an 8" baking pan. In a mixing bowl, beat eggs until thick.

Gradually add sugar, beating until thoroughly blended. Stir in flour and melted butter, blend well.

Add cranberries and nuts, mix gently until combined. Spread in pan. Bake 40 to 45 minutes until golden brown and toothpick inserted in center comes out clean. Cool and cut into bars.

Crescent Dessert

Joyce Savage

2 packages crescent rolls 1 cup chopped nuts 2 – 8 oz. packages Philly Cream Cheese 1 tsp. cinnamon 1½ cups sugar (divided use) 1 egg (divided)

Grease 9 x 13 pan. Spread 1 package of crescent rolls evenly on bottom of baking pan. Beat 1 package cream cheese with 1 cup sugar and egg yolk until smooth. Spread over dough in pan. Spread 2nd package of crescent rolls over mixture. Beat 2nd package cream cheese and ½ cup sugar and 1 tsp. cinnamon with frothy beaten egg white. Spread over mixture in pan. Top with nuts. Bake uncovered at 350 degrees about 30 minutes. Cool and enjoy.

Date and Nut Bars

Nancy Harnisch

2 eggs, well beaten Pinch of salt

1 cup granulated sugar 1 tsp. vanilla extract

1 cup all-purpose flour 1 cup finely chopped walnuts

1 tsp. baking powder 1 cup chopped dates

Lightly grease and flour 11" x 7" or 9" x 9" baking pan. Combine all the above ingredients, spread in pan. Bake at 300 degrees for 25 to 30 minutes; watch to avoid burning. Once cooled, sprinkle top with thin layer of powdered sugar.

Double Chocolate Crumble Bars

Rita Schlosser

½ cup butter ¼ tsp. baking powder

34 cup sugar 14 tsp. salt

2 eggs 2 cups mini marshmallows

1 tsp. vanilla 1 cup package semi-sweet chocolate chips

¾ cup flour1 cup peanut butter2 T. cocoa1 ½ cups Rice Krispies

Cream butter and sugar. Beat in eggs and vanilla. Mix together flour, cocoa, baking powder and salt. Stir into egg mixture. Spread into bottom of greased 9 x 13 pan. Bake at 350 degrees for 15 to 20 minutes. Sprinkle marshmallows evenly on top and bake 3 minutes more. Cool. In small saucepan combine chocolate chips and peanut butter. Cook over low heat until chocolate is melted. Stir in Rice Krispies and spread on top of cooled bars. Chill, cut into bars. Refrigerate.

Dump Bars

Janet Phillip

2 cups sugar 1 tsp. salt 5 eggs 1 ¾ cups flour 1 cup oil 1 tsp. vanilla

½ cup cocoa 1 cup chocolate chips

Mix all ingredients in a bowl, except chips. Spread in a 9 x 13 pan. Sprinkle chips on top. Bake at 350 degrees for 30 minutes. Cut into squares.

German Chocolate Cream Cheese Bars

Sharon Gotautis

18 ¼ oz. German Chocolate Cake Mix 8 oz. package cream cheese (room temp.) ½ cup sugar

1 cup milk chocolate chips (divided)

Prepare cake according to how Pour into 9 v 13

Prepare cake according to box. Pour into 9 x 13 greased pan. In small bowl, beat cream cheese and sugar. Stir in $\frac{1}{4}$ cup chocolate chips. Drop by tablespoons over batter. Cut through batter with a knife to swirl cream cheese mixture. Sprinkle with remaining chips.

Bake at 350 degrees for 25-30 minutes or until toothpick comes out clean. Cool and cut into bars. Can use a 15x10 pan for thinner bars.

Heath Bars

Dixie Helders

Crust:

2 sticks butter 2 cups flour ½ cup brown sugar ½ cup finely chopped nuts.

Mix. Pat in 9 x 13 pan and bake for 15 minutes at 350 degrees. Cool.

Filling:

8 oz. cream cheese 8 oz. Cool Whip 1 cup powdered sugar 3 Heath bars (crushed)

Beat cream cheese, Cool Whip, and powdered sugar until well blended. Spread over cooled crust. Sprinkled crushed Heath bars over top. Chill. Cut into squares. Store in refrigerator.

Lemon Bars

Margaret Jones

1 cup butter 2 cups flour

1/2 cup powdered sugar

Filling:

4 eggs

2 cups sugar

4 T. flour

1 tsp. baking powder

Icing:

1/4 cup butter

2 cups powdered sugar

2 tsp. lemon juice

Mix butter, flour, powdered sugar as for pie crust and pat into 9 x 13 pan. Bake at 350 degrees for 12 minutes. Grate lemon rind, about 2 teaspoons. Juice of one lemon. Save 2 teaspoons for icing. Mix in order and pour over crust. Return to oven and bake 25 minutes more. Pour icing on bars while they are still warm.

Lime Chiffon Dessert

Marv Yoder

Crust:

1 ½ cups crushed graham crackers (24 squares)

3 T. sugar

½ cup butter or margarine

Combine ingredients. Set aside 2 tablespoons for topping. Press remaining crumbs on bottom of an ungreased 9×13 pan. Set aside.

Fillina:

1-3 oz. package lime gelatin

1 cup boiling water

11 oz. cream cheese, softened

1 cup sugar (or a little less)

1 tsp. vanilla

1- 16 oz. carton whipped topping, thawed

In a bowl, dissolve gelatin in boiling water. Cool. In a mixing bowl, beat cream cheese and sugar. Add vanilla. Mix well. Slowly add gelatin until mixed. Fold in whipped topping and spoon over crust. Sprinkle with reserved crumbs. Cover and refrigerate 3 hours, or freeze and serve frozen.

Mary's Dessert Bars

Dorothy Zehm

"Very good traveler."

- 1 cup sugar
- 1 cup white Karo syrup
- 1 cup peanut butter
- 1 cup nuts
- 1 tsp. vanilla
- 4 cups Rice Chex

Grease a 9 x 13 pan. In a saucepan, melt sugar and Karo Syrup. Mix and boil 1 minute. Add peanut butter, nuts and vanilla. Mix well. Pour over Rice Chex in pan and press down.

Nut Goodie Bars

Diane Morgan

- 1- 12 oz. package chocolate chips
- 1- 12 oz. package butterscotch chips
- 2 cups peanut butter (plain)

Melt together in double boiler. Pour ½ mixture on buttered cookie sheet. Refrigerate until set, or put in freezer. Add 1 pound of salted peanuts to balance of mixture and set aside.

Combine:

1 cup margarine or butter

1/2 cup Carnation evaporated milk

1/4 cup vanilla pudding, not instant

Boil for 1 minute. Remove from heat.

Add:

1 tsp. maple flavoring

2 lbs. powdered sugar

Mix together and spread over chocolate mixture. Put back in refrigerator or freezer until set. Top with peanut/chocolate mixture. Let set. Cut into squares.

Peanut Butter Bars

Yvonne Haugestuen

% cup peanut butter 2 chocolate Hershey bars

34 cup soft butter

1 eaa

1 cup brown sugar

1 tsp. vanilla

2 cups flour

Pat into 9 x 12 pan and bake 15 minutes. Remove from oven. Spread peanut butter on top of crust. Cut up 2 chocolate Hershey bars. Put on top of peanut butter. Put in oven for 5 minutes. Then spread chocolate with a knife and swirl.

Pumpkin Bars

Dorothy Zehm

4 eggs

1 cup vegetable oil

2 cups sugar

1 can pumpkin

2 cups flour

2 tsp. baking powder

1 tsp. baking soda

½ tsp. salt

2 tsp. cinnamon

½ tsp. ginger

½ tsp. nutmeg

1/4 tsp. cloves

Blend liquid ingredients well. Mix dry ingredients, add to liquids. Pour into greased and lined 12x18 pan. Bake 25-30 minutes at 350 degrees. Cool and frost with the following:

6 oz. cream cheese

6 T. butter or margarine softened

1 T. milk

1 tsp. vanilla

4 cups powdered sugar

Cream butter and cream cheese thoroughly. Beat in milk and vanilla. Add sugar until of spreading consistency.

Rhubarb Bars

Kathy Broker

Filling:

3 cups cut up rhubarb

1 ½ cups sugar

2 T. cornstarch

1/4 cups water

1 tsp. vanilla

Dissolve cornstarch in water and mix all ingredients together and cook until thick.

Crumb mixture:

1 ½ cups oatmeal

1 ½ cups flour

1 cup brown sugar

½ tsp. soda

1 cup shortening

½ cup chopped nutmeats

Mix all ingredients until crumbly. Pat $\frac{3}{4}$ of mixture in 9 x 13 pan. Pour rhubarb mixture on top. Sprinkle remaining crumbs over rhubarb mixture. Bake in moderate hot oven at 375 degrees for 30 to 35 minutes.

Rhubarb Cheesecake Squares

Dorothy Zehm

2 ½ cups flour 1 tsp. salt
1 cup oatmeal 1 tsp. vanilla
1 cup brown sugar ½ tsp. cinnamon
1 cup cold butter ¼ tsp. nutmeg
2 (80z.) cream cheese 2 eggs

1 ½ cups sugar 3 cups rhubarb

In a small bowl, combine flour, oatmeal, brown sugar and butter until crumbly. Set aside 1 cup of mix for topping. Press the rest into 9 x 13 pan. For filling: beat cream cheese and sugar until smooth. Add the salt, vanilla, spices. Mix and add eggs. Beat on low until just combined. Stir in rhubarb. Pour over crust. Sprinkle with reserved topping. Bake at 350 degrees for 35-40 minutes until set. Put on wire rack and let cool for approximately 1 hour. Refrigerate at least 2 hours before serving.

Rhubarb Torte

Beverly Nesseth

Prepare: Cut fresh rhubarb into ½" pieces (approximate), enough to make 5 cups.

Crust:

1 cup butter (cool)
2 cups unbleached flour
½ cup white sugar

Mix butter, flour and sugar together in a bowl with a pie crust blender. Press into 13" x 9" cake pan and Bake at 350 degrees for 45 minutes.

While above crust is baking, make the filling: 6 well beaten egg yolks (save the whites of eggs for the meringue).

Add to the egg yolk mixture, beating well after each addition:

1 cup milk

And combine...

1 ½ cups white sugar 5 T. flour ¼ tsp. salt 1 tsp. freshly grated nutmeg

Slowly add this to above egg/milk mixture (beating well after each addition). Fold the 5 cups of cut up rhubarb into this mixture.

When crust is ready - take out of oven and let set a couple minutes and then pour the rhubarb mixture (carefully) over the baked crust.

Return to oven at (350 degrees), and bake for another 45 minutes, until lightly browned.

Remove from oven and prepare the Meringue:

In clean mixing bowl, beat the whites of the six eggs. When half beaten, slowly add 6 T. sugar and 1/4 tsp. cream of tartar (blended together). Continue beating until soft peaks form.

Carefully dollop meringue on top of cooked torte and gently spread fairly even, making sure edges of the meringue are adhered to the sides' of the cake pan.

Brown meringue at 400 degrees for 5 minutes. Remove and let cool. Cut amount needed. Refrigerate any left-overs. Yields: 15 pieces.

Rice Krispie Bars

Joan Gosciniak

1 cup sugar 1 cup light Karo Syrup 1 cup peanut butter 6 cups Rice Krispies 1-12 oz. package chocolate chips 1-12 oz. package butterscotch chips

Bring the sugar and syrup to boil in saucepan. Add 1 cup peanut butter, stir until smooth. In large bowl, mix the Rice Krispies and mixture. Pat into buttered 9 x 13 baking dish. Melt the chocolate and butterscotch chips over low heat until smooth. Spread over Rice Krispies for frosting.

Rich 'N' Buttery Bars

Marie Whalen

1/2 cup cold butter or margarine 1 package (18-1/4 oz.) yellow cake mix 1 egg beaten

Fillina:

1 package (8 oz.) cream cheese, softened 2 cups powdered sugar 2 eggs

1 tsp. vanilla extract Additional powdered sugar

In a bowl, cut butter into cake mix until crumbly. Add egg and mix well. Press into a greased 9 x 13 x 2 in. baking pan.

In mixing bowl, beat cream cheese and sugar. Add eggs and vanilla; beat until smooth. Spread evenly over the crust. Bake at 350 degrees for 30 minutes. Reduce heat to 325 degrees; bake 10 minutes longer. Dust with confectioners' sugar while warm. Cool to room temperature before cutting.

Yields: 4 dozen

Salted Nut Rolls

Jennifer Horstman

2 – 16 oz. jars of Planter's salted peanuts 1 stick of butter 1 bag of Reese's peanut butter chips 1 can sweetened condensed milk 2 ½ cups mini marshmallows

In a 9 x 13 pan, pour 1 jar of peanuts to cover the bottom. Melt butter, peanut butter chips and sweetened condensed milk until all smooth. Add mini marshmallows after mixture is smooth. Mix to coat marshmallows (they will not be melted). Spread on top of peanuts. (C

Once marshmallow mixture is layered, evenly add the other jar of peanuts on top. Press to create the "bars." Put in the fridge for about 2 hours to set. Cut and enjoy.	108			,.,.	
Once marshmallow mixture is layered, evenly add the other jar of peanuts on top. Press to	create the "bars." Put in the	fridge for about 2 h	hours to set. Cut a	nd eniov.	
	Once marshmallow mixture i	s layered, evenly a	add the other jar of	f peanuts on top.	Press to

Turtle Bars

Marlys Robinson

"Easy and fast dessert."

1/4 lb. butter
1/4 cup margarine
1 cup brown sugar
graham crackers
walnuts chopped
Hershey bar or chocolate chips

Melt butter and margarine. Add brown sugar and boil for 2 minutes. Stir constantly. Add 1 cup chopped walnuts. Boil 3 more minutes. Line the bottom of a 9 x 13 pan with graham crackers. Pour syrup over crackers. Put 1 large Hershey Bar (broken) on top until it melts. Spread when melted. Add more nuts for garnish if desired. Let cool, do not refrigerate. Cut into squares.

5 Minute Chocolate Mug Cake

Kathy Rowland

- 4 T. flour
- 4 T. sugar
- 2 T. cocoa
- 1 beaten egg
- 3 T. milk
- 3 T. oil
- 3 T. chocolate chips (optional)
- 1 splash of vanilla
- 1 large microwave safe coffee mug sprayed with non-stick spray

Mix dry ingredients. Mix egg, milk, oil and vanilla. Mix together, add chocolate chips and pour in mug. Microwave for 3 minutes at 1000 watts. The cake will rise over the top. Allow to cool a little and tip out onto a plate. You can also mix it all up in the mug. Try both ways.

After Dinner Drink Cake

Jennifer Horstman

1 white cake mix

2 eggs

1 cup water

½ cup Crème de Mint

1 jar Hershey chocolate fudge

1 container of Cool Whip

Preheat oven to 350 degrees. Mix cake mix, eggs, water and 1/4 cup Crème de Mint. Put mixture in a 9 x 13 pan and bake for 25 minutes. Once cooled, spread jar of Hershey Chocolate Fudge on cake. Add 1/4 cup of Creme de Mint to the container of Cool Whip, mixing it well and then spread on cake. Chill, cut and enjoy!

Apple Banana Cake

Jalayne Keller

2 medium bananas diced 3 medium apples diced

2 cups sugar

½ cup oil

1 cup nuts

2 eggs

2 tsp. vanilla

Sift together:

2 cups flour

2 tsp. soda

2 tsp. salt

2 tsp. cinnamon

Mix together fruit, sugar, oil, nuts, eggs, and vanilla. Add dry ingredients. Mix together well. Bake in 9×13 pan at 350 degrees for 1 hour.

Apple Bundt Cake

Kathy Bergman

Beat together:

1 ½ cups oil

2 cups sugar

3 eggs

Add and mix:

3 cups flour

1 tsp. baking soda

1 tsp. salt

2 tsp. vanilla

½ tsp. cinnamon

3 cups finely chopped apples

1 cup nuts

Put all ingredients in a well-greased bundt pan. Bake at 350 degrees for 1 hour and 15 minutes.

Glaze:

1 stick butter

4 T. cream

1 cup brown sugar

Melt together and drizzle over baked cake.

Better Than Sex Cake

Rita Sellers

1 package German chocolate cake mix 1 can sweetened condensed milk (not evaporated) 1 jar Mrs. Richardson's butterscotch or caramel topping Frozen whipped topping, thawed 3 Heath candy bars

Make the cake according to the directions on package. While it is still warm, poke holes in the top of the cake with a wooden spoon. Let cool a bit. Pour sweetened condensed milk into the holes. Pour the butterscotch or caramel topping on top. Let stand a few minutes. Spread top with thawed whipped topping. Crush candy bars and sprinkle over top of cake.

Butterfinger Dessert

Diane Morgan

2 cups graham cracker crumbs (1 pkg.) 1 cup (½ pkg.) reg. crackers (saltines) crushed 3 regular Butterfinger bars (freeze then chop up) ½ cup margarine (melted)

Put all together in a plastic bag and crush up. Put $\frac{2}{3}$ of above mixture in 9 x 13 pan. Pat down and chill.

2- 3 oz. packages vanilla instant pudding 2 cups milk 1 quart softened vanilla ice cream 8 oz. Cool Whip

Beat pudding and milk together until smooth. Mix on low for 2 minutes. Add 1 quart softened vanilla ice cream. (Half of ½ gallon) Put on top of crumb mixture. Spread Cool Whip over top. Add remaining crumb mixture to top. Put in freezer. (You can use chocolate pudding if desired.)

Cherry Chocolate Cake

Rosie Barber

1 box chocolate cake mix (dry) ¼ tsp. soda 2 eggs 1 can cherry pie mix ¹/₃ cup boiling water

Preheat oven to 350 degrees. Grease and flour a 9 x 13 inch pan. Combine ingredients. Beat with mixer for 2 minutes. Pour into 9 x 13 pan. Bake for 35-40 minutes. Frost when cool.

Chocolate Cola Cake

Cake:

1 Devil's Food Cake Mix

1 4 oz. instant chocolate pudding

4 eggs

½ cup vegetable oil

1 1/4 cups cola

Gradually add 1 $\frac{1}{4}$ cups cola, and beat on medium 2 minutes. Preheat oven to 350°. Pour into a 9 x 13 greased pan. Bake 30-35 minutes. Cool 10 minutes

Frosting:

½ cup butter

3 T. unsweetened cocoa

3 1/2 cups confectioners' sugar

1 tsp. vanilla

1 cup chopped pecans

Stir constantly on medium heat – D0 NOT B0IL. Stir in 16 oz. (3 $\frac{1}{2}$ cups) confectioners' sugar and 1 tsp. vanilla.

Frost cake. Put 1 cup chopped pecans on top.

Greatest Chocolate Cake I Ever Tasted

Diane Lapacek-Rowland

2 cups All Purpose Flour

1 tsp. salt

1 tsp. baking powder

2 tsp. baking soda

34 cup unsweetened cocoa powder

2 cups sugar

1 cup vegetable oil

1 cup hot coffee

1 cup milk

2 eggs

1 tsp. vanilla

Sift dry ingredients and add to mixing bowl. Add oil, coffee, milk and mix for 2 minutes. Add eggs and vanilla and beat 2 more minutes.

Pour into greased pan and bake at 325 degrees for 30-40 minutes or until toothpick comes out clean from center.

Frostina:

1/3 cup milk

½ cup Crisco

½ cup butter/margarine

1 egg

1 cup sugar

Beat with electric beater on high speed until light and fluffy. Spread over cooled cake.

Chocolate Zucchini Cake

Carrie Baribeau

½ cup soft butter 4 T. cocoa

½ cup vegetable oil½ tsp. baking powder1 ¾ cups sugar1 tsp. baking soda2 eggs½ tsp. cloves1 tsp. vanilla½ tsp. cinnamon

½ cup sour milk 2½ cups finely diced zucchini 2½ cups flour ¼ cup chocolate chips or more

Cream butter, oil and sugar. Add eggs, vanilla and sour milk. Beat well with mixer. Mix together all dry ingredients and add to creamed mixture. Beat well. Stir in diced zucchini. Spoon batter into greased and floured 9 x 13 pan. Sprinkle top with chocolate chips. Bake in 325 degree oven for 40-50 minutes or until toothpick inserted comes out clean.

Moist Chocolate Cake

Dianne Bartle

1 ½ cups sugar2 tsp. baking soda2 eggs1 cup boiling water

½ cup shortening 1 tsp. vanilla ½ cup cocoa 2 cups flour

1 cup milk

Mix sugar, shortening, and eggs. Then add baking soda, cocoa, and vanilla. Mix. Add milk and flour. Mix well after each. Last add boiling water, mix well. Put in a greased and floured 9 x 13 pan. Bake 30 minutes at 350 degrees.

Chocolate Frosting

Kathy Broker

1 cup sugar 5 T. butter 1 – 6 oz. package chocolate chips 1/3 cup milk

In small saucepan, combine sugar, butter, and milk, Boil, stirring constantly for 1 minute.

Remove from heat, stir in chocolate chips until smooth. Frost cake or bars.

Cinnamon Roll Cake

Natasha Rodriguez

3 cups flour1½ cups milk½ tsp. salt2 eggs1 cup sugar2 tsp. vanilla

4 tsp. baking powder

Mix together. Then add ½ cup softened butter. Mix well. Spread in greased 9 x 13 glass pan.

In another bowl, combine:

1 cup butter, softened not melted

2 T. flour

1 T. cinnamon

1 cup brown sugar

Sprinkle over cake batter and swirl. Bake 45 minutes at 350 degrees or until toothpick comes out clean. Cool 15 minutes and glaze with powdered sugar icing.

Cranberry Cake with Butter Sauce

Jennifer Beaudette

1 T. butter 2 cups flour 1 cup sugar 1 tsp. salt

½ cup evaporated milk 2 tsp. baking soda

½ cup water 2 cups whole cranberries

Butter Sauce:

1/4 lb. butter, melted

1 cup sugar

½ cup evaporated milk

1 tsp. vanilla

Cream butter and sugar, add evaporated milk and water. Sift flour, salt, and baking soda. Beat on medium speed. Add cranberries. Spray 9x13 pan. Bake at 325 degrees for 40 minutes or so. Test with a toothpick.

Butter Sauce: Melt ¼ lb butter. Add sugar and evaporated milk. Cook to a boil and remove from burner. When mix stops boiling, add vanilla.

Moist'n Creamy Coconut Cake

Clarice Simmons

- 1 package white cake mix (no pudding)
- 1 Cream of Coconut (found in liquor department)
- 1 container Cool Whip
- 1 cup coconut

Bake cake as usual. Poke holes in cake and pour cream of coconut over the top. Cool.

Frost with cool whip and 1/2 cup coconut added. Toast 1/2 cup coconut in oven and sprinkle over top. Refrigerate.

Easy Black Forest Cake

Janet Phillip

4 eggs beaten

1 can cherry pie filling

1 chocolate cake mix

1 tsp. almond extract

Mix and bake at 350 degrees for 40-45 minutes.

Easy Bundt Cake

Janet Philip

1 chocolate cake mix

4 eggs beaten

1 cup water

1 cup oil

1 small package chocolate instant pudding

Combine all ingredients, mix for 2 minutes. Bake in Bundt pan at 350 degrees for 45 minutes.

Filled Cupcakes

Delores Christner

2 eggs
1 cup sugar
½ cup oil
1 cup plus 2 T. flour
1 tsp. baking powder
½ tsp. salt
Cherry pie filling

Beat eggs and sugar. Add oil and beat until thick. Add flour, baking powder and salt. Mix well. Fill paper lined cupcake tins $\frac{1}{2}$ full. Put 1 teaspoon cherry pie filling in center and bake 25-30 minutes at 350 degrees. Makes 17-18 cupcakes.

Hawaiian Cake

Dianne Bartle

1 package yellow cake mix

2 cups milk

1 package (8 oz.) cream cheese softened

1 package vanilla instant pudding

1 can crushed pineapple (drained)

1 cup whipping cream (whipped)

Chopped nuts

Prepare cake mix as directed. Bake in 9 x 13 pan. Cool. Add milk to cream cheese, blend well. Beat in pudding mix. Pour pudding mix over cake, spread pineapple over pudding then whipped cream over pineapple. Sprinkle with chopped nuts. Cover and refrigerate. Cut into squares. Serves 12 to 15.

Lemon Cake

Clarice Simmons

1 yellow cake mix

1 package lemon jello

1 cup hot water

1 package lemon instant pudding

1 cup milk

1 cup 7-up

1 container Cool Whip

Bake cake as usual. Poke holes in cake while warm and pour jello mixed with 1 cup hot water over cake. Then pour 1 cup 7-up over cake. Frosting for cake: mix 1 cup milk with lemon pudding. Add this to the cool whip and frost cake. Refrigerate.

Light Fruit Cake

Louise Anderson

"I have made this recipe for 50 years."

1 lb. butter 1 dozen eggs

3 cups sugar
1 lb. fruit peel
2 cups golden raisins
1 lb. fruit peel
3 slice red, green, and yellow pineapple
2 cups coconut
2 cups golden raisins
1/4 lb. green cherries
1 lb. walnuts

2 cups coconut 1 lb. walnu 1 T. lemon juice 1 tsp. salt

4 ½ cups flour 2 T. baking powder

Cream butter and sugar. Separate eggs. Beat in egg yolks, salt, and lemon juice to sugar mixture. Measure out 1 cup flour and mix over peel, cherries, raisins, nuts, and coconut. Add to first mixture. Add rest of flour. Beat egg whites until stiff. Fold in mixture. Place in 4 paper lined loaf pans. Bake at 300 degrees for 2 hours. Remove and wrap in towels to soften, maybe days.

Mandarin Orange Dessert Cake

Sharlot Nelson

"Yummy and an easy spring dessert!"

1 package yellow cake mix

1 (11 ½ oz.) can mandarin oranges and juice

½ cup oil

4 eggs

Beat 3-4 minutes in a bowl. Bake at 350 degrees for 25-30 minutes in a 9 x 13 greased and floured pan. Cool. Frost with the frosting.

Frosting:

1 (8 oz.) can crushed pineapple and juice

1 small box instant vanilla pudding mix

Mix, beat until thick. Fold in 8 oz. Cool Whip. Put on cake. Make a day ahead, refrigerate. Keeps a few days in refrigerator.

Mary's Crazy Cake

Ruth Mlejnek

3 cups flour
2 cups sugar
½ tsp. salt
¹/3 cup cocoa
1 ½ tsp. baking soda
2 T. vinegar
¾ cup oil
3 tsp. vanilla
2 cups water

In a large bowl, combine the first 5 ingredients. Make 3 wells on top, in one well pour the vinegar, in another pour the oil, and the other pour the vanilla. Pour 2 cups water over entire mixture. Stir gently until blended, but do not over beat. Transfer to a 9 x 13 baking pan. Bake at 350 degrees for 45 minutes. If using a glass pan, reduce temperature to 325 degrees.

Frostina:

1 cup sugar ¼ cup cocoa

¼ cup butter ¼ cup milk

In a small saucepan, combine the sugar, cocoa, butter, and milk. Heat and boil for 1 minute while stirring occasionally until spreading consistency. Spread on the cake.

Pockets of Lemon Cake

Genevieve Gillert

1 package Pillsbury Moist Supreme White Cake Mix 1 ¼ cups water 1/3 cup Crisco oil 4 egg whites

Fillina:

1 – 15.75-ounce can lemon pie filling or 1 (3.4-ounce) lemon instant pudding and pie filling (prepared)

Topping:

1 – 16-ounce can Pillsbury Creamy Supreme Lemon Creme or Vanilla Frosting

1 – 8-ounce container frozen whipped topping, thawed

Heat oven to 350 degrees. Grease and flour 9 x 13 inch pan or spray with nonstick cooking spray. Prepare cake mix as directed on package, using water, oil and egg whites.

Spread batter in greased and floured pan. Drop pie filling by heaping teaspoonfuls evenly onto batter. Bake at 350 degrees for 30 to 40 minutes or until edges pull away from pan and top is golden brown. Cool cake in pan for 45 minutes or until completely cooled. In medium bowl, combine frosting and whipped topping; blend well. Spread over cooled cake.

Popcorn Cake

Diane Lapacek-Rowland "Great for kids."

2 sticks margarine
½ cup oil
22 large marshmallows
20 caramels
½ lb. candy coated chocolate pieces (M & M's)
10 cups popped popcorn (all unpopped kernels removed)
½ lb. peanuts

Melt first four ingredients together in large saucepan over low heat. Spray tube pan (bundt pan) with vegetable spray. Place chocolate pieces in bottom of pan.

Combine popcorn, peanuts, melted marshmallow and caramels and pour into pan.

Cake is ready when ingredients are "set". (About 2 hours at room temperature) Remove carefully from pan onto a plate. Pieces can just be pulled off and enjoyed!

Poppy Seed Cake

Evelyn Snobl

½ cup poppy seeds
1 cup milk
1 tsp. vanilla
¾ cup lard or ¾ cup butter
1 ½ cups sugar
2 ¼ cups flour
2 tsp. baking powder
½ tsp. salt
4 large egg whites beaten

Soak poppy seeds in milk and vanilla for two hours or overnight. Cream lard or butter and sugar until fluffy. Blend in sifted dry ingredients and add alternately with milk mixture. Beat egg whites until stiff and fold into batter. Pour in a greased and floured 9 x 13 pan. Bake at 350 degrees for 30 minutes.

Caramel Frosting for Poppy Seed Cake
1 can evaporated milk
1 cup brown sugar
3 egg yolks
½ cup butter
1 tsp. vanilla, add when cool
Cook until thick, than put on cake.

Pull Apart Coffee Cake

Shirlee Lucken

2 loaves frozen bread dough

Sauce:

½ cup butter

1 cup brown sugar

1 package butterscotch pudding, not instant

2 T. milk

1 T. cinnamon

1/2 cup nuts (optional)

Cut bread dough lengthwise into quarters. Cut each quarter into pieces, 24 in each loaf. Grease a 9 x 13 pan. Place all the pieces of dough from the first loaf in the bottom of the pan. Mix together ingredients for caramel sauce. Melt and pour over first loaf, evenly spread nuts over dough pieces and then fill in spaces with dough from the second loaf. Cover pan with waxed paper and a towel and let rise until it is at the top of the pan (approximately 2 hours). Bake at 350 degrees for 20-25 minutes. After baking, turn pan upside down and cool slightly, then remove pan.

Pumpkin Dump Cake

Sharlot Nelson

1 – 29 oz. can of pumpkin

1 – 12 oz. can evaporated milk

3 eggs

1 cup sugar

1 tsp. salt

3 tsp. cinnamon

Mix above ingredients and put in 9 x 13 pan. Sprinkle 1 yellow cake mix on top then 1 cup pecans.

Pour ¾ cup butter melted over the top. Bake 50 minutes at 350 degrees.

Pumpkin Pie Cake

Bev Haverly

29 oz. can pumpkin 1/3 tsp. ground cloves

4 eggs ½ tsp. nutmeg

1 can evaporated milk 1 package yellow cake mix

1 ½ cups sugar ½ cup melted margarine and cut into cake

2 tsp. cinnamon 1 cup chopped nuts

Beat all except cake mix and put in ungreased 9 x 13 pan. Sprinkle dry cake mix over mixture. Pour melted margarine over cake mix and cut in and sprinkle chopped nuts. Bake at 350 degrees 1 hour, no longer. Top with whip cream.

Ouick Dessert

Sharlot Nelson

2 ½ lb. can of sliced peaches Butter brickle cake mix or similar 1 stick butter Walnuts

Put can of sliced peaches (including juices) in 9×13 pan. Sprinkle one butter brickle (or similar) cake mix over the top. Dot with one stick of butter, cut in small pieces. Sprinkle with walnuts. Bake at 40-45 minutes at 350 degrees. Delicious with a scoop of ice cream and quick to fix.

Red Devil's Food Cake

Evelyn Snobl

2 cups sugar 34 cup shortening

2 eggs

1 tsp. vanilla

1 cup sour milk

2 1/2 cups sifted flour

1 tsp. salt

2 tsp. soda

½ cup cocoa

1 cup boiling water

Sift flour and cocoa together. Cream sugar and shortening. Add eggs and vanilla. Alternately add rest of ingredients except water. Add water and bake at 350 degrees for 35-40 minutes. Gets high and very moist.

Rhubarb Cake

Carol S. Juve

"Delicious with a spoonful of whipped cream."

1 stick melted butter

1 ½ cups sugar

1 cup buttermilk

1 tsp. vanilla

2 cups sifted flour

1 tsp. salt

1 tsp. soda

3 cups diced rhubarb

34 cup brown sugar

1 tsp. cinnamon

Cream butter and sugar. Add buttermilk and vanilla. Stir in flour, salt, and soda. Add diced rhubarb. Mix well and put in greased 9 x 13 pan. Top with brown sugar mixed with cinnamon. Bake at 350 degrees for 50 to 60 minutes.

Rhubarb Coffee Cake

Eileen Robarge

½ cup butter ½ cup walnuts

1 ½ cups sugar 3 cups rhubarb-dried

1 egg ½ tsp. salt 1 cup buttermilk 2½ cups flour 1 tsp. soda 1 cup brown sugar

Cream butter and sugar. Add egg and buttermilk. Add dry ingredients and fold in rhubarb. Pour into greased 9 x 13 pan and sprinkle with brown sugar and nuts. Bake at 350 degrees for 45 minutes.

Topping:

½ cup butter

1 cup sugar

1/2 cup cream or half and half or evaporated milk

1 tsp. vanilla

Cook in sauce pan until sugar is dissolved. Pour over coffee cake while still warm.

Rhubarb Delight Cake

Diane Morgan

2 cups flour

1 T. sugar

34 cup butter

Mix together and pat into 9 x 13 pan. Bake at 350 degrees for 12 minutes.

3 cups rhubarb (or strawberries, blueberries, mixed fruit, etc.)

1 ¼ cups sugar (less for blueberries)

4 T. flour (5 for rhubarb)

1 cup evaporated milk or yogurt

1 egg

Mix together and pour over crust. Bake at 350 degrees for 30-40 minutes. Top with whipping cream.

Rhubarb Dessert

Sharlot Nelson

1 stick butter
4 cups rhubarb cut up
1 cup small marshmallows
½ cup white sugar
½ cup brown sugar

1 Jiffy cake mix (yellow)

Melt butter in 8 x 12 cake pan. Add rhubarb. Sprinkle marshmallows over. Then sprinkle white sugar and brown sugar over. Mix 1 Jiffy cake mix (yellow) according to directions. Pour over sugar layers. Bake at 350 degrees for 30-40 minutes. Check at 25 minutes. Serve warm with ice cream.

Rhubarb-Strawberry Crunch

Darleen Loretz

1 cup white sugar
3 T. flour
3 cups sliced fresh strawberries
3 cups diced rhubarb
1 ½ cups flour
1 cup packed brown sugar
1 cup butter

Preheat oven to 375 degrees. In a large bowl, mix white sugar, 3 tablespoons flour, strawberries and rhubarb. Place the mixture in a 9 x 13 baking dish. Mix 1 ½ cups flour, brown sugar, butter and oats until crumbly. You may want to use a pastry blender or mixer for this. Crumble on top of rhubarb and strawberry mixture. Bake 45 minutes or until lightly browned. Makes 18 servings.

Rhubarb-Strawberry Coffee Cake

Phyllis and Ruth Anderson

3 cups flour
1 cup sugar
1 tsp. baking soda
1 tsp. salt
1 tsp. baking powder

1 cup rolled oats

1 cup butter 1 cup buttermilk

2 slightly beaten eggs 1 tsp. vanilla

1 recipe rhubarb filling

¾ cup sugar

½ cup flour

1/4 cup butter

In mixing bowl, stir together 3 cups flour, 1 cup sugar, soda, salt, and baking powder. Cut in 1 cup butter to fine crumbs. Beat buttermilk, eggs, and vanilla; add to dry ingredients. Stir to moisten. Spread half the batter in greased 9 x 13 pan. Spread cooled filling over the batter in pan. Spoon remaining batter in small mounds atop filling. Combine remaining sugar and flour, cut in $\frac{1}{4}$ cup butter to fine crumbs. Sprinkle crumbs over batter. Bake at 350 degrees for 40-45 minutes. Serves 12-15.

Rhubarb Filling for Coffee Cake:

In saucepan, combine 3 cups fresh or one 13 oz. package frozen unsweetened rhubarb cut in 1" pieces, and one 16 oz. package sliced frozen sweetened strawberries, thawed. Cook fruit covered about 5 minutes. Add 2 T. lemon juice. Combine 1 cup sugar and 1/3 cup cornstarch. Add to rhubarb mixture. Cook and stir 4-5 minutes until thickened and bubbly; cool.

Rose's Cheese Cake

Joyce Ann Nelson

"This was one of my mom's favorites."

Crust:

12 squares graham crackers ¼ cup butter ¼ cup sugar

Roll crackers into fine crumbs. Add melted butter and sugar. Cover and press bottom and sides of glass pie plate.

Fillina:

1 lb. sieved cottage cheese, mash with a potato masher 1 cup whipping cream ½ cup sugar 2 eggs (well-beaten) 1 tsp. vanilla

Combine all ingredients. Mix well and pour over crust. Bake at 350 degrees for 45-60 minutes. Cool before serving.

Sponge Cake

Ed Snobl

¾ cup sifted flour
6 eggs, separated
1 cup sugar
½ grated lemon rind
1 T. lemon juice
½ tsp. baking powder
¼ tsp. salt
½ tsp. cream of tarter

Beat egg yolks until thick. Add sugar gradually. Add lemon juice and rind. Beat well. Beat egg whites with salt and cream of tartar. Sift flour 5 times with baking powder. Fold in part of egg whites. Add flour, folding in carefully. Then add remainder of egg whites. Then fold in yolk mixture. Bake 1 hour in tube pan at 325 degrees.

Fluffy Frosting

1 cup sugar 2 egg whites 4 T. cold water 6 marshmallows cut in small pieces ¼ tsp. cream of tarter Dash of salt ½ tsp. vanilla

Combine sugar, unbeaten egg whites, water, cream of tartar, marshmallows, and salt in top of double boiler. Place over boiling water. Beat until frosting forms a peak, about 7 minutes. Add vanilla last.

123

Buckeyes

Toni Weise

1 jar (18 oz.) creamy peanut butter 1 cup butter, room temperature 1 lb. powdered sugar 2 cups graham cracker crumbs 24 oz. semisweet chocolate chips 4 T. shortening

In a medium bowl, beat peanut butter and butter until soft. Beat in sugar. Stir in graham cracker crumbs.

Using a heaping tsp. of mixture, roll into balls. Place balls on tray and chill in the freezer for 15 minutes

Melt chocolate chips and shortening in bowl, stir until smooth. Line a cookie sheet with foil and spray lightly. Spear a ball with a toothpick and dip into chocolate mixture to cover 34 of the ball.

Place on foil, and chill until chocolate coating is firm.

Chocolate Filled Bon Bons

Kathy Broker

1 cup Crisco 2 ¼ cups flour ½ cup unsifted powdered sugar ½ tsp. salt

1 tsp. vanilla 1 bag milk chocolate stars

Preheat oven to 375 degrees. Cream Crisco and sugar, blend in vanilla. Add flour and salt, mix until blended. Wrap about 2 teaspoons dough evenly around each star. Bake 10-12 minutes on cookie sheet. Cookies will brown on bottom. Remove to wire rack to cool completely. Makes about 40 cookies.

Chocolate Mallow Bon Bon

Dawn Erickson

2 ¼ cups flour

½ cup brown sugar

½ cup cocoa

1 cup shortening

1 tsp. baking soda

2 eggs

1 tsp. salt

1 cup sugar

Mini marshmallows

Preheat oven to 400 degrees. Combine flour, cocoa, baking soda, salt, and set aside.

In a large bowl, cream sugars and shortening until fluffy. Add eggs and vanilla, stir.

Stir into flour mixture and blend dough well until it appears crumbly. Fold approximately 1 tablespoon dough around 2 mini marshmallows, roll in sugar, place on ungreased cookie sheet.

Bake 5 minutes or until cookie starts to crack slightly.

Cracker Candy

Colleen Johnson

1 cup butter 1 cup brown sugar Soda crackers 12 oz. milk chocolate chips

Preheat oven to 350 degrees. Line a 17 x 11 greased jelly roll pan with soda crackers.

Bring butter and brown sugar to a boil. Boil 3 minutes. Pour over crackers.

Place in preheated oven for 5 minutes. Remove from oven and sprinkle with chocolate chips.

Let chocolate chips melt, then spread like frosting. Chill in refrigerator 1-2 hours.

Break into pieces.

Fudge Balls

Jovce Ann Nelson

½ cup butter
1 ½ squares unsweetened chocolate
¾ cup sugar
1 egg (beat with fork)
½ tsp. vanilla
¼ tsp. salt
2 cups flour

Melt butter with chocolate in saucepan over low heat; cool. Add sugar, egg, vanilla, and salt. Mix thoroughly. Stir in flour. Shape into balls. Place on ungreased baking sheet. Bake at 375 degrees for 8 to 10 minutes or until delicately brown. While warm, roll in confectioners' sugar.

Homemade Caramels

Nancy Nelson

3 cups sugar 2 cups white corn syrup 3 sticks butter 1 can sweetened condensed milk

Combine sugar, syrup, butter, and sweetened condensed milk. Bring to a boil on medium heat stirring constantly; continue to boil until it reaches 242 degrees on the candy thermometer while stirring constantly. Remove from heat, add one teaspoon vanilla. Pour into a 9 x 13 buttered glass pan. Cool completely. Cut into pieces one row at a time. Wrap in waxed paper.

Kellogg Cereal Candy

Delores Christner

"My mom made these at Christmas."

2 cups brown sugar 1 cup syrup (white or dark) 1 cup cream or milk

Cook little harder than soft ball stage.

Add:

3 cups Corn Flakes 3 cups Rice Krispies 1 cup salted peanuts 1 cup coconut

Stir into mixture and pack well in 9 x 13 buttered pan. Cut into bars when cool.

Maple Walnut Fudge

Susan Barta

1 (14 oz.) can sweetened condensed milk 3 cups white baking chips ¼ cup butter ¼ tsp. salt 1 tsp. maple extract

1 ½ cups chopped walnuts - divided

Line an 8x8 pan with foil. Microwave first four ingredients. Stir until smooth. Add maple extract and $\frac{1}{4}$ cup nuts. Pour into pan, sprinkle $\frac{1}{4}$ cup nuts on top. Chill. Cut into small pieces.

Potato Coconut Creams

Norman Olson

34 cup mashed potatoes 4 cups powdered sugar 4 cups shredded coconut 1 ½ tsp. vanilla

Combine potatoes and powdered sugar. Add coconut and vanilla. Blend well. Make small balls and roll in coconut. Let dry 20 minutes.

Whiskey Balls

Eileen Robarge

3 cups vanilla wafer crumbs
½ cup pecans, chopped
½ cup powdered cocoa
2 cups powdered sugar
½ cup whiskey
2 T. light corn syrup
½ tsp. salt

Mix crumbs, nuts, 1 cup powdered sugar, cocoa, whiskey, corn syrup, and salt. Form into balls about walnut size. Roll each ball in remaining powdered sugar and place on cookie sheet. Chill in refrigerator for several hours. Yields: 3 dozen

126

Almond Bark Cookies

Dorothy Zehm

3 cups Peanut Butter Captain Crunch Cereal 3 cups Rice Krispies 2 cups dry roasted peanuts 2 lbs. white almond bark

2 cups miniature marshmallows

Melt bark in microwave or double boiler. Stir into remaining ingredients. Drop by teaspoon on waxed paper.

Almond Shortbread Cookies

Linda Crossett

"These cookies are my most requested recipe and so easy."

2 cups butter

1 1/4 cups powdered sugar

4 cups flour

1 tsp. pure almond extract

Cream together: butter, powdered sugar and flavoring. Mix in flour. Roll out to ¼ inch thick and cut into desired shapes. I like to use a thin, floured cloth to roll out the dough on. Put on parchment paper covered cookie sheets. Bake at 350 degrees for 10-14 minutes, depending on how thick the dough is. Cookies will just start to be a little brown around the edges. Cool.

Almond Frosting:

3 cups powdered sugar

2 T. light corn syrup

2 T. milk

1 tsp. pure almond extract

Beat all ingredients together. Add more milk if frosting is too thick, it should be slightly thin to spread on the cooled cookies. Color frosting if desired. You can swirl together a couple different colors of the frosting for a pretty look. Let frosting harden on cookies overnight before storing in air tight containers.

Amazing No Bake Cookies

Jennifer Horstman

1 cup sugar

1 cup corn syrup

1 jar (18 oz.) peanut butter (crunchy or smooth – I use creamy)

6 cups Corn Flakes

3 oz. good quality chocolate

Combine sugar and corn syrup in a medium saucepan. Place over medium-high heat and stir until the mixture comes to a full boil. Remove from heat and stir in the whole jar of peanut butter. Mix well. Add corn flakes to a large bowl. Pour peanut butter mix over the corn flakes and mix well, make sure to coat all of the corn flakes. With a small or medium cookie scoop, form into 1-2 inch balls. Place them on wax paper. Put the chocolate in a small bowl and melt in the microwave. Drizzle the melted chocolate over the cookies. Ready when they are cooled.

Best Sugar Cookies

Shirley Jones

1 tsp. salt

2 tsp. baking powder

1 tsp. baking soda

1 cup butter

3 cups flour

1 cup sugar

2 eggs

1 tsp. vanilla

3 T. canned milk

Mix salt, baking powder, baking soda, and flour. Cut in butter and work like pie dough.

In a separate bowl beat together sugar, eggs, vanilla, and canned milk.

Mix both mixtures together. Chill dough. Roll and cut. Bake at 350 degrees for 8 to 10 minutes or until edges turn light brown. Frost with powdered sugar frosting.

Brown Rim Cookies

Diane Morgan

1 cup shortening

²/₃ cups sugar

2 eggs, beaten 1 tsp. vanilla

2 ½ cups sifted flour

1 tsp. salt

Cream shortening and sugar. Add vanilla and eggs. Sift flour and salt together and add to creamed mixture. Place teaspoons of dough on cookie sheet. Flatten with glass. Bake at 375° until edges are brown.

Brown Sugar Peanut Butter Cookies

Liz Avery

1 cup butter softened

1 cup brown sugar

1 cup peanut butter

½ tsp. salt

1 tsp. vanilla

2 eggs

3 cups flour

1 tsp. baking soda

Cream together butter, sugar, and peanut butter. Add eggs and vanilla. Beat until fluffy. Stir in rest of ingredients. Mix until dough forms shape of a ball. Chill in refrigerator for one hour. Roll into little balls. Place on ungreased cookie sheet. Flatten with fork dipped in sugar. Bake at 375 degrees for 10-11 minutes. Cool. Yields: 4 ½ dozen cookies.

Chocolate Chip Cookies

Nancy Nelson

1 1/3 cups sugar

2 cups butter

1 T. salt (this is correct)

2 eggs

4 cups flour

1 ½ tsp. soda

3 T. orange juice

Nuts and chocolate chips

Spoon out on cookie sheet, press down with a glass dipped in white sugar, bake at 350 until light brown.

Chocolate Chip Cookies

Daniel Brazeau

1 cup margarine or butter

¼ cup sugar

34 cup brown sugar

2 eggs

Mix together. Add:

1-4 oz. package vanilla instant pudding

1 tsp. vanilla

2 1/4 cups flour

1 tsp. baking soda

1/4 tsp. salt

1 package chocolate chips (2 cups)

1 cup nuts (optional)

Bake at 350 degrees for 8-9 minutes depending on your oven. Cool and enjoy.

Chocolate Chip Oatmeal Cookies

Jovce Ann Nelson

1 cup shortening

1 cup brown sugar

1 cup white sugar

2 eggs

2 tsp. water

1 tsp. vanilla

1 ½ cups flour

1 tsp. baking soda

1 tsp. salt

3 cups oatmeal

Chocolate chips

Combine first 6 ingredients. Sift together and add dry ingredients. Once combined, add oatmeal and chips. Drop by teaspoons on cookie sheets. Bake at 350 degrees for 12 minutes.

Chocolate Waffle Cookies

Joyce Ann Nelson

1 ½ cups sugar 1 cup butter 4 eggs 2 tsp. vanilla 2 cups flour Dash salt ½ cup cocoa

Blend sugar and butter. Add eggs one at a time. Add vanilla and blend well with a spoon. Sift together and add flour, salt, and cocoa. Mix well with spoon. Dough will be very stiff. Bake in hot waffle iron. Drop by teaspoon, bake 1 minute.

Frosting:

1 square unsweetened Bakers chocolate

1/4 cup butter

1 cup sugar

1/4 cup milk

Melt chocolate and butter together. Add sugar and milk. Cook on medium heat, stirring until it comes to a rolling boil. Add 1 tsp vanilla. Beat with spoon until frosting cools and thickens. Frost cookies. Enjoy.

Easter Basket Cookies

Phyllis Gillett

1/3 cup peanut butter ½ tsp. soda

1/3 cup butter½ cup powdered milk½ cup honey½ cup wheat germ1 egg1 cup oatmeal1 tsp. vanilla½ cup chopped nuts½'s cup whole wheat flour½ cup coconut¼ tsp. salt½ cup carob pieces

Cream butter, peanut butter, and honey. Add egg, vanilla, and flour, salt, and soda. Stir in powdered milk, wheat germ and rest of the ingredients. Make into I" balls; place on cookie sheet and flatten slightly. Bake at 350 degrees for 12 minutes.

Easy Chocolate Cookies

Carol Dartt

1 chocolate cake mix ½ cup oil 2 eggs beaten ¼-½ cup chopped nuts

Mix and roll into balls the size of a walnut. Roll in sugar and place on ungreased cookie sheet.

Bake at 350 degrees for 8-10 minutes.

130

Easy Cookies

R. Morley

1 cake mix any flavor 2 eggs 1/3 cup oil

Mix well. Roll into small balls and flatten. Bake at 350 degrees for 10 minutes or until done. You can mix in nuts, raisins, chocolate chips or anything you might put in a cookie.

Mary's Golden Raisin Cookies

Kathy Bergman

Cream Together:

1 cup shortening

2 eggs

1 ½ cups brown sugar

Sift together and add:

2 ½ cups flour

1 tsp. soda

½ tsp. salt

Add:

1 cup coconut

1 cup golden raisins

1 cup nuts

Drop on cookie sheet and bake at 350 degrees about 10-12 minutes until light brown.

Marshmallow Peanut Cookies

Joan Gosciniak-Person

12 oz. white chocolate chips 1 cup peanuts

2 T. peanut butter 1 cup mini marshmallows

1 1/4 cups Rice Krispies

Melt white chocolate and peanut butter. Cool slightly. Stir in Rice Krispies and peanuts. Fold in marshmallows. Drop on wax paper. Refrigerate for ½ hour.

Oatmeal Cookies

Kathy Broker

1 cup brown sugar 1 tsp. baking soda

1 cup white sugar 1 tsp. salt 1 cup shortening 2 eggs

2 cups quick oatmeal 1 cup white chocolate chips

2 cups flour

Cream shortening and sugar. Add eggs and dry ingredients. Mix well. Roll into balls. Bake at 375 degrees for 10-12 minutes on an ungreased cookie sheet.

Oatmeal-Cranberry-White Chocolate Chip Cookies

Dorothy Zehm

2/3 cup butter or margarine softened 1 tsp. soda 2/3 cup brown sugar ½ tsp. salt

2 large eggs 1-6 oz. package craisins

1 ½ cups old-fashioned oatmeal 3/3 cup white chocolate chunks or chips

1 ½ cups flour

Preheat oven to 375 degrees. Beat butter or margarine and sugar until light and fluffy. Add eggs. Mix well. Combine oats, flour, soda, and salt. Add to butter mixture in several additions, mixing well after each addition. Stir in cranberries and chocolate chunks. Drop by teaspoon onto ungreased cookie sheets. Bake for 10-12 minutes or until golden brown.

Olivia's Ginger Cookies

Pat Brewer

2 sticks of butter
1 cup powdered sugar
Beat together butter and sugar until light and fluffy, add:
2 cups flour
½ cup corn starch
½ tsp. ground ginger
Pinch of salt

 $\frac{1}{2}$ to $\frac{3}{4}$ cup chopped up fine crystallized Ginger (can find at Country Lane Market and Pantry)

Mix all ingredients with your hands; the warmth of your hands works it into smooth dough. Make into 2 rolls and wrap in wax paper and refrigerate for 1 hour until chilled. Slice into $\frac{1}{2}$ inch slices and bake at 325 degrees for 12 minutes until baked but light in color.

Dust in powdered sugar while still warm.

Peanut Blossoms

Joan Gosciniak

1 ¾ cups flour ½ cup peanut butter

½ cup sugar 2 T. milk
½ cup firmly packed brown sugar 1 tsp. baking soda 1 egg
½ tsp. salt Sugar

½ cup shortening 48 milk chocolate candy kisses

Heat oven to 375 degrees. Combine flour, sugar, brown sugar, baking soda, salt, shortening, peanut butter, milk, vanilla, and egg. Blend at low speed until stiff dough forms. Shape into 1 inch balls, roll in sugar. Place 2 inches apart on ungreased baking sheets. Bake for 10 to 12 minutes or until golden brown. Immediately top each cookie with a candy kiss, pressing down firmly so cookie cracks around edge. Remove from cookie sheet to cool.

Peanut Butter Chocolate Chip Cookies

Dixie Helders

1 cup Butter Flavored Crisco

1 cup sugar

²∕₃ cup packed brown sugar

1 cup chunky peanut butter

2 eggs

2 tsp. vanilla

2 cups flour

1 cup quick oatmeal

2 tsp. baking soda

½ tsp. salt

1 ½ cups chocolate chips

Combine Crisco, sugars, peanut butter, eggs, and vanilla. Mix well. Add remaining ingredients. Stir until well blended. Drop by rounded tablespoon onto ungreased cookie sheet. Bake at 350 degrees for 10-12 minutes or until golden brown. Cool 1 minute before removing from pan. These freeze well if they last long enough to get some into the freezer.

Peanut Cookies

Shirley Nelson

Cream:

1 cup brown sugar

1 cup sugar

1 cup shortening

2 eggs

Add:

1 tsp. vanilla

1 tsp. soda

1 tsp. baking powder

1 tsp. salt

2 cups flour

Then add:

1 34 cups oatmeal

1 cup peanuts

Bake at 350 degrees for 10-15 minutes.

Pie Crust Cookies

Nancy Nelson

1 cup butter 3 cups flour ½ tsp. salt ½ tsp. soda

1 tsp. baking powder

Mix above ingredients together like pie crust.

Combine the following 3 ingredients and add to flour mixture:

3 eggs, beaten

1 cup sugar

1 tsp. vanilla

Chill dough at least 1 hour or longer. Roll out on lightly floured cloth. Cut out and bake at 350 degrees.

Frost with the following:

1-2 pound bag of powdered sugar

1 stick of soft butter (not melted)

About $\frac{2}{3}$ to 1 pint of whipping cream

1 T. vanilla

Pumpkin Cookies

Dorothy Zehm

1 ½ cups brown sugar

½ cup shortening

2 eggs

1 ¾ cups pumpkin

2 ¾ cups flour

1 T. baking powder

1 tsp. cinnamon

½ tsp. nutmeg ½ tsp. salt

½ tsp. salt ¼ tsp. ginger

1 cup raisins

1 cup chopped nuts

Mix liquids together well. Add dry ingredients and add to pumpkin mixture. Stir well. Add raisins and nuts. Drop by tablespoon on ungreased sheet. Bake 12-15 minutes at 400 degrees until lightly browned. Cool, then frost with maple butter glaze.

Maple Butter Glaze:

Heat $\frac{1}{2}$ cup butter until golden brown. Blend in 2 cups powdered sugar and 2 teaspoons maple flavoring. Stir in 2-4 tablespoons hot water until icing spreads easily and smoothly.

Scotch Shortbread

Val Sutherland

1 cup softened butter 1 cup powdered sugar 2 cups flour 1/4 tsp. baking powder 1/4 tsp. salt 1/2 tsp. vanilla

Topping:

2 T. granulated sugar 1/8 tsp. cinnamon

Cream softened butter, sift together sugar, flour, baking powder and salt. Gradually add to the butter. Add vanilla before blending in all the flour. Press by hand onto a 10" x 15" cookie sheet with edges. Sprinkle with cinnamon and sugar mixture. Bake at 350 degrees for 12-15 minutes or until golden. Cut while warm.

Sugar Cookies

Clarice Simmons

1 cup powdered sugar

1 cup white sugar

1 cup butter

1 cup oil

4 cups + 4 tsp. flour

2 eggs beaten

1 tsp. vanilla

1 tsp. salt, soda and cream of tartar

Mix all ingredients and chill overnight. Shape into balls and roll in sugar. Press with glass bottom. Bake at 375 degrees for 8-10 minutes.

Tried-and-True Sugar Cookies

Ernelle Rhinehart

1 cup margarine, softened 1 tsp. vanilla

1 cup powdered sugar 4 cups all-purpose flour

1 cup sugar ½ tsp. salt

1 cup (scant) vegetable oil 1 tsp. baking soda 2 eggs, well-beaten 1 tsp. cream of tartar

Cream margarine and sugars. Add oil, eggs, vanilla and mix. Mix dry ingredients, and stir into sugar mixture. Chill at least two hours.

Place 1-inch balls on ungreased cookie sheet. Flatten with glass dipped in sugar. Bake at 350 degrees for 12-15 minutes. Makes about 100 cookies.

Turtle Cookies

Rosie Barber

1 cup plus 2 T. butter 10 level T. cocoa 4 eggs, beaten 1 ½ cups sugar 2 cups flour

Put butter and cocoa in pan over medium heat and stir until well-blended. Add sugar to eggs and combine with cocoa mixture. Add flour and mix. Heat waffle iron, brushing lightly with oil. Drop cookie mixture by teaspoonfuls onto iron. Bake for 1 1 /2 minutes with lid down. Remove and place on paper toweling on rack. Frost when cool.

Frostina:

5 T. cocoa 1/3 cup milk 1/4 cup plus 1 T. butter 1 tsp. vanilla 2 1/2 cups powdered sugar

Combine cocoa, milk, and butter in saucepan and heat, stirring constantly, until well-blended. Remove from heat and add vanilla and powdered sugar, beat and frost cookies. Makes about 80 cookies.

Ultimate Mocha Truffle Chocolate Chip Cookies

Mary Coblentz

Melt together:

½ cup butter

½ cup chocolate chips

Add 1 T. instant coffee, cool for 5 minutes, then add:

34 cup sugar

¾ cup brown sugar

2 eggs

2 tsp. vanilla

Mix:

2 cups flour

1/3 cup cocoa

½ tsp. baking powder

1/4 tsp. salt

Then stir into chocolate/coffee mixture, add 1 cup chocolate chips. Grease cookie sheet and bake at 350 degrees for 10 minutes. Cool on cookie sheet one minute then move to wire rack to cool. Makes 30 cookies. Very yummy!

White Chocolate Chip and Dried Cranberry Cookies

Delores Kuhl

In large bowl, beat with mixer for 3 minutes or until light and fluffy:

1 stick butter, room temperature

1/2 cup white sugar

1/3 cup brown sugar

Add and combine:

1 large egg

½ tsp. almond extract

Combine and add, beating mixture on low speed:

1 ½ cups flour

1/4 tsp. salt

½ tsp. soda

1/4 tsp. cream of tartar

Add and combine:

1/2 cups white chocolate chips

34 cup dried cranberries

Make 1" balls and place on ungreased cookie sheet. Bake at 350 degrees for 9 minutes or until cookies are set around edges.

Butter Pecan Crust - 9" Pan

Irene Faber

½ cup butter or margarine
¼ cup brown sugar
¼ cup shredded coconut
1 cup sifted flour

1/4 cup pecans finely chopped

Cut butter into brown sugar and flour until mixture resembles coarse ground meal. Add pecans and coconut, stir until evenly distributed with back of a spoon. Press mixture evenly around bottom and sides of pie tin. Bake at 375 degrees 12-15 minutes or until lightly browned.

Caramel Brownie Pecan Pie

Nancy Nelson

1 unbaked 9 inch pie crust 1 egg, beaten ½ cup chopped pecans or walnuts 2 T. butter

20 caramels 1 cup semi-sweet chocolate chips

1 cup sweetened condensed milk

Melt chocolate chips and butter together. In separate bowl, melt caramels with 2/3 cup sweetened condensed milk. Spread nuts over pie crust. Pour caramel and milk mixture on top of the nuts. Next, combine the melted chocolate chips and butter with the egg and remaining sweetened condensed milk, pour that over the caramel layer. Bake for 35 minutes or until set at 350 degrees. Serve with whipped cream.

Chocolate Mousse Pie

Denise Seckora

1 cup butter, softened 1 ½ cups sugar

5 squares (1 oz. each) unsweetened chocolate, melted

4 eggs

16-20 oz. whipped topping

2 baked 9 inch pie crusts cooled

Cream butter and sugar until light and fluffy. Blend in melted chocolate. Add eggs and beat well (about 5 minutes). Fold in whipped topping and spoon into pie crusts. Chill until firm. Garnish with chocolate shavings.

Crazy Pie

Carol Dankers

2 cups milk 1 cup sugar

4 eggs ½ cup margarine or butter (melted)

½ cup flour ½ tsp. salt 1 cup coconut 1 tsp. vanilla

Put all ingredients in blender, and mix 10 seconds (or until mixed). Pour into 9" greased pie pan. Bake at 350° for 45 minutes. It will form its own crust as it bakes.

Creamy Cherry Pie

Sharlot Nelson

Crust:

1 cup flour 1 cup finely chopped walnuts ½ cup butter, softened ¼ cup packed brown sugar

Fillina:

1-8 oz. cream cheese, softened 1 cup powdered sugar, divided 1/4 tsp. almond extract

1 pint whipping cream

1 can cherry pie filling

Directions: In small bowl, combine flour, butter, walnuts, and brown sugar. Press into a greased 9" pie plate, pressing firmly on the bottom and up sides. Bake at 375 degrees for 15 minutes. Remove and chill for 30-40 minutes. Beat the whipping cream, adding 1/3 cup of powdered sugar. Set aside in fridge. Then beat the cream cheese, almond extract, and 2/3 cup powdered sugar. Spread this over the bottom of the crust. Gently fold the whipped cream into the pie filling, and spread this over the cream cheese layers. Chill at least 3 or 4 hours before serving.

Easy Lemon Pie

Dianne Bartle

- 1 lemon
- 4 eggs
- 1 can sweetened condensed milk
- 1 stick margarine melted

Cut lemon in chunks, remove seeds. Put all ingredients in blender or processor, blend until smooth. Pour into unbaked pie shell -8". Bake at 350 degrees for 30-40 minutes.

Fox and Hounds Restaurant's Peanut Butter Pie

Diane Knudsen

1 baked pie shell

Chocolate filling:

½ cup butter

½ cup sugar

1 egg

3/4 cup chocolate chips, melted

3/4 tsp. vanilla

½ cup peanuts, chopped

Peanut butter filling:

1/2 cup creamy peanut butter

8 oz. cream cheese softened

1 cup powdered sugar

1 egg

1 ½ cups Cool Whip

1/4 cup peanuts, chopped

Directions: In a small bowl, mix butter and sugar until fluffy. Add egg and beat 2-3 minutes. Blend in chocolate chips and vanilla. Spread one cup of chocolate filling over cooked crust. Reserve remaining chocolate filling. Sprinkle with one-half cup peanuts.

In large bowl, combine cream cheese and peanut butter until well blended. Add sugar and egg and beat until smooth. Fold in Cool Whip. Spread this mixture over chocolate filling and then spread remaining chocolate filling over the top of the pie. Leave edge open and sprinkle peanuts around edges. Refrigerate and serve cold.

Grapefruit Pie

Vi Pederson

1 cup sugar 1 (3 oz.) package Cherry Jello 1 3/4 cups water 3 grapefruit, sectioned and drained

2 T. cornstarch 1 baked pie crust 1/8 tsp. salt Whipped topping

Cook sugar, water, cornstarch and salt until thickened. Add gelatin - stir until dissolved.

Add grapefruit sections and put in baked pie crust. Chill and serve.

Heavenly Pie

Nancy Nelson

1 ½ cups sugar3 T. lemon juice¼ tsp. cream of tartar1 T. grated lemon rind4 eggs separated1 pint whipping cream

Mix 1 cup sugar and cream of tartar together. Beat egg whites until stiff but not dry. Add sugar and cream of tartar. Beat like meringue about 4-5 minutes. Grease 8x8 pan and line with meringue, do not spread too close to the edge. Bake in slow oven 1 hour at 275 degrees. Cool. Beat egg yolks, stir in remaining sugar, lemon juice, and rinds. Cook in pan until thick, cool. Whip ½ pint of cream, add to lemon mix. Spread on top of cooled meringue. Chill 6-8 hours. Serve with whipped cream.

Lemon Pie

Diane Schlapper

1 medium sized lemon 1 ½ cups sugar

4 eggs 1/3 stick melted margarine

Wash lemon, slice and cube. Use rind but remove seeds. Put all ingredients in blender and process well, using high speed. Pour into slightly baked 9-inch pie shell. Place on cookie sheet and bake 40 minutes at 325 degrees. No meringue is needed as it forms its own light crust on top.

Mary's Chocolate Pie

Mary Coblentz

34 cup granulated sugar 1 T. butter

1/3 cup flour ½ cup semi-sweet chocolate chips

1/4 tsp. salt 1 tsp. vanilla

2 cups milk 1 baked and cooled 9 inch pie shell

2 eggs

In saucepan, mix sugar, flour and salt. Add 1 cup milk; mix until smooth. Bring to a boil over medium heat, stirring briskly. Continue to stir and boil until smoothly thickened, about 2 minutes. Remove from heat. With fork, beat eggs with remaining 1 cup milk; gradually stir into hot mixture, then put back over heat. Bring to a boil, stirring and boil until mixture thickens a bit more, about 1 minute. Remove from heat. Stir in butter, chocolate chips and vanilla. Stir until chips are completely melted. Pour into baked shell, chill. Top with sweetened whip cream. Garnish with shaved chocolate. Makes 6-8 servings.

Crust:

1 ¼ cups flour ½ cup shortening ½ tsp. salt ½ tsp. vanilla ¼ cup cocoa 2-3 T. cold water ¼ cup sugar

Mix flour, salt, cocoa, and sugar. Cut in shortening till crumbly. Add vanilla and water. Roll into firm ball. Do not over work. Put in two 9-inch pie pans. Bake at 400 degrees for 12 minutes.

No-Bake Strawberry Pie

Delores Kuhl

One graham crust or regular pie crust that has been baked

Combine in saucepan or microwave safe bowl:

1 cup sugar

1 cup water

2 T. cornstarch

Bring to boil, remove from heat and add:

1 package (3 oz.) strawberry jello, stir until well dissolved

Cool mixture and add: 1 pint or more washed, hulled, and sliced strawberries. Refrigerate mixture for about 45 minutes or until it begins to congeal. Put into crust and cool completely. Top with whipped cream or ice cream.

Norwegian Apple Nut Pie

Shirley Jones

34 cup sugar 1/2 cup flour

1 egg, beaten

1 tsp. baking powder

½ tsp. vanilla

1/4 tsp. salt

½ cup chopped walnuts

1 cup diced apples

Mix sugar, flour, and beaten egg. Add baking powder, salt, and vanilla. Mix well. Stir in nuts and apples.

Pour into well-buttered pie pan. Bake at 350 degrees for 30 minutes. Serve warm or cold with whipped cream or ice-cream.

Oatmeal Pie Crust

Ernelle Rhinehart

1 ½ cups flour 1 tsp. salt

1 cup rolled oats

²/₃ cup shortening

½ cup cold water

Easy to handle, does not get soggy.

Old Fashioned Strawberry Pie

Irene Faber

1 cup sugar
3 T. cornstarch
½ tsp. salt
7 oz. - 7-up
3 cups strawberries, sliced
1 baked crust – 9"
Red food coloring

Combine sugar, cornstarch and salt in a sauce pan. Stir in 7-Up, cook on medium heat, stirring constantly until thick. Add food coloring a few drops at a time to tint glaze the same shade as berries. Cool slightly. Arrange berries in cooled crust. Pour glaze evenly over berries. Chill until set.

Pie Crust

Clarice Simmons

1 ½ cups flour 3 cup shortening (Crisco butter flavored) 4 cup ice water, add 2 T. of flour

Mix flour and shortening until crumbly. Add the ice water with flour.

Roll out crust. Bake at 425 degrees for 14 minutes.

Pumpkin Ice Cream Pie

Ruth Nordin

"This is one of our family's favorite recipes. Perfect for a hot summer day or as a transition into the beautiful days of fall."

Crust:

3 cups graham crackers or gingersnaps crushed

6 T. sugar

 $\frac{2}{3}$ cups melted butter

Filling:

2 cups canned pumpkin (1 can)

1 cup brown sugar

1 tsp. salt

1 tsp. cinnamon

1 tsp. ainaer

½ tsp. nutmeg

3-4 quarts vanilla ice cream, softened

Mix graham crackers, sugar and melted butter. Press into 9 x 13 pan. Bake at 350 degrees for 10 minutes. Cool completely. Mix pumpkin, brown sugar, salt, cinnamon, ginger and nutmeg together well in large bowl. Fold in softened ice cream. Put in crust and freeze at least six hours or overnight. Take out a few minutes before serving.

Rhubarb Rumble Diabetic

Dorothy Zehm

3 cups chopped rhubarb

1 package (3 oz.) sugar-free strawberry jello

1 ½ cups cold skim milk

1 package instant sugar-free vanilla pudding mix

1 reduced fat graham cracker crust (8")

Place rhubarb in a microwave safe bowl. Cover and cook on high for 6-8 minutes or until tender, stirring every 2 minutes. Stir in jello until dissolved. Cool completely. In a mixing bowl; combine milk and pudding mix. Beat on low speed 2 minutes. Fold into rhubarb mixture. Spoon into crust. Refrigerate until firm.

Swiss Rhubarb Pie

Evelyn Snobl

1 egg beaten 1 ½ cups diced rhubarb

34 cup sugar 1 tsp. vanilla 12 cup flour Pinch salt

 $\frac{1}{2}$ tsp. baking powder $\frac{1}{2}$ cup chopped walnuts

Mix all ingredients together and pour into a greased 8" pie pan. Bake at 350 degrees for 35-40 minutes.

Triple Layer Easy Chocolate Pie

Janet Stevenson

2 packages (3.9 oz. each) Chocolate Instant Pudding

2 cups cold milk

1 OREO Pie Crust (6 oz.) (or graham cracker if you prefer less chocolate)

1 tub (8 oz.) Cool Whip Whipped Topping, thawed, divided

Beat pudding mixes and milk in large bowl with whisk 2 minute (pudding will be thick.) Spread 1-1/2 cups pudding onto bottom of crust. Stir half the Cool Whip into remaining pudding; spread over layer in crust. Top with remaining Cool Whip. Refrigerate 3 hours or until firm. Garnish with mini chocolate chips, shaved chocolate, raspberries (well drained) or whatever you like (Serves 6).

Zucchini Pie

Donnaline Minor

1 cup cooked Zucchini 1 cup sugar 1 egg 2 T. butter

1 tsp. vanilla 1 cup evaporated milk 2 ½ T. flour 1 unbaked pie shell

Put all ingredients in blender and blend well. Pour into pie shell; sprinkle with cinnamon and nutmeg. Bake at 450 degrees for 20 minutes. Lower temp to 350 degrees and bake another 10 minutes. Cool completely.

Zucchini Pie

Mary Peterson

Peel, remove seeds, cut into small pieces and boil until tender.

1 cup cooked zucchini 1 ½ T. melted butter

²/₃ cup sugar 2 T. flour

1 cup evaporated milk Sprinkle cinnamon 1 tsp. vanilla 1 unbaked pie shell

1 egg

Put all ingredients (except cinnamon) in a blender. Blend for 2 minutes. Pour into a pie shell. Sprinkle cinnamon over top. Bake for 5 minutes at 400 degrees then at 350 degrees for 40 minutes or until knife comes out clean. I use a deep dish crust.

Best Swedish Pudding

Carol Dartt

1/2 cup rice washed in hot water after cooking

2 eggs

1 pint half and half

1 tsp. salt

½ cup sugar

1 tsp. vanilla

Beat eggs. Add milk, salt, sugar, and vanilla. Combine with rice in greased casserole. Top with nutmeg (1-2 tsp.) Place in pan of hot water and bake at 325 degrees until firm.

Bob's Granola Recipe

Robert Schoenknecht

Mix the following ingredients together in a large bowl:

8 cups rolled oats

2 cups sliced almonds

2 cups chopped pecans

1 cup roasted unsalted sunflower seeds

½ cup wheat germ

½ cup sesame seeds (optional)

½ cup flax seeds

1 cup Splenda (or brown sugar – I use Splenda to keep the calories down)

1 tsp. salt (or less)

Heat on the stove:

½ cup canola oil

½ cup honey

When the mixture is warm add:

1 tsp. vanilla

Pour the mixture over the dry ingredients and mix thoroughly. Place mixture on a jellyroll pan and bake at 300 degrees for 40 minutes. Turn and mix every ten minutes. Remove from oven, cool, and store in a covered container. You can add dried fruit after cooled.

Granola

Kathy Rowland

4 ½ cups of Oatmeal, quick

1/3 cup ground flax seed or wheat germ

¼ cup honey or maple syrup

¼ cup apple or orange juice

1 T. oil

½ tsp. of vanilla

Bake at 325 degrees. Mix the dry ingredients together. Mix the wet ingredients together. Mix the dry and wet and spread on a cookie sheet. Bake for 8 minutes and stir well, bake another 8 minutes and stir well, bake another 4 minutes, stir and cool. Add dried fruit and nuts of choice once cooled and bag. Enjoy.

Homemade Granola

Dixie Helders

3 cups oatmeal $\frac{1}{4}$ cup + 2 T. real maple syrup

1 cup pecans ¼ cup vegetable oil

1 cup sliced almonds 3/4 tsp. salt 3/4 cup shredded coconut 1 cup Craisins

1/4 cup +2 T. dark brown sugar

Preheat oven to 250 degrees. Combine oats, nuts, coconut, and brown sugar. In separate bowl, combine syrup, oil, and salt. Gently mix liquids into oat mixture. Spread on 2 greased cookie sheets. Bake for 1 hour 15 minutes, stirring every 15 minutes. Remove from oven and put into large bowl. Cool 10-20 minutes. Add craisins. Mix evenly. Enjoy.

Dawn's Caramel Corn

Mary Mikula

2 sticks butter
2 cups brown sugar
½ cup light corn syrup
1 tsp. salt
12 - 14 cups freshly popped corn.

Place popcorn in a very large bowl, make sure to remove old maids. Bring butter, brown sugar, and corn syrup to boil in large pan. Stirring constantly, boil 5 minutes. BE VERY CAREFUL.

Remove from heat and add 1 tsp. soda and 1 tsp. butter flavoring. (May add nuts, chocolates, or dried fruit at this point, if desired). Carefully and immediately pour hot mixture over the corn. Stir gently and pour onto 2 – 3 parchment lined trays. Separate popped corn with a spoon, into small pieces as mixture cools. In 30-40 minutes, your corn should be dry and crisp. If mixture seems sticky, place the popped corn pans in 250 degree oven and stir gently every 10-15 minutes for 30 minutes. Store in lightly tied brown paper bag to keep crisp and dry.

Chocolate Corny Crunch

Jennifer Horstman

3 quarts of microwave popped popcorn 3 cups of Fritos (broken) 3 cups Corn Chex 3/4 lb. of Chocolate Almond Bark 1 package of butterscotch chips

In a large bowl combine popcorn, Fritos and Corn Chex. Melt bark and butterscotch chips until smooth. Pour over all ingredients and stir until well coated. Spread on wax paper. Once cooled, break into pieces and store in air tight container.

Chocolate Éclairs

From Dan's Kitchen

1 cup water
½ cup butter or margarine
1 cup flour
4 eggs
1-8 oz. package cream cheese, softened
1-6 oz. package instant French vanilla pudding mix
1 ½ cups milk
1 carton Cool Whip
Chocolate Fudge Topping

Combine water and butter in saucepan over medium heat. Bring to a boil. Boil for 1 minute. Remove from stove. With wire whisk, stir in flour, stirring until mixture forms a ball. Add eggs one at a time, stirring vigorously after each addition. Spread mixture into a greased 9 x 13 pan. Bake in 400 degree oven for 26 minutes (375 degrees for a glass pan). Cool.

In mixing bowl, thoroughly combine cream cheese, pudding mix, and milk. Stir until slightly thickened. Let sit 15 minutes. Spread over baked éclair. Spread with Cool Whip. Drizzle with chocolate fudge topping. Refrigerate overnight. Cut in squares to serve.

Easy Cheese Torte

Janet Philip

48 large marshmallows ¾ cup milk 2 - 8 oz. packages cream cheese 1 - 8 oz. Cool Whip 1 prepared graham cracker pie crust

Melt marshmallows with milk in saucepan and cool. Beat cream cheese until light. Add marshmallow mixture. Add Cool Whip. Pour into pie crust and refrigerate.

Fruit Pizza

Melissa Klump

1 ¹/₃ cups sugar 1 cup butter

1 egg

2 cups flour

1 tsp. salt

1 tsp. soda

½ tsp. cream of tartar

2 tsp. vanilla

1-8 oz. package cream cheese

Cream together 1 cup sugar, butter and egg. Sift flour, salt, soda and cream of tartar together. Add dry ingredients and 1 tsp vanilla. Butter cookie sheet, pat dough on and up the edges. Bake 8-10 minutes at 350 degrees until dough is light in color. Cool. Mix cream cheese, 1/3 cup sugar and 1 tsp. vanilla. Spread on cooled crust. Add favorite fruit on top.

Glaze (optional)

2 T. cornstarch

2 T. sugar

½ cup pineapple juice

½ cup orange juice

Mix together and drizzle over the top of the fruit.

Microwave Apple Blueberry Crisp

Char and Glenn Hedlund

5 cups thinly sliced, peeled apples

34 cup blueberries

1 - 4-serving size package regular butterscotch pudding mix

1/4 cup butter

2/3 cup rolled oats

½ cup flour

½ cup brown sugar

½ cup chopped pecans

1/4 tsp. cinnamon

1/4 tsp. nutmeg

Place apples and blueberries in microwave safe 8" or 9" round baking dish.

Sprinkle with 2 T of the dry pudding mix. Set aside.

In medium microwave safe bowl, melt butter. Add remaining pudding mix and other ingredients, stirring until mixture is crumbly. Spoon over fruit mixture. Microwave on 100 percent power for 11 to 13 minutes or until apples are tender.

Nut Cups

Diane Lapacek-Rowland

3 oz. package cream cheese 1 cup flour

1 stick of butter 2 small tins (Like cupcake tins but smaller)

Mix cream cheese and butter together. Add flour and mix. Form 24 balls and put in refrigerator for an hour. Press the balls inside small tins or roll dough out and cut with a circular object (cookie cutter, glass, coffee mug) and press the circle into the small tins.

Filling:

% cup brown sugar1 tsp. vanilla1 T. butter1 egg

Mix together. Place some chopped nuts on bottom of cups. Add 1 tsp of filling in each and add more nuts on top. Bake at 350 degrees for 15-20 minutes or until brown. When cooled, sprinkle with powdered sugar.

These are like miniature pecan pies.

Oreo Ice Cream Dessert

Marsha Bruner

1 large package Oreo cookies crushed 1½ jars caramel topping 1/3 cup melted butter 1 large tub extra cream dairy whip

½ gallon vanilla ice cream

Crush Oreo cookies, reserve some cookie for topping. Add melted butter; mix together and spread 2/3 of the mixture into the bottom of a 9×13 inch cake pan. Slice ice cream into layers and place over cookie crumbs. Spread caramel topping over ice cream. Spread with dairy whip. Sprinkle with reserved Oreo crumbs. Freeze.

Variation: Substitute different Oreo cookies and different ice cream or ice cream topping.

Oreo Ice Cream Dessert

Dixie Helders

1 – 18-19 oz. package filled Oreo cookies, crushed, divided

1/4 cup melted butter

½ gallon vanilla ice cream, softened

1 – 16 oz. jar hot fudge ice cream topping, warmed

1 – 8 oz. container of Cool Whip

In bowl, combine crushed cookie crumbs and melted butter. Press 3-3/4 c. crumbs into 9×13 cake pan. Spread with softened ice cream. Cover and freeze until set. Drizzle fudge topping over ice cream, cover and freeze until set. Spread with Cool Whip. Sprinkle with remaining cookie crumbs. Cover and freeze until firm.

Remove from freezer 10 minutes before serving. Enjoy!!!

Oreo Cream Cheese and Pudding Dessert

Pat Sweet

Crust:

1 – 15.35 oz. package Double Stuff Oreo Cookies ½ cup butter, melted and slightly cooled

Cream Cheese Layer: 8 oz. cream cheese 1 cup powdered sugar 1 – 8 oz. tub Cool Whip

Pudding Laver:

1 – 5.1 oz. box instant chocolate pudding 3 ½ cups milk

Toppina:

1 - 8 oz. tub Cool Whip

- 1. Make the crust: Place the Oreo cookies in a large Ziploc bag and crush with a rolling pin. The pieces should be in small crumbs, but a little chunky, not completely fine. Set aside ½ cup of the crumbs for the topping, then transfer the remaining crumbs to a 9 x 13 inch pan and use a fork to mash them up a bit. Pour the melted butter over top and use the fork to combine, making sure that all of the crumbs are moistened. Press into an even layer on the bottom of the pan. Refrigerate while the cream cheese layer is prepared.
- 2. Make the cream cheese layer: In a mixing bowl, beat the cream cheese on medium speed until light and fluffy, about 3 minutes. Reduce the speed to medium-low and gradually add the powdered sugar until it is all incorporated. Increase the speed to medium and beat for 30 seconds. Using a rubber spatula, gently fold in the Cool Whip. Spread in an even layer over the crust. Refrigerate while the pudding layer is prepared.
- **3.** Make the pudding layer: In a large bowl, whisk together the pudding mix and milk for 2 minutes. Let sit for 5 minutes to allow it to set. Use an offset spatula to spread the pudding in an even layer over the cream cheese mixture.
- **4.** Spread the remaining 8 oz. tub of Cool Whip on top and sprinkle with the reserved Oreo crumbs. Cover and refrigerate for 2 hours before serving.

Peanut Butter Chocolate Malt Dessert

Denise Seckora

Crust:

3 cups chocolate sandwich cookies, crushed

¼ cup sugar

1/2 cup melted butter

Filling:

1 – 8 oz. package cream cheese, softened 2 ¼ cups cold milk (divided ½ cup and 1 ¾ cup) 2 packages (4 serving size each) Vanilla Flavored Instant Pudding ¾ cup chocolate malt powder

½ cup creamy peanut butter

Topping:

12 oz. whipped topping

Mix crushed cookies, sugar, and butter. Press into a 9 x 13 pan, press firmly and refrigerate.

Beat cream cheese on low speed until creamy. Gradually add $\frac{1}{2}$ cup milk, beat until well blended.

Add remaining milk, dry pudding and malted milk powder. Beat on low for approximately 2 minutes or until well blended. Fold in peanut butter. Gently stir in $\frac{1}{2}$ of whipped topping. Pour over crust.

Chill 2 hours or until set. Spread remaining whipped topping over top. Sprinkle with 3-4 crushed cookies, and malt powder. Chill. Makes 24 servings.

Pineapple Torte

Maxine Smith

1 lb. marshmallows
1 cup milk
15 oz. (can) crushed pineapple, drained
1 pint whipped whipping cream
Graham crackers
Maraschino cherries on top for color

Heat milk and blend in marshmallows. Cool. Fold the pineapple and whipped whipping cream into the cooled milk mixture. Pour mixture into graham cracker lined spring form pan. Sprinkle a few crumbs from the crackers on the top with the cherries. Refrigerate overnight.

Popcorn Balls

Evelyn Snobl

Pop corn and put in oven on low to keep corn warm.

1 cup dark Karo Syrup

4 T. butter

1 ½ cups powdered sugar

Bring Karo Syrup and powdered sugar to full boil and count to 10. Take off right away and add butter. Continue mixing. Pour over warm popcorn and mix. Grease hands and make popcorn balls the size you want.

Strawberry Pizza

Denise Seckora

1 ½ cups flour

1 cup butter

1/3 cup powdered sugar

Using a 12-14" pizza pan, spray with no stick cooking spray. Mix above ingredients and press onto pan. Bake at 350 degrees for 15 minutes. Cool

1-8 oz. package cream cheese

34 cup sugar

Mix together and spread over cooled crust. Place 1 quart of sliced strawberries over cream cheese layer. Cover with 8-12 oz. whipped topping. Chill. Store in refrigerator.

White Chocolate Party Mix

Jennifer Horstman

5 cups Cheerios 5 cups Corn Chex 2 cups salted peanuts 10 oz. mini pretzels 1 lb. M&M's

2 packages vanilla baking chips

3 T. vegetable oil

In a large bowl combine Cheerios, Corn Chex, peanuts, pretzels and M&M's. Melt oil and vanilla chips in microwave until smooth. Pour over dry ingredients until well coated. Spread on wax paper until cooled. Break into pieces and store in air tight container. Makes a lot! Great treats for school or work.

Notes:	

Index

3-Month Salad		Busy Day Chicken	69
5 Minute Chocolate Mug Cake	109	Butterfinger Dessert	
After Dinner Drink Cake	109	Buttermilk Banana Bread	42
Almond Bark Cookies		Butter Pecan Chews	
Almond Shortbread Cookies	127	Butter Pecan Crust – 9" Pan	137
Amazing No Bake Cookies	127	Cabbage Bean Soup	28
Apple Banana Cake	110	Calico Bean Hot Dish	74
Apple Bundt Cake		Calico Beans	
Apple Caramel Dip		Calico Beans	
Apple Cobbler		Calvin Brunch Eggs	
Apple Cranberry Chicken Wild Rice Salad		Caramel Brownie Pecan Pie	
Apple Dip		Caramel Pecan Bars	
Apple Pie Spread		Caraway Cabbage and Cranberries	54
Applesauce Bars		Carrot Bars	
Applesauce Lime Salad		Carrot Nut Bread	
Apricot Rhubarb Jam		Caventine	
Bacon Wrapped Shrimp with Basil		Cedric Adam's Favorite Casserole	
Baked Beans		Celery Seed Dressing	
Baked Chicken			
Baked Chicken Reuben		Celery Stuffing	
		Cheese Ball	
Baked French Toast Casserole		Cheesecake Bars	
Baked Salmon Loaf		Cheese Pie	
Bam's Marsala Chicken		Cheese Spread	
Banana Bread		Cheesy Chicken and Spaghetti	
Banana Bread		Cheesy Hashbrowns	
Banana Crumb Muffins		Cheesy Potatoes	
Banana Nut Bread		Cheesy Potatoes	
Banana Nut Bread		Cheesy Ranch Dip	
Barbecue Beef on a Bun		Cherry Chocolate Cake	
Beef Burgundy Casserole		Cherry Salad	
Best Ever Pumpkin Seeds		Chicken Alfredo Pizza	
Best Sugar Cookies		Chicken and Corn Hash Brown Bake	56
Best Swedish Pudding		Chicken Casserole	
Better Than Sex Cake		Chicken Salad with Grapes	16
Biscuits and Sausage Gravy	72	Chicken Spaghetti	76
Biscuits Supreme	73	Chinese Pepper Steak	
Blueberry French Toast	70	Chocolate Chip Cookies	129
Blueberry French Toast	71	Chocolate Chip Cookies	129
Blueberry Salad	15	Chocolate Chip Oatmeal Cookies	129
Blueberry Scone	41	Chocolate Chip Spice Bars	101
Bob's Granola Recipe	144	Chocolate Cola Cake	112
Bourbon Weiners	4	Chocolate Corny Crunch	146
Bran Muffins	41	Chocolate Éclairs	146
Breakfast Pizza (12")	73	Chocolate Filled Bon Bons	124
Breakfast Smoothie for Two	11	Chocolate Frosting	
Broccoli and Cauliflower Salad	16	Chocolate Mallow Bon Bon	124
Broccoli Casserole	53	Chocolate Mousse Pie	
Broccoli Hotdish		Chocolate Waffle Cookies	
Brownies		Chocolate Zucchini Cake	
Brownies		Chow Mein Dinner	
Brown Rim Cookies		Chow Mein Hot Dish	
Brown Sugar Peanut Butter Cookies		Chuck a La Garden	
Brunswick Stew		Cinnamon Apple Bread	
Buckeyes		Cinnamon Roll Cake	
Buffalo Chicken Dip		Cole Slaw	
Burger Bundles		Corn and Broccoli Casserole	
Durger Duriules	14	COITI ATIU DIOCCOII CASSETUIE	37

Corn Casserole		Frozen Mint Salad	
Cowboy Bean Dip		Fruit Pizza	147
Cowboy Beef and Bean Skillet	77	Fruit Salad	19
Cracker Bars	101	Fruit Salad	20
Cracker Candy	125	Fudge Balls	125
Cranberries and Cream Muffins	43	German Chocolate Cream Cheese Bars	103
Cranberry Cake with Butter Sauce	114	German Sweet and Sour Red Cabbage	
Cranberry Chicken		Grandma's Best Brownies	
Cranberry Mold		Grandma's Ham Loaf	
Cranberry Nut Bars		Granny's Cinnamon Muffins	
Cranberry Salad		Granola	1/15
Cranberry Salad		Grapefruit Pie	
Crazy Crust Dinner		Grape Salad	
Crazy Pie		Greatest Chocolate Cake I Ever Tasted	
Cream Cheese Craisins Appetizer			
• • • • • • • • • • • • • • • • • • • •		Ground Beef Oriental	82
Creamy Cherry Pie		Hamburger Barley Vegetable Soup	29
Creamy Chicken Biscuits		Hawaiian Cake	
Creamy Cranberry Salad		Heath Bars	
Crescent Dessert		Heavenly Pie	
Crispy Breaded Tilapia		Homemade Caramels	
Crockpot Baked Beans		Homemade Egg Noodles	
Crockpot Calico Beans		Homemade Granola	145
Crock Pot Cheeseburger Soup	28	Honey Glazed Chicken	82
Crock Pot Honey Sesame Chicken	79	Hot Dish	82
Crock Pot Shredded Beef	80	Hot Mexican Dip	8
Crouton Hotdish	58	Impossible Quiche	83
Dad's Dish	80	Italian Pizza Potato Hotdish	
Dannon Muffins	44	Italian Soup	
Date and Nut Bars		Italian Veggie Salad	
Date Nut Bread		Janet's Meatballs	
Dawn's Caramel Corn		Jellied Orange Mold	
Deep Dish Pizza		Jell-O Cranberry Salad	
Delicious Meatballs		Jiffy Fruit Salad	
Deviled Egg Pasta Salad		Karis Summer Salad	
Donna's Freezer Corn		Kellogg Cereal Candy	
Double Chocolate Crumble Bars		Kentucky Corn Scallop	
Dump Bars		Kids' Sloppy Joes	
Dutch Baby (Oven Pancakes)		Kluski Homemade Noodles	
Easter Basket Cookies		Lasagna	
Easy Baked Beans		Layered Southwest Pasta Salad	
,		Lefse	
Easy Black Forest Cake			
Easy Blueberry Muffins		Lemon Bars	
Easy Bundt Cake		Lemon Cake	
Easy Cheese Torte		Lemon Pie	
Easy Chocolate Cookies		Lemon Poppy Seed Muffins	45
Easy Cookies		Lemon Poppyseed Zucchini Bread	
Easy Crock Pot Chinese-Style Ribs		Light Fruit Cake	
Easy Dumplings		Lime Chiffon Dessert	
Easy Lemon Pie		Mac and Cheese	
Fancy Pants Hamburgers		Macaroni Coleslaw	
Festive Cranberry Salad		Mandarin Orange Dessert Cake	
Filled Cupcakes		Maple Walnut Fudge	
Fix It and Forget It Pot Roast		Marshmallow Peanut Cookies	
Fluffy Frosting		Mary's Chocolate Pie	140
Fox and Hounds Restaurant's Peanut Butte	er Pie 139	Mary's Crazy Cake	117
French Onion Soup	28	Mary's Dessert Bars	105
Fresh Fruit Salad	18	Mary's Golden Raisin Cookies	
Frozen Cole Slaw	19	Mary's Meatloaf	
		Meat Balls	7

Meat Ball Stew		Pumpkin Bars	
Mexican Bean and Rice	62	Pumpkin Cookies	
Mexican Dinner	78	Pumpkin Dip	
Microwave Apple Blueberry Crisp	147	Pumpkin Dump Cake	119
Mock Chow Mein		Pumpkin Ice Cream Pie	142
Moist Chocolate Cake	113	Pumpkin Pie Cake	119
Moist'n Creamy Coconut Cake	114	Punch	11
Mom's Meat Loaf	84	Quick Dessert	120
Mom's Rhubarb Jam	36	Quick Pepper Steak Stir Fry	89
Mom's Rice Hot Dish	86	Raspberry Jam	
Monday Night Meatloaf		Rhubarb Bars	
Morning Glory Muffins		Rhubarb Cake	
No-Bake Strawberry Pie		Rhubarb Cheesecake Squares	
Norwegian Apple Nut Pie		Rhubarb Coffee Cake	
Nut Cups		Rhubarb Delight Cake	
Nut Goodie Bars		Rhubarb Dessert	
Oatmeal Cookies		Rhubarb Jam	
Oatmeal-Cranberry-White Choc. Chip Cookies		Rhubarb Jelly	
Oatmeal Pie Crust		Rhubarb Rumble Diabetic	
Old Fashioned Strawberry Pie		Rhubarb-Strawberry Coffee Cake	
Olivia's Ginger Cookies		Rhubarb-Strawberry Crunch	122
One Dish Chicken Bake		Rhubarb Torte	
Oreo Cream Cheese and Pudding Dessert		Rice Hotdish	
Oreo Ice Cream Dessert		Rice Krispie Bars	
Oreo Ice Cream Dessert Oriental Water Chestnuts		Rich 'N' Buttery Bars	
		Romaine Lettuce Salad	
Packer Pecans		Rose's Cheese Cake	
Pannekoeken		Salted Nut Rolls	
Peanut Blossoms		Santa Fe Soup	
Peanut Butter Bars		Sauerkraut Hot Dish	
Peanut Butter Chocolate Chip Cookies		Sauerkraut Meatball Appetizers	
Peanut Butter Chocolate Malt Dessert		Scalloped Corn	
Peanut Cookies		Scalloped Corn	
Penne Chicken Salad		Scalloped Corn	
Peppers and Potato Soup		Scalloped Pineapple	
Pie Crust		Scampi Sauce	
Pie Crust Cookies		Scotch Shortbread	
Pineapple Jam		Skillet Lasagna	
Pineapple Torte		Sky – High Biscuits	
Pink Cloud Salad		Sloppy Tots	
Pistachio Bread		Slow Cooker California Chicken	
Pizza Casserole		Slow Cooker Chicken and Noodles	
Pizza Casserole		Slow Cooker Chicken Tortilla Soup	
Plantation Almond Tea		Slow Cooker Stuffed Peppers	
Pockets of Lemon Cake		Sour Cream Banana Bread	
Polish Chop Suey		Spicy Cheeseburger Soup	
Politician Venison		Spinach Balls	8
Popcorn Balls	151	Spiral Macaroni Salad	
Popcorn Cake		Sponge Cake	
Popcorn Salad		Spring Rice Salad	
Poppy Seed Bread		Squash or Sweet Potato Casserole	
Poppy Seed Cake		Strawberry Pizza	
Porcupine Meat Balls		Stromboli	
Pork Chops and Stuffing		Stuffed Jalapeno Peppers	9
Pork Stir Fry	88	Stuffed Mushrooms	10
Potato Coconut Creams	126	Stuffed Veggie Peppers	
Potato Ham Bake		Stuffing Balls	64
Potato Salad Dressing		Sugar Cookies	
Pull Apart Coffee Cake	119	Summer Delight Salad	24

Summer Garden Vegetable Casserole	Turtle Cookies
Summer Salad25	Ultimate Mocha Truffle Chocolate Chip Cookies 136
Super Simple Sticky Buns47	Vegetable Cantonese
Sweet Potato Muffins48	Venison Herb Roast94
Sweet Vegetarian Chili	Venison Meatballs 8
Swiss Rhubarb Pie143	Wheat Germ Zucchini Bread48
Taco Dip Platter 10	Whipped Carrot Salad26
Taco Soup	Whiskey Balls 126
Taco Soup	White Chocolate Chip/Dried Cranberry Cookies 137
The Green Salad25	White Chocolate Party Mix151
Three Bean Casserole	Wild Rice Casserole
Tomato Dill Soup	Yummy Chicken Salad26
Tomato Onion Salad25	Yummy Fruit Salad26
Tomato Soup	Zesty Egg Bake94
Tomato Vegetable Juice	Zippie Potato Soup
Tortilla Roll-Ups10	Zippy Beef Casserole
Tostado Casserole	Zucchini – Banana Bread49
Train Wreck Hotdish92	Zucchini Bread50
Tried-and-True Sugar Cookies	Zucchini Bread50
Triple Layer Easy Chocolate Pie143	Zucchini Bread Pancakes59
Tuna Casserole	Zucchini Pancakes59
Tuna Italian	Zucchini Pie143
Tuna Mushroom Casserole	Zucchini Pie144
Turtle Bars 109	

